RFQ NO. 21-TA003841CD DESIGN-BUILD SERVICES FOR COLONY COVE PIPELINE REPLACEMENTS AND PHASE 1 REPLACEMENTS (PROJECT NO. 6005685) DECEMBER 8, 2021

Manatee County BCC
Procurement Division
1112 Manatee Avenue West Ste 803
Bradenton, FL 34205
purchasing@mymanatee.org



ADVERTISEMENT REQUEST FOR QUALIFICATIONS NO. 21-TA003841CD DESIGN-BUILD SERVICES FOR COLONY COVE PIPELINE REPLACEMENTS AND PHASE 1 REPLACEMENTS

Manatee County, a political subdivision of the State of Florida (hereinafter referred to as County) will receive qualification proposal responses (Proposals) from individuals, corporations, partnerships, and other legal entities authorized to do business in the State of Florida (Proposers), to provide design and construction services as specified in this Request for Qualifications.

DATE, TIME AND PLACE DUE:

The Due Date and Time for submission of Proposals in response to this RFQ is January 13 2022 by 3:00 P.M. ET. Proposals must be delivered to the following location: Manatee County Administration Building, 1112 Manatee Ave. W., Suite 803, Bradenton, FL 34205 and time stamped by a Procurement representative by the Due Date and Time. Proposals will be opened immediately following the Due Date and Time at the Manatee County Administration Building, Suite 803.

SOLICITATION INFORMATION CONFERENCE:

A non-mandatory Information Conference will be held at 10:00 AM on December 16, 2021 at the Manate County Public Works Complex, PW Conference Room 1, 1022 26th Avenue East, Bradenton, FL 34208.

DEADLINE FOR QUESTIONS AND CLARIFICATION REQUESTS:

The deadline to submit all questions, inquiries, or requests concerning interpretation, clarification or additional information pertaining to this Request for Qualifications to the Manatee County Procurement Division is January 5, 2022. Questions and inquiries should be submitted via email to the Designated Procurement Contact shown below.

Important: A prohibition of lobbying is in place. Review Section A.13 carefully to avoid violation and possible sanctions.

DESIGNATED PROCUREMENT CONTACT: Chris Daley, CPPO, CPPB, Procurement Project Manager

(941) 749-3048, Fax (941) 749-3034 Email: chris.daley@mymanatee.org

Manatee County Financial Management Department

Procurement Division

Jacob Erickson, Digital

Digitally signed by Jacob Erickson, MBA, CPPO, NIGP-

MBA, CPPO, NIGP-CPP

Date: 2021.12.08 15:39:29

-05'00'

AUTHORIZED FOR RELEASE:

Table of Contents

Section		Page
A	Instructions to Proposers	4
В	Evaluation of Proposals	16
C	Negotiation of the Agreement	18

Section D Forms (to be executed and return with the Proposal)

Form 1	Acknowledgement of Addenda
Form 2	Proposal Signature Form
Form 3	Public Contracting and Environmental Crimes Certification
Form 4	Conflict of Interest Disclosure Form
Form 5	Non-Collusion Affidavit
Form 6	Truth-in Negotiation Certificate
Form 7	Scrutinized Company Certification
Form 8	Insurance Statement
Form 9	Indemnity and Hold Harmless

Section E Attachments

Exhibit 1	Scope of Services
Exhibit 2	Proposal Response
Exhibit 3	Colony Cove Map
Exhibit 4	Colony Cove Wastewater System Evaluation Report
Exhibit 5	Colony Cove Capital Improvement Plan
Exhibit 6	Colony Cove Master Plan Study
Exhibit 7	Colony Cove Population and Water Demands
Exhibit 8	Colony Cove Condition assessment and Capacity Evaluation
Exhibit 9	Sample Agreement

SECTION A, INSTRUCTIONS TO PROPOSERS

In order to receive consideration, Proposers must meet the minimum qualification requirements, submit the required forms and information, and comply with the instructions as follows. Proposals will be accepted from a single business entity, joint venture, partnership or corporation. The County intends to award an agreement(s) for the provision of design and construction services as identified in this RFQ.

A.01 INFORMATION CONFERENCE

A non-mandatory Information Conference will be held at 19:00 AM on Dwecember 16, 2021 at the Manate County Public Works Complex, PW Conference Room 1, 1022 26th Avenue East, Bradenton, FL 34208. Attendance is not mandatory, but is strongly encouraged.

A.02 DUE DATE AND TIME

The Due Date and Time for submission of Proposals in response to this Request for Qualifications (RFQ) is January 13, 2022 by 3:00 P.M. ET. Proposals must be delivered to the following location: Manatee County Administration Building, 1112 Manatee Ave. W., Suite 803, Bradenton, FL 34205 prior to the Due Date and Time.

Proposal(s) received after the Due Date and Time will not be considered. It will be the sole responsibility of the Proposer to deliver its Proposal to the Manatee County Procurement Division for receipt on or before the Due Date and Time. If a Proposal is sent by U.S. Mail, courier or other delivery services, the Proposer will be responsible for its timely delivery to the Procurement Division. Proposals delayed in delivery will not be considered, will not be opened at the public opening, and arrangements will be made for their return at the Proposer's request and expense.

A.03 PUBLIC OPENING OF RESPONSES

Sealed Proposals will be publicly opened at Manatee County Administration Procurement Division, 1112 Manatee Avenue West, 8th Floor, Suite 803, Bradenton, Florida 34205, in the presence of County officials immediately upon expiration of the Due Date and Time. Proposers or their representatives may attend the Proposal opening.

Manatee County will make public at the opening the names of the business entities which submitted a Proposal and city and state in which they reside. No review or analysis of the Proposals will be conducted at the Proposal opening.

A.04 SUBMISSION OF RESPONSES

The contents of the Proposal sealed package must include:

- One (1) bound original clearly identifying Proposer and marked "ORIGINAL".
- Four (4) bound copy(s) clearly identifying Proposer and marked "COPY" with all required information and identical to the original.
- One (1) electronic format copy(s) clearly identifying Proposer.

Electronic format copies should be submitted on separate Universal Serial Bus (USB) portable flash memory drives or compact disc (CD) in MicroSoft Office® or Adobe Acrobat® portable document format (PDF) in one continuous file. Do not password protect or otherwise encrypt electronic Proposal copies. Electronic copies must contain an identical Proposal to the original.

Upon submission, all Proposals become the property of Manatee County which has the right to use any or all ideas presented in any Proposal submitted in response to this Request for Qualifications whether, or not, the Proposal is accepted.

Submit the Proposal package in a sealed container with the following information clearly marked on the outside of the package: RFQ No. 21-TA003841CD, Design-Build Services for Colony Cove Pipeline Replacements and Phase 1 Replacements, Proposer's name, and Proposer's address. Proposals must be received by the Manatee County Procurement Division prior to the Due Date and Time at the following address:

Manatee County Procurement Division 1112 Manatee Avenue West, Suite 803 Bradenton, FL 34205

A.05 ORGANIZATION OF RESPONSES

Proposals must be organized and arranged with tabs in the same order as listed in the subsections within Attachment B, Proposal Response, identifying the response to each specific item.

Proposals must clearly indicate the legal name, address and telephone number of the Proposer. Proposal Signature Form must be signed by an official or other individual authorized to make representations for the Proposer.

A.06 DISTRIBUTION OF SOLICITATION DOCUMENTS

All documents issued pursuant to this RFQ are distributed electronically and available for download at no charge at www.mymanatee.org > Business > Bids and Proposals. Documents may be viewed and downloaded for printing using Adobe Reader® or Microsoft software, as applicable.

At its sole discretion, the County may utilize a third-party provider to distribute Proposals. For more information regarding this service visit the Procurement webpage of the County website. Utilization of this third-party service is not a requirement for doing business with Manatee County.

Additionally, the RFQ and all related documents are available for public inspection at the Manatee County Procurement Division, 1112 Manatee Avenue West, Suite 803, Bradenton, FL 34205. Call (941) 749-3014 to schedule an appointment. Documents are available between the hours of 8:00 A.M. and 5:00 P.M., Monday through Friday, with the exception of County holidays.

As a courtesy, Manatee County notifies the Manatee County Chamber of Commerce and the Manasota Black Chamber of Commerce of all active solicitations, who then distributes the information to its members.

A.07 ADDENDA

Any interpretations, corrections or changes to this RFQ will be made by addendum. Addenda will be posted on the Procurement Division's web page of the County website at http://www.mymanatee.org/> Business > Bids and Proposals. For those solicitations

that are advertised on a third-party website, addenda will likewise be posted on the third-party website.

All addenda are a part of the RFQ and each Proposer will be bound by such addenda. It is the responsibility of each Proposer to obtain, read and comprehend all addenda issued. Failure of any Proposer to acknowledge an issued addendum in its Proposal will not relieve the Proposer from any obligation contained therein.

A.08 RESPONSE EXPENSES

All costs incurred by Proposer in responding to this RFQ and to participate in any interviews/presentations/demonstrations, including travel, will be the sole responsibility of the Proposer.

A.09 QUESTION AND CLARIFICATION PERIOD

Each Proposer shall examine all RFQ documents and will judge all matters relating to the adequacy and accuracy of such documents. Any questions or requests concerning interpretation, clarification or additional information pertaining to this RFQ shall be made in writing via email to the Manatee County Procurement Division to the Designated Procurement Contact or to purchasing@mymanatee.org. All questions received and responses given will be provided to potential Proposers via an addendum to this RFQ

Manatee County will not be responsible for oral interpretations given by other sources including County staff, representative, or others. The issuance of a written addendum by the Procurement Division is the only official method whereby interpretation, clarification or additional information will be given.

A.10 FALSE OR MISLEADING STATEMENTS

Proposals which contain false or misleading statements, or which provide references which do not support an attribute or condition claimed by the Proposer, may be rejected. If, in the opinion of the County, such information was intended to mislead the County in its evaluation of the Proposal, and the attribute, condition or capability is a requirement of this RFQ. Such Proposer will be disqualified from consideration for this RFQ and may be disqualified from submitting a response on future solicitation opportunities with the County.

A.11 WITHDRAWAL OR REVISION OF RESPONSES

Proposers may withdraw Proposals under the following circumstances:

- a. If Proposer discovers a mistake(s) prior to the Due Date and Time. Proposer may withdraw its Proposal by submitting a written notice to the Procurement Division. The notice must be received in the Procurement Division prior to the Due Date and Time for receiving Proposals. A copy of the request shall be retained, and the unopened Proposal returned to the Proposer; or
- b. After the Proposals are opened but before a contract is signed, Proposer alleges a material mistake of fact if:
 - 1. The mistake is clearly evident in the solicitation document; or
 - 2. Proposer submits evidence which clearly and convincingly demonstrates that a

mistake was made in the Proposal. Request to withdraw a Proposal must be in writing and approved by the Procurement Official.

A.12 JOINT VENTURES

Proposers intending to submit a Proposal as a joint venture with another entity are required to have filed proper documents with the Florida Department of Business and Professional Regulation and all other State or local licensing agencies as required by Florida Statute Section 489.119, prior to the Due Date and Time.

A.13 LOBBYING

After the issuance of any solicitation, no prospective Proposer, or their agents, representatives or persons acting at the request of such Proposer, shall contact, communicate with or discuss any matter relating in any way to the solicitation with any County officers, agents or employees, other than the Procurement Official or designee, unless otherwise directed by the Procurement Official or designee. This prohibition includes copying such persons on written communications (including email correspondence) but does not apply to presentations made to evaluation committees or at a County Commission meeting where the Commission is considering approval of a proposed contract/purchase order. This requirement ends upon final execution of the contract/purchase order or at the time the solicitation is cancelled. Violators of this prohibition will be subject to sanctions as provided in the Manatee County Code of Ordinances Section 2-26-31 and 2-26-32. Sanctions may include (a) written warning; (b) termination of contracts; and (c) debarment or suspension.

A.14 EXAMINATION OF RESPONSES

The examination and evaluation of the Proposals submitted in response to this solicitation generally requires a period of not less than ninety (90) calendar days from the Due Date and Time.

A.15 ERRORS OR OMISSIONS

Once a Proposal is opened, the County will not accept any request by Proposer to correct errors or omissions in the Proposal other than as identified in paragraph A.11.

A.16 DETERMINATION OF RESPONSIBLENESS AND RESPONSIVENESS

The County will conduct a due diligence review of all Proposals received to determine if the Proposer is responsible and responsive.

To be responsive a Proposer must submit a Proposal that conforms in all material respects to the requirements of this RFQ and contains all the information, fully completed attachments and forms, and other documentation required. Proposals that are deemed non-responsive will not be considered or evaluated.

To be responsible, a Proposer must meet the minimum qualification requirements and have the capability to perform the Scope of Services contained in this RFQ. Proposals submitted by Proposers that are deemed non-responsible will not be considered or evaluated.

A.17 RESERVED RIGHTS

The County reserves the right to accept or reject any and all Proposals, to waive irregularities and technicalities, to request additional information and documentation,

and to cancel this solicitation at any time prior to execution of the contract. In the event only one Proposal is received, the County reserves the right to negotiate with the Proposer. The County reserves the right to award the contract to a responsive and responsible Proposer which in its sole determination is the best value and in the best interests of the County.

The County reserves the right to conduct an investigation as it deems necessary to determine the ability of any Proposer to perform the work or service requested. Upon request by the County, Proposer shall provide all such information to the County. Additional information may include, but will not be limited to, current financial statements prepared in accordance with generally accepted accounting practices and certified by an independent CPA or official of Proposer; verification of availability of equipment and personnel; and past performance records.

A.18 APPLICABLE LAWS

Proposer must be authorized to transact business in the State of Florida. All applicable laws and regulations of the State of Florida and ordinances and regulations of Manatee County will apply to any resulting contract. This solicitation process will be conducted in accordance with Manatee County Code of Ordinances, Chapter 2-26.

A.19 TAXES

Manatee County is exempt from Federal Excise and State Sales Taxes. (F.E.T. Cert. No. 59-78-0089K; Florida Sales Tax Exempt Cert. No. 85-8012622206C-6). Therefore, the Proposer is prohibited from delineating a separate line item in its Proposal for any sales or service taxes.

The Successful Proposer will be responsible for the payment of taxes of any kind, including but not limited to sales, consumer, use, and other similar taxes payable on account of the work performed and/or materials furnished under the award in accordance with all applicable laws and regulations.

A.20 SCRUTINIZED COMPANIES

Pursuant to Florida Statute Section 287.135, as of July 1, 2012, a company that, at the time of submitting a response for a new contract or renewal of an existing contract, is on the Scrutinized Companies with Activities in Sudan List or the Scrutinized Companies with Activities in the Iran Petroleum Energy Sector List, created pursuant to Florida Statute Section 215.473, is ineligible for, and may not submit a response for or enter into or renew a contract with an agency or local governmental entity for goods or services of \$1 million or more.

A.21 COLLUSION

Proposer certifies that its Proposal is made without prior understanding, agreement, or connection with any other corporation, firm or person submitting a Proposal for the same materials, services, supplies, or equipment and is in all respects fair and without collusion or fraud.

Any such violation may result in contract cancellation, return of materials or discontinuation of services and the possible removal of Proposer from participation in future County solicitations for a specified period.

The County reserves the right to disqualify a Proposer during any phase of the solicitation process and terminate for cause any resulting contract upon evidence of collusion with intent to defraud on the part of the Proposer.

A.22 CODE OF ETHICS

With respect to this Request for Qualifications, if any Proposer violates, directly or indirectly, the ethics provisions of the Manatee County Procurement Code and/or Florida criminal or civil laws related to public procurement, including but not limited to Florida Statutes Chapter 112, Part II, Code of Ethics for Public Officers and Employees, such Proposer will be disqualified from eligibility to perform the work described in this RFQ, and may also be disqualified from submitting any future bids or proposals to supply goods or services to Manatee County.

A.23 PUBLIC ENTITY CRIMES

In accordance with Section 287.133, Florida Statutes, a person or affiliate who has been placed on the convicted vendor list following a conviction for a public entity crime may not submit a proposal on a contract to provide any goods or services to a public entity, may not submit a proposal on a contract with a public entity for the construction or repair of a public building or public work, may not submit proposals on leases or real property to a public entity, may not be awarded or perform work as a contractor, Successful Proposer, subcontractor, or consultant under a contract with any public entity, and may not transact business with any public entity in excess of the threshold amount provided in Section 287.017 for Category Two for a period of 36 months from the date of being placed on the convicted vendor list.

In addition, Manatee County Code of Laws Chapter 2-26 Article V prohibits the award of County contracts to any person or entity who/which has, within the past 5 years, been convicted of, or admitted to in court or sworn to under oath, a public entity crime or of any environmental law that, in the reasonable opinion of the Purchasing Official, establishes reasonable grounds to believe the person or business entity will not conduct business in a reasonable manner.

To ensure compliance with the foregoing, Manatee County Code of Laws requires all persons or entities desiring to contract with Manatee County to execute and file with the Purchasing Official an affidavit, executed under the pain and penalties of perjury, confirming that person, entity, and any person(s) affiliated with the entity, does not have such a record and is therefore eligible to seek and be awarded business with Manatee County. Proposer is to complete Form 3 and submit with your Proposal.

A.24 AMERICANS WITH DISABILITIES

Manatee County does not discriminate upon the basis of any individual's disability status. This non-discrimination policy involves every aspect of County's functions including one's access to participation, employment, or treatment in its programs or activities. Anyone requiring reasonable accommodation for an information conference or Proposal opening should contact the person named on the cover page of this document at least twenty-four (24) hours in advance of either activity.

A.25 EQUAL EMPLOYMENT OPPORTUNITY

In accordance with Title VI of the Civil Rights Act of 1964, Title 15, Part 8 of the Code of Federal Regulations and the Civil Rights Act of 1992, Manatee County hereby

notifies all Proposers that it will affirmatively ensure minority business enterprises are afforded full opportunity to participate in response to this Request for Qualifications and will not be discriminated against on the grounds of race, color, national origin, religion, sex, age, handicap, or marital status in consideration of award.

A.26 MINORITY AND/OR DISADVANTAGED BUSINESS ENTERPRISE

The State of Florida Office of Successful Proposer Diversity provides the certification process and maintains the database of certified MBE/DBE firms. Additional information may be obtained at http://www.osd.dms.state.fl.us/iframe.htm or by calling (850) 487-0915.

A.27 DISCLOSURE

Upon receipt, all inquiries and responses to inquiries related to this Request for Proposal become "Public Records", and shall be subject to public disclosure consistent with Florida Statute, Chapter 119.

Proposals become subject to disclosure thirty (30) days after the opening or if a notice of intent to award decision is made earlier than this time as provided by Florida Statutes § 119.071(1)(b). No announcement or review of the Proposals shall be conducted at the public opening.

If County rejects all Proposals and concurrently notices its intent to reissue the solicitation, the rejected Proposals are exempt from public disclosure until such time the County provides notice of an intended decision concerning the reissued solicitation or until County withdraws the reissued solicitation. A Proposal is not exempt for longer than twelve (12) months after the initial notice of rejection of all Proposals.

Pursuant to Florida Statute 119.0701, to the extent Successful Proposer is performing services on behalf of County, Successful Proposer must:

- a. Keep and maintain public records required by public agency to perform the service. That information and data it manages as part of the services may be public record in accordance with Chapter 119, Florida Statutes and Manatee County public record policies. Proposer agrees, prior to providing goods/services, it will implement policies and procedures, which are subject to approval by County, to maintain, produce, secure, and retain public records in accordance with applicable laws, regulations, and County policies including but not limited to Section 119.0701, Florida Statutes.
- b. Upon request from the public agency's custodian of public records, provide the public agency with a copy of the requested records or allow the records to be inspected or copied within a reasonable time at a cost that does not exceed the cost provided in Florida Statutes, Chapter 119, or as otherwise provided by law.
- c. Ensure that public records that are exempt or confidential and exempt from public records disclosure requirements are not disclosed except as authorized by law for the duration of the contract term and following completion of the contract if the Successful Proposer does not transfer the records to the public agency.
- d. Upon completion of the contract, transfer, at no cost, to the public agency all public records in possession of contractor or keep and maintain public records required by

the public agency to perform the service. If the Successful Proposer transfers all public records to County upon completion of the contract, the Successful Proposer shall destroy any duplicate public records that are exempt or confidential and exempt from public records disclosure requirements. If the Successful Proposer keeps and maintains public records upon completion of the contract, the Successful Proposer shall meet all applicable requirements for retaining public records. All records stored electronically must be provided to County, upon request from County's custodian of public records, in a format that is compatible with the information technology systems of County.

IF THE SUCCESSFUL PROPOSER HAS QUESTIONS REGARDING THE APPLICATION OF CHAPTER 119, FLORIDA STATUTES, TO ITS DUTY TO PROVIDE PUBLIC RECORDS RELATING TO ANY RESULTING CONTRACT, CONTACT COUNTY'S CUSTODIAN OF PUBLIC RECORDS AT:

PHONE: (941) 742-5845

EMAIL: DEBBIE.SCACCIANOCE@MYMANATEE.ORG

ATTN: RECORDS MANAGER 1112 MANATEE AVENUE WEST

BRADENTON, FL 34205

A.28 TRADE SECRETS

Manatee County is subject to Chapter 119, Florida Statutes. Therefore, all documents, materials, and data submitted as part of a Proposal in response to a Request for Proposal are governed by the disclosure, exemption and confidentiality provisions relating to public records in Florida Statutes.

Notwithstanding any other provision in this solicitation, designation of the entire proposal as 'trade secret', 'proprietary', or 'confidential' is not permitted and may result in a determination that the Proposal is non-responsive and therefore the proposal will not be evaluated or considered.

Except for materials that are 'trade secrets' as defined by Chapter 812, Florida Statutes, ownership of all documents, materials and data submitted as part of a Proposal in response to the Request for Proposal shall belong exclusively to County. To the extent that Proposer desires to maintain the confidentiality of materials that constitute trade secrets pursuant to Florida law, trade secret material submitted must be segregated from the portions of the Proposal that are not declared as trade secret. In addition, Proposer shall cite, for each trade secret claimed, the Florida Statute number which supports the designation. Further, Proposer shall offer a brief written explanation as to why the cited Statute is applicable to the information claimed as trade secret. Additionally, Proposer shall provide a hard copy of its Proposal that redacts all information designated as trade secret.

In conjunction with trade secret designation, Proposer acknowledges and agrees that:

1. Trade secret requests made after the opening will not be considered. However, County reserves the right to clarify the Proposers request for trade secret at any time; and

- 2. County and its officials, employees, agents, and representatives are hereby granted full rights to access, view, consider, and discuss the information designated as trade secret throughout the evaluation process and until final execution of any awarded purchase order or contract; and
- 3. That after notice from County that a public records request has been made pursuant to Proposer's proposal, the Proposer at its sole expense, shall be responsible for defending its determination that submitted material is a trade secret and is not subject to disclosure. Action by Proposer in response to notice from the County shall be taken immediately, but no later than 10 calendar days from the date of notification or Proposer will be deemed to have waived the trade secret designation of the materials.

Offeror shall indemnify and hold County, and its officials, employees, agents and representatives harmless from any actions, damages (including attorney's fees and costs), or claims arising from or related to the designation of trade secrets by the Proposer, including actions or claims arising from County's non-disclosure of the trade secret materials.

A.29 CONFIDENTIALITY OF SECURITY RELATED RECORDS

- a. Pursuant to Florida Statutes § 119.071(3), the following records (hereinafter referred to collectively as "the Confidential Security Records") are confidential and exempt from the disclosure requirements of Florida Statutes § 119.07(1):
 - i. A Security System Plan or portion thereof for any property owned by or leased to County or any privately owned or leased property held by County.
 - ii. Building plans, blueprints, schematic drawings, and diagrams, including draft, preliminary, and final formats, which depict the internal layout and structural elements of a building, arena, stadium, water treatment facility, or other structure owned or operated by County.
 - iii. Building plans, blueprints, schematic drawings, and diagrams, including draft, preliminary, and final formats, which depict the internal layout or structural elements of an attractions and recreation facility, entertainment or resort complex, industrial complex, retail and service development, office development, or hotel or motel development in the possession of, submitted to County.
- b. Successful Proposer agrees that, as provided by Florida Statute, it shall not, as a result of a public records request, or for other reason disclose the contents of, or release or provide copies of the Confidential Security Records to any other party absent the express written authorization of County's Property Management Director or to comply with a court order requiring such release or disclosure. To the extent Successful Proposer receives a request for such records, it shall immediately contact the County's designated Contract administrator who shall coordinate County's response to the request.

A.30 E-VERIFY

Prior to the employment of any person under this contract, the Successful Proposer shall utilize the U.S. Department of Homeland Security's E-Verify system to verify the employment eligibility of (a) all persons employed during the contract term by the Successful Proposer to perform employment duties within Florida and (b) all persons,

including subcontractors, assigned by the Successful Proposer to perform work pursuant to the contract with Manatee County. For more information on this process, please refer to United States Citizenship and Immigration Service site at: http://www.uscis.gov/.

Only those individuals determined eligible to work in the United States shall be employed under this contract.

By submission of a Proposal in response to this RFQ, the successful Proposer commits that all employees and subcontractors will undergo e-verification before placement on this contract.

The successful Proposer shall maintain sole responsibility for the actions of its employees and subcontractors. For the life of the contract, all employees and new employees brought in after contract award shall be verified under the same requirement stated above.

A.31 LICENSES AND PERMITS

The successful Proposer shall be solely responsible for obtaining all necessary license and permit fees, including, but not limited to, all license fees, permit fees, impact fees, or inspection fees, and responsible for the costs of such fees. Successful Proposer is solely responsible for ensuring all work complies with all Federal, State, local, and Manatee County ordinances, orders, codes, laws, rules, regulations, directives, and guidelines.

A.32 MINIMUM WAGE REQUIREMENTS

The successful Proposer shall comply with all minimum wage requirements, such as Living Wage requirements, minimum wages based on Federal Law, minimum wages based on the Davis-Bacon Act, and the provisions of any other employment laws, as may be applicable to the Agreement.

A.33 PROTEST

Any actual bidder, Proposer, or contractor who is aggrieved in connection with the notice of intent to award of a contract with a value greater than \$250,000 where such grievance is asserted to be the result of a violation of the requirements of the Manatee County Procurement Code or any applicable provision of law by the officers, agents, or employees of the County, may file a protest to the Procurement Official.

Protest must be in writing and delivered via email at purchasing@mymanatee.org or by hand delivery to the Procurement Division at 1112 Manatee Avenue West, Suite 803, Bradenton, FL 34205 by 5:00 p.m. on the fifth business day following the date of posting of the Notice of Intent to Award on the County website. There is no stay of the procurement process during a protest. The Procurement Official shall have the authority to settle and resolve a protest concerning the intended award of a contract.

For additional information regarding the County protest process, visit the Procurement Division webpage on the County website.

A.34 BINDING OFFER

Proposals will remain valid for a period of 120 days following the Due Date and Time and will be considered a binding offer to perform the required services and/or provide the

required goods. The submission of a Proposal will be taken as prima facie evidence that the Proposer has familiarized itself with the contents of this Solicitation

A.35 ACCESSIBILITY

The County is committed to making its documents and information technologies accessible to individuals with disabilities by meeting the requirements of Section 508 of the Rehabilitation Act and best practices (W3C WCAG 2). For assistance with accessibility regarding this solicitation, contact the Manatee County Procurement Division via email at purchasing@mymanatee.org or by phone at 941-748-4501, X3014.

Successful Bidder shall ensure all its electronic information, documents, applications, reports, and deliverables required under the Agreement are in a format that meets the requirements of Section 508 of the Rehabilitation Act and best practices (W3C WCAG 2).

Where not fully compliant with these requirements and best practices, Successful Bidder shall provide clear points of contact for each document and information technology to direct users in how to obtain alternate formats. Further, successful Bidder shall develop accommodation strategies for those non-compliant resources and implement strategies to resolve the discrepancies.

A.36 SOLICITATION SCHEDULE

The following schedule has been established for this Solicitation process. Refer to the County's website ($\underline{www.mymanatee.org} > Business > Bids & Proposals$) for meeting locations and updated information pertaining to any revisions to this schedule.

Scheduled Item	Scheduled Date	
Non-Mandatory Solicitation Information Conference at Puiblic Works Conference Room 1, 1022 26 th Avenue East, Bradenton, FL 34208	December 16, 2021 10:00 a.m.	
Question and Clarification Deadline	January 5, 2022	
Final Addendum Posted	January 6, 2022	
Proposal Due Date and Time	January 13, 2022, by 3:00 p.m.	
Technical Evaluation Meeting	January 31, 2022	
Technical Evaluation Meeting	February 1, 2022	
Interviews/Presentations/Demonstrations (if conducted)	February 7, 2022	
Final Evaluation Meeting (if required)	February 8, 2022	
Projected Award	March 2022	

END SECTION A

SECTION B, EVALUATION OF RESPONSES

B.01 EVALUATION

A due diligence review will be conducted to determine if the Proposal is responsive to the submission requirements outlined in this Solicitation and to determine if the Proposer is a responsible Proposer.

A responsive Proposal is one that follows the requirements of this Solicitation, includes all documentation, is submitted in the format outlined in this Solicitation, is of timely submission, and has the appropriate signatures as required on each document. Failure to comply with these requirements may result in the Proposal being deemed non-responsive. A responsible Proposer is a Proposer which the County affirmatively determines has the ability, capability and skill to perform under the terms of the agreement; can provide the materials and/or service promptly within the time specified, without delay or interference; has a satisfactory record of integrity and business ethics; and meets the minimum qualification requirements in this RFQ.

Evaluation of Proposals will be conducted by an evaluation committee. Each evaluation committee member will evaluate, score and rank the Proposals for each of the evaluation criteria. The committee will consider all information submitted by each responsible and responsive Proposer; clarification information provided by Proposer; information obtained during the interviews, presentations, or demonstrations; feedback received from Proposer's references; and any other relevant information received during any investigation of Proposer to ascertain the ability of the Proposer to perform the Scope of Services as stated in this RFQ.

B.02 EVALUATION CRITERIA

The following evaluation criteria have been established for this RFQ.

Criteria	Maximum Points
Proposer & Team's Experience	25
Approach to Project Management, Design and	40
Construction	
Organizational Structure and Capacity	15
Similar Completed Projects	20

B.03 CLARIFICATIONS, INTERVIEWS, PRESENTATIONS, DEMONSTRATIONS

As part of the evaluation process, the evaluation committee will determine a list of those responsive and responsible Proposals that are deemed by the committee as having a reasonable probability of being selected for award (Short List). At a minimum, the evaluation committee shall conduct discussions with the Short List Proposers and may request additional information or clarification from Proposers for the purpose of further evaluation of (a) conformance to the solicitation requirements, (b) the abilities of the Proposer, and (c) understanding of the Proposal submitted. Additional information and clarification must be submitted by Proposer within the requested time-period.

Additionally, interviews, presentations or demonstrations may be conducted with Proposers as part of the evaluation process. If conducted, the Short List Proposers will be

invited to meet with the committee. The information gained from these interviews, presentations, or demonstrations will be part of the committee's consideration in making a recommendation for award. Therefore, Proposers should make arrangements to attend, if invited.

The interviews, presentations and demonstrations are closed to the public to the extent permitted by law.

In the final evaluations, each evaluator will consider the information obtained from the proposals as well as the discussions and clarifications presented during the presentations. As part of the final evaluations, the initial technical evaluation scores and ranking for each short-listed firm, in each of the evaluation criterion, will be discussed by the evaluation committee and are subject to change.

B.04 RECOMMENDATION FOR NEGOTIATION

The evaluation committee will determine from the responses to this RFQ and subsequent investigations, the Proposer(s) who best meets the County's requirements. Upon completion of the technical evaluations, the evaluation committee will make a recommendation as to the Proposer(s) which the County should enter into negotiations, if any. The County will notice the Intent to Negotiate, in the same manner the original Request for Qualifications document was noticed prior to commencing negotiations.

Upon approval to commence negotiations, the recommended Proposer(s) shall submit one original hard copy and one electronic copy on a CD or USB flash drive of its pricing proposal. The pricing information should show a categorical breakout of the pricing, with any alternates or options clearly identified. The pricing information shall be clear and unambiguous to facilitate evaluation of the prices submitted.

The County will conduct negotiations with the highest ranked Proposer. If the County and the highest-ranked Proposer cannot reach agreement on a contract, the County reserves the right to terminate negotiations and may, at its sole discretion, begin negotiations with the next highest-ranked Proposer(s). This process may continue until a contract acceptable to the County has been negotiated or all Proposals are rejected.

B.05 RECOMMENDATION FOR AWARD

Upon successful completion of negotiations, a recommendation for award to the successful Proposer(s) will be presented for approval per County ordinances, policies and procedures.

END SECTION B

SECTION C, AWARD OF THE AGREEMENT

C.01 GENERAL

By submitting a Proposal, Proposer understands and agrees:

- a. The Proposal and all subsequent information requested by the County during the procurement process will serve as a basis for the Agreement.
- b. All products and papers produced during the Agreement period become the property of Manatee County upon termination or completion of the engagement.

C.02 AGREEMENT

The successful Proposer(s) will be required to execute the Agreement in a form and with provisions acceptable to the County (See Exhibit 9, Sample Agreement). The County (as Owner) will execute this Agreement with the successful Proposer (as Contractor).

The negotiated Agreement may or may not include all elements of this RFQ or the Proposal submitted by the successful Proposer(s) where alternatives provide best value, are desirable to the County, and the parties agree to such terms. Negotiations of the terms of the Agreement, may include specifications, scope of project, price, the Agreement period, renewal, or any other relevant provisions.

C.03 AWARD

County does not make award to a Proposer who is delinquent in payment of any taxes, fees, fines, contractual debts, judgments, or any other debts due and owed to County, or is in default on any contractual or regulatory obligation to County. By submitting this solicitation response, Proposer attests that it is not delinquent in payment of any such debts due and owed to County, nor is it in default on any contractual or regulatory obligation to County. In the event the Proposer's statement is discovered to be false, Proposer will be subject to suspension and debarment and County may terminate any contract it has with Proposer.

Award of the Agreement is subject to approval as provided for in the Manatee County Procurement Code.

END SECTION C

SECTION D, FORMS

FORM 1 - ACKNOWLEDGMENT OF ADDENDA

The undersigned acknowledges receipt of the following addenda:

Addendum No	Date Received:		
Addendum No	Date Received:		
Addendum No	Date Received:		
Addendum No	Date Received:		
Addendum No	Date Received:		
Addendum No	Date Received:		
Addendum No	Date Received:		
Addendum No	Date Received:		
Addendum No	Date Received:		
Print or type Proposer's information below:			
Name of Proposer	Telephone Number		
Street Address	City/State/Zip		
Email Address	Website Address		
Print Name & Title of Authorized Of	ficer Signature of Authorized Official Date		

FORM 2 - PROPOSAL SIGNATURE FORM

The undersigned represents that by signing this Proposal Signature Form that:

- (1) He/she has the authority and approval of the legal entity purporting to submit the Proposal and any additional documentation which may be required such as the Joint Venture Agreement or Joint Venture Affidavit, if applicable; and
- (2) All facts and responses set forth in the Proposal are true and correct; and
- (3) If the Proposer is selected by County to negotiate an agreement, that Proposer's negotiators will negotiate in good faith to establish an agreement to provide the services described in this RFQ; and
- (4) By submitting a Proposal and signing below, the Proposer agrees to the terms and conditions in this RFQ, which incorporates all addenda, appendices, exhibits, and attachments, in its entirety, and is prepared to sign the Agreement, of which a sample is incorporated into this RFQ as Attachment G. The Proposer understands that if it submits exceptions to the Sample Agreement in its Proposal, the Proposer may be determined non-responsive.

Print or type Proposer's information below:		
Name of Proposer	Telephone Number	
Street Address	City/State/Zip	
Email Address	Web Address	
Print Name & Title of Authorized Officer	Signature of Authorized Officer	Date

FORM 3- PUBLIC CONTRACTING AND ENVIRONMENTAL CRIMES CERTIFICATION

SWORN STATEMENT PURSUANT TO MANATEE COUNTY PROCUREMENT CODE SECTION 2-26 ARTICLE V,

THIS FORM MUST BE SIGNED AND SWORN TO IN THE PRESENCE OF A NOTARY PUBLIC OR OTHER OFFICIAL AUTHORIZED TO ADMINISTER OATHS.

This sworn statement is submitted to Manatee County by		
	[print individual's name and title]	
for		
[name of entity s	submitting sworn statement]	
whose business address is:		
and (if applicable) its Federal Employer Identi:	fication Number (FEIN) is	
If the entity has no FEIN, include the	Social Security Number of the individual signing	
this sworn statement:		

- I, the undersigned, understand that no person or entity shall be awarded or receive a County contract for public improvements, procurement of goods or services (including professional services) or a county lease, franchise, concession or management agreement, or shall receive a grant of County monies unless such person or entity has submitted a written certification to County that it has not:
- (1) been convicted of bribery or attempting to bribe a public officer or employee of Manatee County, the State of Florida, or any other public entity, including, but not limited to the Government of the United States, any state, or any local government authority in the United States, in that officer's or employee's official capacity; or
- (2) been convicted of an agreement or collusion among Proposers or prospective Proposers in restraint of freedom of competition, by agreement to bid a fixed price, or otherwise; or
- (3) been convicted of a violation of an environmental law that, as determined by the County, reflects negatively upon the ability of the person or entity to conduct business in a responsible manner; or
- (4) made an admission of guilt of such conduct described in items (1), (2) or (3) above, which is a matter of record, but has not been prosecuted for such conduct, or has made an admission of guilt of such conduct, which is a matter of record, pursuant to formal prosecution. An admission of guilt shall be construed to include a plea of nolo contendere; or
- (5) where an officer, official, agent or employee of a business entity has been convicted of, or has admitted guilt to, any of the crimes set forth above on behalf of such and entity and pursuant to the direction or authorization of an official thereof (including the person

committing the offense, if he/she is an official of the business entity), the business shall be chargeable with the conduct herein above set forth. A business entity shall be chargeable with the conduct of an affiliated entity, whether wholly owned, partially owned, or one which has common ownership or a common board of directors.

For purposes of this Form, business entities are affiliated if, directly or indirectly, one business entity controls or has the power to control another business entity, or if an individual or group of individuals controls or has the power to control both entities. Indicia of control shall include, without limitation, interlocking management or ownership, identity of interests amount family members, shared organization of a business entity following the ineligibility of a business entity under this Article, or using substantially the same management, ownership or principles as the ineligible entity.

Any person or entity who claims that this Article is inapplicable to him/her/it because a conviction or judgment has been reversed by a court of competent jurisdiction, shall prove the same with documentation satisfactory to Manatee County's Purchasing Official. Upon presentation of such satisfactory proof, the person or entity shall be allowed to contract with Manatee County.

I UNDERSTAND THAT ANY CONTRACT OR BUSINESS TRANSACTION SHALL PROVIDE FOR SUSPENSION OF PAYMENTS, OR TERMINATION, OR BOTH, IF THE PROCUREMENT DIVISION OR THE COUNTY ADMINISTRATOR DETERMINES THAT SUCH PERSON OR ENTITY HAS MADE FALSE CERTIFICATION.

Signature of Contractor Representative		
Signature of Contractor Representative		
STATE OF		
COUNTY OF		
Sworn to and subscribed before me this	day of	, 20
by	Personally known C	OR Produced the
following identification:		
[Type of ident	ification]	
Notary Public Signature	_	
My commission expires		
Print, type or stamp Commissioned name of	_ f Notary Public]	

Signatory Requirement - In the case of a business entity other than a partnership or a corporation, this affidavit shall be executed by an authorized agent of the entity. In the case of a partnership, this affidavit shall be executed by the general partner(s). In the case of a corporation, this affidavit shall be executed by the corporate president.

FORM 4 - CONFLICT OF INTEREST DISCLOSURE FORM

The award of an agreement resulting from this RFQ is subject to the provisions of Manatee County Code of Laws. Proposer must disclose within its Proposal: the name of any officer, director, or agent who is also an employee of Manatee County. Furthermore, Proposer must disclose the name of any County employee who owns, directly or indirectly, an interest of more than five percent (5%) in the Proposer's firm or any of its branches, divisions, or affiliates.

By signing below, Proposer confirms that it is not currently engaged or will not become engaged in any obligations, undertakings or contracts that will require the firm to maintain an adversarial role against the County or that will impair or influence the advice or recommendations it provides to the County.

Please check	one of the following statements and attach additional documentation if necessary:
	To the best of my knowledge, the undersigned firm has no potential conflict of interest for this RFQ.
	The undersigned firm, by execution of this form, submits information which may be a potential conflict of interest for this RFQ.
Acknowledge	ed and attested to by:
Firm 1	Name
Signa	ture
Name	and Title (Print or Type)
Date	

Return this fully executed form with your Proposal.

FORM 5 - NON-COLLUSION AFFIDAVIT

STA	TE OF		
COL	JNTY OF		
Befo who,	ore me, the undersigned aut , after being by me first du	nority, personally appeared, y sworn, deposes and says of his/her personal knowledge that:	
a.	He/She isProposer that has submit	of, the tted a Proposal to perform work for the following:	
	Troposer that has such	were to repeat to perform work for the following.	
	RFQ No.:	Title:	
b.	-	She is fully informed respecting the preparation and contents of the attached Reques Qualifications, and of all pertinent circumstances respecting such Solicitation.	
	Such Proposal is genuir	e and is not a collusive or sham Proposal.	
c.	employees, or parties in conspired, connived, or person to submit a collucontract for which the a in connection with such indirectly, sought by agother Proposer, firm, or other Proposer, or to fix Proposal price of any of	or nor any of its officers, partners, owners, agents, representatives interest, including this affiant, has in any way colluded, agreed, directly or indirectly, with any other Proposer, firm, or sive or sham Proposal in connection with the Solicitation and tached Proposal has been submitted or to refrain from proposing Solicitation and contract, or has in any manner, directly or element or collusion or communication or conference with any person to fix the price or prices in the attached Proposal or any any overhead, profit, or cost element of the Proposal price or the ner Proposer, or to secure through any collusion, conspiracy, agreement any advantage against the City or any person decontract.	
d.	collusion, conspiracy, c	submitted shall be fair and proper and shall not be tainted by any onnivance, or unlawful agreement on the part of the Proposer or entatives, owners, employees, or parties in interest, including this	
Sign	ature:		
20	, by	irmed) before me this day of, who is personally known to me OR has produced as identification.	
Nota Nota Nota My (Expi	ary Signature ary Name: ary Public (State): Commission No: res on:		

FORM 6 - TRUTH - IN - NEGOTIATION CERTIFICATE

The undersigned warrants (i) that it has not employed or retained any company or person, other than bona fide employees working solely for the undersigned, to solicit or secure the Agreement and (ii) that it has not paid or agreed to pay any person, company, corporation, individual, or firm other than its bona fide employees working solely for the undersigned or agreed to pay any fee, commission, percentage, gift, or any other consideration contingent upon or resulting from the award or making of the Agreement.

The undersigned certifies that the wage rates and other factual unit costs used to determine the compensation provided for in the Agreement are accurate, complete, and current as of the date of the Agreement.

(This document must be executed by an authorized official of Proposer (e.g., President, CEO, Partner, Managing Partner)

Name:	
Title:	
Date:	
a.	
Signature:	

FORM 7 – SCRUTINIZED COMPANY CERTIFICATION

This certification is required pursuant to Florida State Statute Section 287.135 and must be executed and returned with Proposer's Proposal.

As of July 1, 2011, a company that, at the time of bidding or submitting a Proposal for a new contract or renewal of an existing contract, is on the Scrutinized Companies with Activities in Sudan List or the Scrutinized Companies with Activities in the Iran Petroleum Energy Sector List is ineligible for, and may not bid on, submit a Proposal for, or enter into or renew a contract with an agency or local governmental entity for goods or services of \$1 million or more.

Companies must complete and return this form with its response.

Company:					
FEIN:					
Address.					
City/State/Zip.					
I,, as	I,, as a representative of				
certify and affirm that this entity	is not on the Scrutinized Companies with Activities in				
Sudan List or the Scrutinized Companies	s with Activities in the Iran Petroleum Energy Sector				
List.					
- G	mid				
Signature	Title				
Printed Name	Date				

FORM 8, INSURANCE REQUIREMENTS

The Successful Proposer will not commence work under the resulting Agreement until all insurance coverages indicated by an "X" herein have been obtained. The Successful Proposer shall obtain and submit to the Procurement Division within ten (10) calendar days from the date of notice of intent to award, at its expense, the following minimum amounts of insurance (inclusive of any amounts provided by an umbrella or excess policy): Work under this Agreement cannot commence until all insurance coverages indicated herein have been obtained on a standard ACORD form (inclusive of any amounts provided by an umbrella or excess policy):

Automobile Liability Insurance Required Limits

Coverage must be afforded under a per occurrence policy form including coverage for all owned, hired and non-owned vehicles for bodily injury and property damage of not less than:

- \$1,000,000 Combined Single Limit; OR
- \$500,000 Bodily Injury and \$500,000 Property Damage
- \$10,000 Personal Injury Protection (No Fault)
- \$500,000 Hired, Non-Owned Liability
- \$10,000 Medical Payments

This policy shall contain severability of interests' provisions.

◯ Commercial General Liability Insurance Required Limits (per Occurrence form only; claims-made form is not acceptable)

Coverage shall be afforded under a per occurrence policy form, policy shall be endorsed and name 'Manatee County, a political subdivision of the State of Florida' as an Additional Insured, and include limits not less than:

- \$1,000,000 Single Limit Per Occurrence
- \$2,000,000 Aggregate
- \$1,000,000 Products/Completed Operations Aggregate
- \$1,000,000 Personal and Advertising Injury Liability
- \$50,000 Fire Damage Liability
- \$10,000 Medical Expense, and
- \$1,000,000, Third Party Property Damage
- \$ Project Specific Aggregate (Required on projects valued at over \$10,000,000)

This policy shall contain severability of interests' provisions.

Employer's Liability Insurance

Coverage limits of not less than:

- \$100,000 Each Accident
- \$500,000 Disease Each Employee
- \$500,000 Disease Policy Limit

 ✓ Worker's Compensation Insurance ✓ US Longshoremen & Harbor Workers Act ✓ Jones Act Coverage
Coverage limits of not less than:
 Statutory workers' compensation coverage shall apply for all employees in compliance with the laws and statutes of the State of Florida and the federal government. If any operations are to be undertaken on or about navigable waters, coverage must be included for the US Longshoremen & Harbor Workers Act and Jones Act.
Should 'leased employees' be retained for any part of the project or service, the employee leasing agency shall provide evidence of Workers' Compensation coverage and Employer's Liability coverage for all personnel on the worksite and in compliance with the above Workers' Compensation requirements. NOTE: Workers' Compensation coverage is a firm requirement. Elective exemptions are considered on a case-by-case basis and are approved in a very limited number of instances.
Aircraft Liability Insurance Required Limits Coverage shall be afforded under a per occurrence policy form, policy shall be endorsed and name 'Manatee County a political subdivision of the State of Florida' as an Additional Insured, and include limits not less than:
 \$ Each Occurrence Property and Bodily Injury with no less than \$100,000 per passenger each occurrence or a 'smooth' limit. \$ General Aggregate.
Un-Manned Aircraft Liability Insurance (Drone) Coverage shall be afforded under a per occurrence policy form, policy shall be endorsed and name 'Manatee County a political subdivision of the State of Florida' as an Additional Insured, and include limits not less than:
 \$ Each Occurrence Property and Bodily Injury; Coverage shall specifically include operation of Unmanned Aircraft Systems (UAS), including liability and property damage. \$ General Aggregate
☐ Installation Floater Insurance

When the contract or agreement does not include construction of, or additions to, above ground building or structures, but does involve the installation of machinery or equipment, Installation Floater Insurance shall be afforded under a per occurrence policy form, policy shall be endorsed and name "Manatee County, a political subdivision of the State of Florida" as an Additional Insured, and include limits not less than:

• 100% of the completed value of such addition(s), building(s), or structure(s)

☒ Professional Liability and/or Errors and Omissions (E&O) Liability Insurances

Coverage shall be afforded under either an occurrence policy form or a claims-made policy form. If the coverage form is on a claims-made basis, then coverage must be maintained for a minimum of three years from termination of date of the contract. Limits must not be less than:

- \$1,000,000 Bodily Injury and Property Damage Each Occurrence
- \$2,000,000 General Aggregate

Builder's Risk Insurance

When the contract or agreement includes the construction of roadways and/or the addition of a permanent structure or building, including the installation of machinery and/or equipment, Builder's Risk Insurance shall be afforded under a per occurrence policy form, policy shall be endorsed and name "Manatee County, a political subdivision of the State of Florida" as an Additional Insured, and include limits not less than:

- An amount equal to 100% of the completed value of the project, or the value of the equipment to be installed
- The policy shall not carry a self-insured retention/deductible greater than \$10,000

Coverage shall be for all risks and include, but not be limited to, storage and transport of materials, equipment, supplies of any kind whatsoever to be used on or incidental to the project, theft coverage, and Waiver of Occupancy Clause Endorsement, where applicable.

Cyber Liability Insurance

Coverage shall comply with Florida Statute 501.171, shall be afforded under a per occurrence policy form, policy shall be endorsed and name 'Manatee County, a political subdivision of the State of Florida' as an Additional Insured, and include limits not less than:

- \$ Security Breach Liability
- \$ Security Breach Expense Each Occurrence
- \$ Security Breach Expense Aggregate
- \$ Replacement or Restoration of Electronic Data
- \$ Extortion Threats
- \$ Business Income and Extra Expense
- \$ Public Relations Expense

NOTE: Policy must not carry a self-insured retention/deductible greater than \$25,000.

Hazardous Materials Insurance (As Noted Below)

Hazardous materials include all materials and substances that are currently designated or defined as hazardous by the law or rules of regulation by the State of Florida or federal government. All coverage shall be afforded under either an occurrence policy form or a claims-made policy form, and the policy shall be endorsed and name 'Manatee County, a political subdivision of the State of Florida' as an Additional Insured. If the coverage form is on a claims-made basis, then coverage must be maintained for a minimum of three years from termination of date of the contract. Limits must not be less than:

Pollution Liability Amount equal to the value of the contract, subject to a \$1,000,000 minimum, for Bodily Injury and Property Damage to include sudden and gradual release, each claim and aggregate.
Asbestos Liability (If handling within scope of Contract) Amount equal to the value of the contract, subject to a \$1,000,000 minimum, for Bodily Injury and Property Damage to include sudden and gradual release, each claim and aggregate.
☐ <i>Disposal</i> When applicable, Successful Proposer shall designate the disposal site and furnish a Certificate of Insurance from the disposal facility for Environmental Impairment Liability Insurance covering liability.
 Amount equal to the value of the contract, subject to a \$1,000,000 minimum, for Liability for Sudden and Accidental Occurrences, each claim and an aggregate. Amount equal to the value of the contract, subject to a \$1,000,000 minimum, for Liability for Non-Sudden and Accidental Occurrences, each claim and an aggregate.
☐ Hazardous Waste Transportation Insurance Successful Proposer shall designate the hauler and have the hauler furnish a Certificate of Insurance for Automobile Liability insurance with Endorsement MCS-90 for liability arising out of the transportation of hazardous materials. EPA identification number shall be provided.
All coverage shall be afforded under either an occurrence policy form or a claims-made policy form and the policy shall be endorsed and name "Manatee County, a political subdivision of the State of Florida" as an Additional Insured. If the coverage form is on a claims-made basis, then coverage must be maintained for a minimum of three years from termination of date of the contract. Limits must not be less than:
 Amount equal to the value of the contract, subject to a \$1,000,000 minimum, per accident.
Liquor Liability Insurance Coverage shall be afforded under a per occurrence policy form, policy shall be endorsed and name "Manatee County, a political subdivision of the State of Florida" as an Additional Insured, and include limits not less than:
• \$1,000,000 Each Occurrence and Aggregate
Garage Keeper's Liability Insurance Coverage shall be required if the maintenance, servicing, cleaning or repairing of any County

Coverage shall be afforded under a per occurrence policy form, policy shall be endorsed and name "Manatee County, a political subdivision of the State of Florida" as an Additional Insured,

motor vehicles is inherent or implied within the provision of the contract.

• Property and asset coverage in the full replacement value of the lot or garage.

and include limits not less than:

Bailee's Customer Liability Insurance Coverage shall be required for damage and/or destruction when County property is temporarily under the care or custody of a person or organization, including property that is on, or in transit to and from the person or organization's premises. Perils covered should include fire, lightning, theft, burglary, robbery, explosion, collision, flood, earthquake and damage or destruction during transportation by a carrier.
Coverage shall be afforded under a per occurrence policy form, policy shall be endorsed and name "Manatee County, a political subdivision of the State of Florida" as an Additional Insured, and include limits not less than:
• Property and asset coverage in the full replacement value of the County asset(s) in the Successful Proposer'S care, custody and control.
Hull and Watercraft Liability Insurance Coverage shall be afforded under a per occurrence policy form, policy shall be endorsed and name "Manatee County, a political subdivision of the State of Florida" as an Additional Insured, and include limits not less than:
 \$ Each Occurrence \$ General Aggregate \$ Fire Damage Liability \$10,000 Medical Expense, and \$ Third Party Property Damage \$ Project Specific Aggregate (Required on projects valued at over \$10,000,000)
☐ Other [Specify]
BOND REQUIREMENTS Bid Bond A Bid Bond in the amount of \$ or % of the total offer. Bid bond shall be submitted with the sealed response and shall include project name, location, and / or address and project number. In lieu of the bond, the bidder may file an alternative form of security in the amount of \$ or % of the total offer. in the form of a money order, a certified check, a cashier's check, or an irrevocable letter of credit issued to Manatee County. NOTE: A construction project over \$200,000 requires a Bid Bond in the amount of 5% of the total bid offer.
Payment and Performance Bond A Payment and Performance Bond shall be submitted by Successful Bidder for 100% of the award amount and shall be presented to Manatee County within ten (10) calendar days of issuance of the notice of intent to award. NOTE: A construction project over \$200,000 requires a

Payment and Performance Bond.

INSURANCE REQUIREMENTS

I. THE POLICIES ARE TO CONTAIN, OR BE ENDORSED TO CONTAIN, THE FOLLOWING PROVISIONS:

Commercial General Liability and Automobile Liability Coverages

- a. "Manatee County, a Political Subdivision of the State of Florida," is to be named as an Additional Insured in respect to: Liability arising out of activities performed by or on behalf of the Successful Proposer, his agents, representatives, and employees; products and completed operations of the Successful Proposer; or automobiles owned, leased, hired or borrowed by the Successful Proposer. The coverage shall contain no special limitation(s) on the scope of protection afforded to the COUNTY, its officials, employees or volunteers.

 In addition to furnishing a Certificate of Insurance, the Successful Proposer shall provide the endorsement that evidences Manatee COUNTY being listed as an Additional Insured. This can be done in one of two ways: (1) an endorsement can be issued that specifically lists "Manatee County, a Political Subdivision of the State of Florida," as Additional Insured; or, (2) an endorsement can be issued that states that all Certificate Holders are Additional Insured with respect to the policy.
- b. The Successful Proposer'S insurance coverage shall be primary insurance with respect to the COUNTY, its officials, employees and volunteers. Any insurance or self-insurance maintained by the COUNTY, its officials, employees or volunteers shall be excess of Successful Proposer's insurance and shall be non-contributory.
- c. The insurance policies must be on an occurrence form.

Workers' Compensation and Employers' Liability Coverages

The insurer shall agree to waive all rights of subrogation against the COUNTY, its officials, employees and volunteers for losses arising from work performed by the Successful Proposer for the COUNTY.

II. General Insurance Provisions Applicable to All Policies

- 1. Prior to the execution of contract, or issuance of a Purchase Order, and then annually upon the anniversary date(s) of the insurance policy's renewal date(s) for as long as this contract remains in effect, Successful Proposer shall furnish the COUNTY with a Certificate(s) of Insurance (using an industry accepted certificate form, signed by the Issuer, with applicable endorsements, and containing the solicitation or contract number, and title or description) evidencing the coverage set forth above and naming "Manatee County, a Political Subdivision of the State of Florida" as an Additional Insured on the applicable coverage(s) set forth above.
- 2. If the policy contains an aggregate limit, confirmation is needed in writing (letter, email, etc.) that the aggregate limit has not been eroded to procurement representative when supplying Certificate of Insurance. In addition, when requested in writing from the COUNTY, Successful Proposer will provide the COUNTY with a certified copy of all applicable policies. The address where such certificates and certified policies shall be sent or delivered is as follows:

Manatee County, a Political Subdivision of the State of Florida Attn: Risk Management Division 1112 Manatee Avenue West, Suite 969 Bradenton, FL 34205

- 3. The project's solicitation number and title shall be listed on each certificate.
- 4. Successful Proposer shall provide thirty (30) days written notice to the Risk Manager of any cancellation, non-renewal, termination, material change, or reduction in coverage of any insurance policies to procurement representative including solicitation number and title with all notices.
- 5. Successful Proposer agrees that should at any time Successful Proposer fail to meet or maintain the required insurance coverage(s) as set forth herein, the COUNTY may terminate this contract.
- **6.** The Successful Proposer waives all subrogation rights against COUNTY, a Political Subdivision of the State of Florida, for all losses or damages which occur during the contract and for any events occurring during the contract period, whether the suit is brought during the contract period or not.
- 7. The Successful Proposer has sole responsibility for all insurance premiums and policy deductibles.
- 8. It is the Successful Proposer'S responsibility to ensure that his agents, representatives and subcontractors comply with the insurance requirements set forth herein. Successful Proposer shall include his agents, representatives, and subcontractors working on the project or at the worksite as insured under its policies, or Successful Proposer shall furnish separate certificates and endorsements for each agent, representative, and subcontractor working on the project or at the worksite. All coverages for agents, representatives, and subcontractors shall be subject to all of the requirements set forth to the procurement representative.
- **9.** All required insurance policies must be written with a carrier having a minimum A.M. Best rating of A- FSC VII or better. In addition, the COUNTY has the right to review the Successful Proposer's deductible or self-insured retention and to require that it be reduced or eliminated.
- 10. Successful Proposer understands and agrees that the stipulated limits of coverage listed herein in this insurance section shall not be construed as a limitation of any potential liability to the COUNTY, or to others, and the COUNTY'S failure to request evidence of this insurance coverage shall not be construed as a waiver of Successful Proposer'S obligation to provide and maintain the insurance coverage specified.
- 11. Successful Proposer understands and agrees that the COUNTY does not waive its immunity and nothing herein shall be interpreted as a waiver of the COUNTY'S rights, including the limitation of waiver of immunity, as set forth in Florida Statutes 768.28, or any other statutes, and the COUNTY expressly reserves these rights to the full extent allowed by law.
- **12.** No award shall be made until the Procurement Division has received the Certificate of Insurance in accordance with this section.

BONDING REQUIREMENTS

Bid Bond/Certified Check. By submitting a proposal, the Successful Proposer agrees should its proposal be accepted, to execute the form of Agreement and present the same to COUNTY for approval within ten (10) calendar days after notice of intent to award. The Successful Proposer further agrees that failure to execute and deliver said form of Agreement within ten (10) calendar days will result in damages to COUNTY and as guarantee of payment of same a bid bond/certified check shall be enclosed within the submitted sealed proposal in the amount of five (5%) percent of the total amount of the proposal. The Successful Proposer further agrees that in case the Successful Proposer fails to enter into an Agreement, as

prescribed by COUNTY, the bid bond/certified check accompanying the proposal shall be forfeited to COUNTY as agreed liquidated damages. If COUNTY enters into an agreement with a Successful Proposer, or if COUNTY rejects any and/or all proposals, accompanying bond will be promptly returned.

Payment and Performance Bonds. Prior to commencing work, the Successful Proposer shall obtain, for the benefit of and directed to COUNTY, a Payment and Performance Bond satisfying the requirements of Florida Statutes § 255.05, covering the faithful performance by the Successful Proposer of its obligation under the Contract Documents, including but not limited to the construction of the project on the project site and the payment and obligations arising thereunder, including all payments to Subcontractors, laborers, and materialmen. The surety selected by the Successful Proposer to provide the Payment and Performance Bond shall be approved by COUNTY prior to issuance of such Bond, which approval shall not be unreasonably withheld or delayed provided that surety is rated A- or better by Best's Key Guide, latest edition.

Failure to provide the required bonds on the prescribed form may result in Successful Proposer being deemed nonresponsive. Bonds must be in the form prescribed in Florida Statutes § 255.05, and must not contain notice, demand or other terms and conditions, including informal pre-claim meetings, not provided for in Florida Statutes § 255.05.

Bonds shall be in an amount equal to 100% of the contract price issued by a duly authorized and nationally recognized surety company, authorized to do business in the State of Florida, satisfactory to COUNTY. Surety shall be rated as "A-" or better by Best's Key Guide, latest edition. The attorney-in-fact who signs the bonds must file with the bonds, a certificate and effective dated copy of power-of-attorney. Payment and Performance Bonds shall be issued to "Manatee County, a political subdivision of the State of Florida", within ten (10) calendar days after issuance of notice of intent to award.

In addition, pursuant to Florida Statutes § 255.05(1)(b), Florida Statutes, prior to commencing work, the Successful Proposer shall be responsible and bear all costs associated to record the Payment and Performance Bond with the Manatee County Clerk of the Circuit Court. A certified copy of said recording shall be furnished to the Procurement Division upon filing. Pursuant to Florida Statutes § 255.05(1)(b), Florida Statutes, COUNTY will make no payment to the Successful Proposer until the Successful Proposer has complied with this paragraph.

Furnishing Payment and Performance Bonds shall be requisite to execution of an Agreement with COUNTY. Said Payment and Performance Bonds will remain in force for the duration of this Agreement with the premiums paid by the Successful Proposer. Failure of the Successful Proposer to execute such Agreement and to supply the required bonds shall be just cause for cancellation of the award. COUNTY may then contract with the next lowest, responsive and responsible Successful Proposer or re-advertise this RFP.

Failure of COUNTY at any time to require performance by the Successful Proposer of any provisions set out in the resulting Agreement will in no way affect the right of COUNTY, thereafter, to enforce those provisions.

FORM 8, INSURANCE STATEMENT RFQ NO. 21-TA003841CD

THE UNDERSIGNED has read and understands the insurance requirements applicable to any Agreement resulting from this solicitation and shall provide the insurances required in this RFQ within ten (10) days from the date of Notice of Intent to Award.

Proposer Name:	Date:	
Signature (Authorized Official):		
Printed Name/Title:		
Insurance Agency:		
Agent Name:	Agent Phone:	

Return this signed statement with your proposal.

FORM 9, INDEMNITY AND HOLD HARMLESS

MANATEE COUNTY, A POLITICAL SUBDIVISION OF THE STATE OF FLORIDA

The Successful Proposer shall indemnify and hold harmless County, its officers, and employees from liabilities, damages, losses, and costs, including but not limited to reasonable attorney's fees, to the extent caused by the negligence, recklessness, or intentionally wrongful conduct of the Successful Proposer, its personnel, design professionals and other persons employed or utilized by the Successful Proposer in the performance of the Agreement, including without limitation, defects in design, or errors or omissions that result in material cost increases to County. Such indemnification shall include the payment of all valid claims, losses, and judgments of any nature whatsoever in connection therewith and the payment of all related fees and costs. County reserves the right to defend itself with its own counsel or retained counsel at Successful Proposer's expense.

Signature of Authorized Official of Propose	er:	
Title: Date:		
Project Number and /or Name:		
Insurance Agent:		
Acknowledgement:		
STATE OF		
COUNTY OF		
The foregoing instrument was acknowledge	ed before me this	day of,
20 by		[FULL LEGAL NAME],
who is		
Personally known to me		
OR		
has produced	as identification.	
Notary Signature		
Print Name		
Seal		

SECTION E ATTACHMENTS

Exhibit 1, Scope of Services

Exhibit 2, Proposal Requirements

Exhibit 3, Colony Cove Map

Exhibit 4, Colony Cove Wastewater System Evaluation Report

Exhibit 5, Colony Cove Capital Improvement Plan

Exhibit 6, Colony Cove Master Plan Study

Exhibit 7, Colony Cove Population and Water Demands

Exhibit 8, Colony Cove Condition assessment and Capacity Evaluation

Exhibit 9, Sample Agreement

EXHIBIT 1

SCOPE OF SERVICES - DESIGN CRITERIA PACKAGE

A.01 GENERAL INFORMATION AND BACKGROUND

Colony Cove is a 55+ retirement mobile home community located in Ellenton, Florida. The community is laid out with homes on the north side of US 301 and also on the south side of US 301 – where the wastewater improvements will be made. (See Exhibit 3, Colony Cove Map). Colony Cove is owned by Equity Lifestyles Properties (hereinafter referred to as ELS), who owns and maintains the potable water system.

The Colony Cove South neighborhood is served by the County's wastewater collection system. The Capital Improvement Project (CIP) is for the south side only. Currently, the County has ten lift stations that serve all of Colony Cove. Some of the lift station pumps are not meeting their firm capacity requirements based on evaluations in the Collection System Master Plan. The system is also aging and experiences infiltration from the high groundwater table. In addition, access to the infrastructure is becoming difficult and existing mains and manholes are being covered or crowded by mobile homes.

The Colony Cove South wastewater collection system replacement will be broken into three (3) phases due to funding. The intent is to complete Phase I, then continue with Phase II, and Phase III. Phase I is the Northeast Sewershed; Phase II is the Southeast Sewershed, and Phase III is the Western Sewershed. (See Exhibit 3). This solicitation is for Phase I only, with subsequent phases to be completed as soon as possible, based on funding.

It is the County's expectation to contract with a qualified firm to provide the County with the design, engineering, and construction management services for the proposed Design-Build Project, which will be constructed at the following location:

Colony Cove South Ellenton, Florida

This project is for all associated site work, architectural services, engineering design, regulatory permitting services (inclusive of Manatee County Building Department permitting), construction services and startup for Phase I under a single prime contract for a cost of the work plus design-builder's fee. This project will include generation of a Guaranteed Maximum Price (GMP) at an agreed upon stage of design completion.

The name of the project is: Colony Cove Pipeline Replacement Plan and Phase 1 Replacements

A.02 ADDITONAL INFORMATION AND BACKGROUND

A study was completed to evaluate the Colony Cove South gravity sewer collection and transmission system and included historic population and wastewater demands, conditions assessment and capacity evaluations, and sewer system analysis. These documents are herein provided as **Exhibit 4**. The wastewater collection system is made up of a gravity pipe network, lift stations and force mains.

The solution which appears to best meet the needs of the County and Colony Cove was to keep the existing Lift station 519 location for the southeastern sewershed and identify two new lift station locations for the northeastern and western sewershed lift stations. This shall be the basis of this RFP, along with the recommendations with the technical exhibits for upgrading the aging existing sewer collection system. The project shall include all components and items needed for the wastewater collection system at Colony Cove South. All system components shall be sized to meet the future demands.

Additionally, ELS is in need of replacing the potable water system due to its age and the successful Design Build firm shall be strongly encouraged to contract with the ELS to replace their aging potable water network at Colony Cove South at the same time the county wastewater collection system is being constructed.

The contact for Equity Lifestyle Properties is Jason Russo, and he can be reached at:

• 813-480-2307 Jason Russo@equitylifestyle.com

A.02 SCOPE (MAJOR OBJECTIVES)

The Design-Build team shall provide the following, which includes but are further described in sections below:

- 1. Design and construct a comprehensive replacement wastewater collection system for the Colony Cove South community in conformance with Manatee County standards that shall include every component necessary and needed for the wastewater collection system and have the collection system sized and engineered to meet the needs of the projected population.
- 2. Each proposed component to be used in the wastewater collection system shall meet or exceeds all county standards.
- 3. Wastewater collection system replacement pipes shall have service connections to each county customer.
- 4. Wastewater collection system shall be designed to tie into the Manatee County 8-inch Force Main along US 301.
- 5. Provide inspection and associated reports, testing and associated testing reports as required by Manatee County on all wastewater system components as required.
- 6. Obtain account credentials for e-Builder, which will be used as the platform for construction management and construction documentation.
- 7. Remove and dispose of all wastewater collection system components removed and not used on the project in accordance with Manatee County, State of Florida, Federal and environmental regulations and guidelines.
- 8. Provide any and all temporary electric and power needs.
- 9. Obtain Florida Department Environmental Protection (FDEP), Manatee County Building Department, and all other required permits for the proposed work to include effort, as needed, to closeout and certify such permits as complete when the project has been concluded.

- 10. Construction sequencing shall maintain existing wastewater customer needs and customer service.
- 11. Manatee County is drawing attention to the existence of rock that can be encountered at the Colony Cove work zone. The design build firm should prepare to encounter rock and have designs and construction methods to continue the work when rock is encountered.
- 12. Provide a project schedule which includes considerations for other projects ongoing. Schedule to also include equipment fabrication time, equipment ordering and delivery timeframe, and identification to key milestones for the project.
- 13. Coordination and collaboration with County staff to include visits to manufacture for any innovative or specialized components to be used.
- 14. Coordination with County operations staff for opening and closing of valves.
- 15. Include in the plans the restoration of any landscaped area which is disturbed. This can include but is not limited to trees, shrubs, bushes, mulched areas, existing driveway material used other than concrete or asphalt, decorative bricks, pavers, bollards.
- 16. Provide and install any and all software and hardware needed to communicate with county systems, remote telemetry units, (RTU) as required for wastewater management.
- 17. Provide easement and land acquisition services as needed for the project.
- 18. Provide a public outreach plan to include outreach during design and throughout construction.
- 19. By providing a bid, the design build firm affirms, agrees, concurs, accepts, and sustains there are no, and will be no unforeseen conditions which would require a Field Directive, Change Order, or any compensable time added to the agreement with the county.

Phased Deliverables (based on Standards from A.I.A. and D.B.I.A.)

Design-build team shall deliver for County review and approval: 30% Design, 60% Design Development with Outline Specifications, 90% Construction Documents with full set of Specifications and a 100% permit set. Each deliverable shall include estimated pricing until the final GMP.

A.03 GENERAL REQUIREMENTS

Professional services for design-build should include, but may not be limited to, utility, mechanical, electrical, instrumentation and controls, and structural engineering design; survey and geotechnical testing as required; necessary permits and fees; construction engineering inspection (CEI) services; startup services and training as needed.

A.04 Colony Cove Collection System Background.

See Exhibit 4 for Colony Cove Final Report.

See Exhibit 5 for Colony Cove Capital Improvement Plan.

See Exhibit 6 for Colony Cove Master Plan Study.

See Exhibit 7 for Colony Cove Population and Water Demands.

See Exhibit 8 for Colony Cove Condition assessment and Capacity Evaluation.

Site Conditions and Constraints

Colony Cove South community is an active 55 + retirement mobile home community located in Ellenton, FL. The streets are narrow, the homes are close together and close to the road. There is approximately 758 dwellings and various clubhouses, rooms, and other facilities. The maximum buildout is estimated to be 860 units, with an estimated population of 2,017. The design build firm by providing a bid, confirms they have completed a thorough investigation to the wastewater collection system, the community dwellings, locations of pipes, services lift stations, geotechnical conditions and landscaped areas, A majority of the existing wastewater collection system and sanitary services lie in the back of the properties and not within the footprint of the road. Coordination with property owners shall be mandatory when removing and disposing any infrastructure, constructing, and connecting to the new wastewater collection system.

CODES AND STANDARDS

The selected design build firm is shall follow all applicable regulatory codes and standards which govern the demolition and construction of the wastewater collection system, along with all current Manatee County Utility Standards.

Relevant regulatory codes and standards that may applicable for the design and construction of the wastewater collection system include but are not limited to:

- Chapter 403, Florida Statutes (F.S.),
- Florida Administrative Code (F.A.C)
 - o Chapter 62-4 (Permits)
 - o Chapter 62-520 (Ground Water Classes, Standards, and Exemptions)
 - o Chapter 62-550 (Drinking Water Standards, Monitoring, and Reporting)
 - o Chapter 62-555 (Permitting and Construction of Public Water Systems)
 - o Chapter 62-560 (Requirements for Public Water Systems that are out of compliance)
 - o Federal Regulations 40 CFR 141 (National Primary Drinking Water Regulations)
- National Fire Protection Association (NFPA)
- National Electric Code (NEC, NFPA 70)
- Occupational Safety and Health Act (OSHA).
- National Electrical Safety Code (NESC).
- Florida Building Code, including Local County amendments.
- Florida Building Commission (FBC), latest version where
 - applicable: o Florida Building Code: Building.
 - o Florida Building Code: Existing Building.
 - o Florida Building Code: Accessibility.
 - o Florida Building Code: Test Protocols for High-Velocity Hurricane Zones.
 - o Florida Building Code: Energy Conservation.
 - o Florida Fire Prevention Code.
 - o Florida Building Code: Fuel Gas.
 - o Florida Building Code: Mechanical.

o Florida Building Code: Plumbing.

Various other standards and codes that were not listed may apply to particular equipment. Specific equipment will have the relevant standards and codes provided in the contract specifications. Common, general standards that cover a variety of equipment that will be included in this project include:

- Underwriters' Laboratories (UL).
- American National Standards Institute (ANSI).
- National Electrical Manufacturer's Association (NEMA).
- American Society for Testing and Materials (ASTM).

A.05 PROCESS DESIGN CRITERIA

- 1. Design for the Northeastern SewerShed should be such that:
 - a. Ties into the existing system as needed.
 - b. Ties into the future Phases Southeastern and Western Sewershed with no rework as needed.
- 2. All components to be sized to meet future demand and meet all February 2020 Public Works Standards (See Exhibit 10).
- 3. All gravity mains, force mains shall be in the public Right of Way. No gravity mains or force mains shall remain or be on private property.
- 4. All Pumps and wet wells shall be designed to meet the February 2020 Public Works Standards.
- 5. Air Scouring Velocities shall meet the February 2020 Public Works Standards.
- 6. All components shall be from the county approved product list (See Exhibit 11).
- 7. Minimum Pipe flow design criteria shall meet the February 2020 Public Works Standards.
- 8. Minimum of four (4) feet distance must be maintained from the lowest invert to the bottom of the wet well.
- 9. Lowest pipe invert shall be eighteen (18) feet deep.
- 10. When designing the wastewater collection system for Phase I, consideration to a new potable watermain, services connections and backflow preventer shall be contemplated.
- 11. The February 2020 Public Works Standards shall be used exclusively for design of the wastewater collection system.

A.06 PROJECT MANAGEMENT AND SCHEDULE

Professional services for design-build should include, but may not be limited to, meeting minutes for Design and Construction activities, providing paperwork for direct material purchases, preconstruction services for pricing, creating a master project schedule for design, cost estimating, permitting, construction and startup services to include process optimization and operator training where applicable.

A.07 ESTIMATED PROJECT COMPLETION DATE

The estimated project completion for Phase I design and construction is twenty (20) months – eight (8) months for design and twelve (12) months for construction, which would include the concurrent potable water work for ELS.

A.08 ESTIMATED PROJECT COST

The County has budgeted the project design and construction cost for Phase 1 of Colony Cove at approximately \$5 million, which includes design, construction (including Sitework) and soft costs.

End of Exhibit 1

EXHIBIT 2, PROPOSAL RESPONSE

This section identifies specific information which must be contained within the Proposal response and the order in which such information should be organized. The information each Proposer provides will be used to determine those Proposers with the background, experience and capacity to perform the scope of services as stated in this RFQ and which Proposer(s) best meets the overall needs of the County. For more information on the evaluation process, refer to Section C, Evaluation of Responses.

B.01 INFORMATION TO BE SUBMITTED

The contents of each Response will be organized and arranged with tabs in the same order as listed below and with the same TAB numbers. The Response should contain sufficient detail to permit the County to conduct a meaningful evaluation. However, overly elaborate responses are not requested or desired.

B.02 RESPONSE FORMAT

TAB 1 - INTRODUCTION

Include the following in Tab 1 of the Response.

- 1. A cover page that identifies Proposer, the RFQ by title and the RFQ number.
- 2. An introductory letter/statement that describe your Response in summary form (limit 2 pages).
- 3. A table of contents.

TAB 2 – MINIMUM QUALIFICATION REQUIREMENTS

In Tab 2 submit the information and documentation requested that confirms Proposers meets the following minimum qualification requirement(s):

1. Must be registered with the State of Florida, Division of Corporations to do business in Florida.

No documentation is required. The County will verify registration.

2. Proposer and/or its subcontractor(s) must possess current, valid licenses and certifications required under Florida Statute to perform services of general contractor, engineer, and architect, as is applicable to the design and construction of the Colony Cove wastewater Collection and Transmission System.

Submit information and documentation from the issuing agency that confirms Proposer, and/or its subcontractor(s) meet the following:

- a. Certified under Section 489.119, Florida Statutes, to engage in contracting through a certified or registered general contractor or a certified or registered building contract as the qualifying agent; or
- b. Certified under Section 471.023, Florida Statutes, to practice or to offer to practice engineering; or

- c. Certified under Section 481.219, Florida Statutes, to practice or to offer to practice architecture; or
- d. Certified under Section 481.319, Florida Statutes, to practice or to offer to practice landscape architecture.
- 3. Proposer or its subcontractor have completed (which means that final pay application has been processed) a minimum of three (3) Wastewater Collection System Improvements projects consisting of a minimum of 10,000 linear feet of 8" diameter or larger pipe since 2015. The three (3) qualifying projects could have been constructed using either design-bid-build, construction manager at risk, or design-build methods, so long as the architect/engineer or the contractor for those three qualifying projects are part of the Proposer's design-build team. Provide the following information for each qualifying project.
 - a) Identify who was contracted to complete the project (Proposer or subcontractor)
 - b) Project name and location
 - c) Client/Organization name
 - d) Contact name
 - e) Contact phone
 - f) Contact email
 - g) Project dates (Start/End)
- 4. Proposer Is NOT listed on the Florida State Board of Administration, Scrutinized List of Prohibited Companies.

No documentation is required. The County will verify

5. Proposer is not on the Florida Suspended or Debarred Vendor List

No documentation is required. The County will verify

6. Proposer is not on the Federal Convicted Vendor or Excluded Parties list (SAM/EPLS)

No documentation is required. The County will verify

7. Proposer is not on the Florida Department of Transportation Contractor Suspended List

No documentation is required. The County will verify

8. If Proposer is submitting as a joint venture, it must have file the required documents with the Florida Department of Business and Professional Regulation as required by Florida Statute Section 489.119, prior to the Due Date and Time.

If Proposer is a joint venture, provide a copy of Proposer's approved filing with the Florida Department of Business and Professional Regulation. If Proposer is not a joint venture, provide a statement to that effect.

9. Proposer has no reported conflict of interests in relation to this RFQ.

Disclose the name of any officer, director or agent who is also an employee of the County. Disclose the name of any County employee who owns, directly or indirectly, any interest in the Proposer's firm or any of its branches. If no conflicts of interests are present, Proposer must submit a statement to that affect.

TAB 3 – FORMS

Provide the completed and executed Forms listed below in Tab 3.

Form 1, Acknowledgement of Addenda

Form 2, Response Signature Form

Form 3, Public Contracting and Environmental Crimes Certification

Form 4, Conflict of Interest Disclosure

Form 5, Non-Collusion Affidavit

Form 6, Truth in Negotiation Certification

Form 7, Scrutinized Company Certification

Form 8, Insurance Statement

Form 9, Indemnity and Hold Harmless

TAB 4 - TRADE SECRETS

Pursuant to Section A.24, Trade Secrets, in Tab 4 identify any trade secret being claimed. Proposer must submit purported trade secret as follows:

- 1. Trade secret material must be segregated, within the applicable TAB, from the portions of the Response that are not being declared as trade secret. NOTE: Responses cannot be designated as 'Proprietary' or 'Confidential' in their entirety.
- 2. Proposer shall cite, for each trade secret being claimed, the Florida Statute number which supports the designation.
- 3. Proposer shall offer a brief written explanation as to why information claimed as trade secret fits the cited Statute.
- 4. Proposer shall provide an additional electronic copy of its Response that redacts all designated trade secrets.

TAB 5 - PROPOSER STATEMENT OF ORGANIZATION

In Tab 5, provide information and documentation on Proposer as follows:

- 1. Legal contracting name including any dba.
- 2. State of organization or incorporation.
- Ownership structure of Proposer's company.
 (e.g., Sole Proprietorship, Partnership, Limited Liability Corporation, Corporation)

- 4. Federal Identification Number.
- 5. A fully completed (signed and dated) copy of Proposer's W-9.
- 6. Contact information for Proposer's corporate headquarters and local office (if different) NOTE: local is defined as Manatee, DeSoto, Hardee, Hillsborough, Pinellas or Sarasota counties.
 - i. Address
 - ii. County, State, Zip
 - iii. Phone
 - iv. Number of years at this location
- 7. List of officers, owners and/or partners, or managers of the firm. Include names, addresses, email addresses, and phone numbers.
- 8. Provide supporting documentation from the certifying agent indicating Proposer is a certified Minority-owned Business Enterprise, if applicable.
- 9. Contact information for Proposer's primary and secondary representatives during this RFQ process to include the following information:
 - i. Name
 - ii. Phone
 - iii. E-mail
 - iv. Mailing Address
 - v. County, State, Zip
- 10. Provide a brief summary regarding any prior or pending litigation, either civil or criminal, involving a governmental agency or which may affect the performance of the services to be rendered herein, in which the Proposer, any of its partners, employees or subcontractors is or has been involved within the last three years.
- 11. Provide details of any ownership changes to Proposer's organization in the past three years or changes anticipated within six months of the Due Date and Time (e.g., mergers, acquisitions, changes in executive leadership).

TAB 6 – RESPONDENT AND TEAM'S EXPERIENCE (Limit 20 pages)

In Tab 6, provide details of Proposer and its team's experience to include the following:

- 1. Provide a summary of Proposer's background, size and years in business.
- 2. Describe Proposer's experience in design-build projects for other government agencies, particularly those within Florida.
- 3. Provide Proposer's years of experience in design-build projects for wastewater collection and transmission systems.
- 4. Identify and include information regarding experience and qualifications of Proposer's key staff to be assigned to the services. Include a resume for each with the name of the firm(s) for their current and previous employers, their full names, professional credentials (e.g., certifications and/or licenses), and roles and duties which the individuals will provide to the County. Include the address of their current primary office location, email address and phone number.
- 5. Identify the design-professional (architect or engineer) to provide services for this project, if other than Proposer, and include details of their experience with design-build projects for waste water collection and transmission systems.
- 6. Identify the general contractor to provide services for this project, if other than

- Proposer, and include details of their experience with design-build projects for waste water collection and transmission systems.
- 7. Identify any proposed sub-contractors to accomplish the work. Include the company name, the name of the individual(s) to be assigned, and an overview of their experience and qualifications applicable to their role in the provision of design-build services for the County.
- 8. Describe any significant or unique accomplishments, recognition, or awards received by Proposer, its key personnel, or its subcontractors for previous similar services.
- 9. Provide up to five client references for design-build work performed by Proposer, who are agreeable to responding to an inquiry by the County. References should include the following information:
 - a. Client name
 - b. Client address
 - c. Client contact name
 - d. Client contact phone and fax numbers
 - e. Client contact email address
 - f. Brief description of work (1-2 sentences)
 - g. Performance period (start/end dates)
 - h. Total dollar value of contract

TAB 7 – APPROACH (Limit 14 pages)

In Tab 7, provide Proposer's project approach to include the following:

- 1. A narrative of the project approach and an explanation of how this approach meets County objectives and requirements as specified in this RFQ.
- 2. An explanation of Proposer's technical ability to perform all facets of the scope of services defined in Exhibit 1. If more than one Proposer is jointly filing a Response, details must be provided to clearly demonstrate individual roles and responsibility for all components of the project.
- 3. Details of implementation plan and schedule. Provide an implementation schedule for each component of services (e.g., design, demolition, construction), that also encompasses any planned work for ELS. NOTE: Proposer must commit to a timetable of no more than 20 months for substantial completion of the project.
- 4. Provide a narrative of the methodology for engaging with County representatives in-the-course of performing the duties.
- 5. Proposer shall thoroughly explain:
 - a. Its accessibility in the areas of availability for meetings, general communications, coordination, and supervision
 - b. How Proposer physically plans on attending pre-scheduled meetings
 - c. How Proposer plans on ensuring accessibility and availability during the term of the Agreement
- 6. Proposer's Risk Management and Safety Plan that includes a list of risks related to the provision of services and Proposer's proposed mitigation procedures for each item.
- 7. Include a detailed description of the Proposer's safety plan to control the

- environment of the work site during on site construction.
- 8. Provide sample reports Proposer has previously used on other design-build projects.
- 9. Proposers are encouraged to propose the use of as many environmentally preferable, sustainable, 'green' products, materials and supplies to promote a safe and healthy environment. Submit a summary of Proposer's environmental sustainability initiatives and any products, materials or supplies that are proposed for the County's work that have documented evidence of reducing adverse effects on the environment.
- 10. Provide a statement on company letterhead and signed by an authorized official of Proposer attesting to its commitment to meet the County's time and budget requirements for all assigned work.
- 11. Submit any additional information not previously requested which Proposer believes would assist County in the evaluation of Proposer's approach to provide the required services.

TAB 8 - ORGANIZATIONAL STRUCTURE AND CAPACITY (Limit 12 pages)

In Tab 8, provide Proposer's project approach to include the following:

- 1. Identify whether or not the Proposer is a certified minority business enterprise and include a copy of the applicable document from the certifying agency.
- 2. Submit details of Proposer's staffing resources, at the location that will provide services to the County as well as corporately; by discipline and the number of personnel within each discipline.
- 3. Detail the location of the managing office and what plans will be adopted to ensure County citizens receive consideration for employment; and suppliers located within the County will be used for the acquisition of goods and services needed to perform the scope of services.
- 4. If Proposer's staffing resources includes sub-consultants, submit the name of the firm(s) who will perform each discipline. If more than one firm is listed for a discipline, then label which firm is the primary firm for that discipline. Firms may perform more than one discipline.
- 5. Submit an organizational diagram clearly identifying key personnel as well as other staffing resources who are designated to provide services to the County. For each individual in the organization diagram, include each individual's name, title, firm and indicate their functional relationship to each other.
- 6. If Proposer is teaming with other entities to provide the required goods and services, detail any prior similar work any two or more team members have jointly performed.
- 7. If a joint venture is proposed, provide an affidavit attesting to the formulation of the joint venture and provide proof of incorporation as a joint venture or a copy of the formal joint venture agreement between all joint venture parties, indicating their respective roles, responsibilities, and levels of participation in the project.
- 8. An explanation, in general terms, of Proposers' financial capacity to perform the scope of services. If Proposer is jointly filing a Response with other entities, details must be provided to demonstrate financial capacity of each entity.
- 9. Provide a statement on company letterhead and signed by a company official authorizing a County auditor and/or financial analysts access to your financial

records, including all records prepared by an independent firm, or the financial records of other entities for which you have ownership interest. Such access will occur at the primary location of the Proposer, or such other location as may be agreed, for the purposes of verifying financial representations, and/or to review and assess the historical and current financial capacity of Proposer's business entity and its expected ability to meet ongoing financial obligations related to the required services, if awarded a contract. If an audit is conducted, the County's audit and/or financial analysts will report their findings in a summary report to the Procurement Official, which will be placed in the Response files for subsequent use, review, and discussions during evaluations.

- 10. Disclose any ownership interest in other entities proposed for services. This ownership disclosure includes ownership by the Proposer through a parent, subsidiary or holding company or any other form of business entity. Submit entity names and the percent of ownership for each.
- 11. Detail Proposer and any subcontractor's current workloads and any projected changes to the workload within the next six months.
- 12. Provide a list of construction, design or engineering projects that have been awarded to the Proposer and any of their subcontractors by Manatee County in the past two years since January 2020. Include the following information for each:
 - i. Name of the project.
 - ii. Date of award.
 - iii. Dollar value of the design work.
- 13. Provide details of Proposer's capacity to bond the project. Include a letter of intent form Proposer's bonding company which confirms Proposer's bonding capacity.
- 14. Submit any additional information not previously requested which Proposer believes would assist County in the evaluation of Proposer's capacity to provide the required services.

TAB 9 - SIMILAR COMPLETED PROJECTS (Limit 10 pages)

Provide a list of up to five design-build projects, particularly those for wastewater collection and transmission systems, which Proposer has successfully completed since 2010. At least one project should be one that the proposer's design-build team has completed together. Include the following information:

- a. Organization/Owner name
- b. Address (County/State)
- c. Project date (Start/End)
- d. Proposer's role in the project (e.g., prime/lead, sub)
- e. Scope of work (Brief description 1-2 sentences)
- f. Total project costs

NOTE: Representative photographs and exhibits supporting the above projects are permitted as an attachment to this section.

END OF EXHIBIT 2

EXHIBIT 3, COLONY COVE MAP



EXHIBIT 4, COLONY COVE WASTEWATER SYSTEM EVALUATION REPORT

Manatee County

Colony Cove Wastewater Sewer System Evaluation Final Report

Prepared for:

Manatee County

1022 26th Avenue East, Bradenton, FL 34208



© Kimley-Horn and Associates, Inc. CA 00000696 March 2021 St. Petersburg, Florida 148400051



Final Report

Manatee County Colony Cove Wastewater Sewer System Evaluation Final Report

Prepared for:

Manatee County 1022 26th Avenue E Bradenton, FL 34208-3926 Project # 6005685

Prepared by:

Kimley-Horn and Associates, Inc. 100 Second Avenue South, Suite 105N St. Petersburg, FL 33701

Heather M. Ripley, P.E. FL #88329

© Kimley-Horn and Associates, Inc. CA 00000696 March 2021 St. Petersburg, Florida 148400051

This document, together with the concepts and designs presented herein, as an instrument of service, is intended only for the specific purposes and client for which it was prepared. Reuse of and improper reliance on this document without written authorization and adaptation by Kimley-Horn and Associates, Inc. shall be without liability to Kimley-Horn and Associates, Inc.

TABLE OF CONTENTS

I.	Introduction	<u>Page</u> - 4 -
II.	Data Collection	- 4 -
III.	Historic Population	- 6 -
IV.	Future Growth Projections	- 6 -
V.	Wastewater Usage	- 8 -
VI.	Projected Wastewater Flows	- 10 -
VII.	System Inventory	- 10 -
VIII.	Condition Assessment	- 11 -
IX.	Lift Station No. 517 (Colony Cove 1)	- 12 -
Χ.	Lift Station No. 518 (Colony Cove 2)	- 14 -
XI.	Lift Station No. 519 (Colony Cove 3)	- 15 -
XII.	Lift Station No. 520 (Colony Cove 4)	- 17 -
XIII.	Lift Station No. 521 (Colony Cove 5)	- 19 -
XIV.	Capacity Evaluation	- 21 -
XV.	Existing System Hydraulic Evaluation	- 22 -
XVI.	Projected 5-Year System Hydraulic Evaluation	- 23 -
XVII.	Projected 10-Year System Hydraulic Evaluation	- 24 -
XVIII.	System Optimization	- 26 -
XIX.	Recommendations	- 30 -
APPI	ENDIX A	- 32 -
APPI	ENDIX B	- 34 -

LIST OF FIGURES

		Page
Figure 1:	Existing Sewer System with Rehabilitation and Replacements	- 5 -
Figure 2:	Land Use Map	- 7 -
Figure 3: Flow	Lift Station 520 Pump Curve with Design Point and March 2020 Average I	Daily - 9 -
Figure 4:	Overview of Lift Station No. 517 (Colony Cove 1)	- 12 -
Figure 5:	Overview of Lift Station No. 518 (Colony Cove 2)	- 14 -
Figure 6:	Overview of Lift Station No. 519 (Colony Cove 3)	- 16 -
Figure 7:	Overview of Lift Station No. 520 (Colony Cove 4)	- 17 -
Figure 8:	Overview of Lift Station No. 521 (Colony Cove 5)	- 20 -
Figure 9:	Colony Cove South Area Wastewater Flow Schematic	- 21 -
Figure 10:	Existing System Modeled Velocities and Flow Capacities	- 23 -
Figure 11:	Future 2025 System Modeled Velocities and Flow Capacities	- 24 -
Figure 12:	Future 2035 System Modeled Velocities and Flow Capacities	- 25 -
Figure 13:	Optimization Option 1, Lift Station Nos. 517, 519 and 520	- 27 -
Figure 14:	Optimization Option 2, Lift Station Nos. 517, 519 and 521	- 28 -
Figure 15:	Optimization Option 3, Lift Station No. 517 and a New Lift Station	- 29 -
Figure 16:	Potential Locations for Three Lift Station Sites	- 30 -
Figure 17:	Recommended Colony Cove South Sewer System	- 31 -

LIST OF TABLES

		<u>Page</u>
Table 1:	Population and Projections	- 8 -
Table 2:	Existing Water and Wastewater Average Demands and Usage	- 8 -
Table 3:	2019 Lift Station SCADA Average Flows, Runtimes and Calculated Fl	lows - 9 -
Table 4:	Existing and Projected Wastewater Usage	- 10 -
Table 5:	Lift Station Scoring and Ranking	- 11 -
Table 6:	Lift Station No. 517 Condition Deficiencies and Scoring	- 13 -
Table 7:	Lift Station No. 517 Discrepancies in Comparison with County Standa	ards - 13 -
Table 8:	Lift Station No. 518 Condition Deficiencies and Scoring	- 14 -
Table 9:	Lift Station No. 518 Discrepancies in Comparison with County Standa	ards - 15 -
Table 10:	Lift Station No. 519 Condition Deficiencies and Scoring	- 16 -
Table 11:	Lift Station No. 519 Discrepancies in Comparison with County Standa	ards - 17 -
Table 12:	Lift Station No. 520 Condition Deficiencies and Scoring	- 18 -
Table 13:	Lift Station No. 520 Discrepancies in Comparison with County Standa	ards - 19 -
Table 14:	Lift Station No. 521 Discrepancies in Comparison with County Standa	ards - 20 -
Table 15:	Capacity Evaluation Scoring and Evaluation Comparison Ranking	- 22 -

I. <u>Introduction</u>

In accordance with Work Assignment No. 25 under Agreement No. 17-0523JE (Work Assignment), Kimley-Horn and Associates, Inc. (Kimley-Horn) has been authorized by Manatee County (County) to evaluate the Colony Cove south gravity sewer collection and transmission system. Colony Cove is a manufactured home community east of I-75 and the south gravity sewer is south of US 301. The evaluation will determine the current deficiencies and necessary improvements for the area.

Work Assignment No. 25 includes four tasks:

- 1. Kickoff Meeting and Subconsultant Coordination
- 2. Data Collection, Historic Population and Wastewater Demands or Usage
- 3. Condition Assessment and Capacity Evaluation
- 4. Sewer System Analysis

This Final Report has been created to document the work associated with Task 2 through 4. The Report includes a summary of the data collection, a sewer system mapping, a condition assessment and Capacity Evaluation and an analysis of the sewer system.

II. <u>Data Collection</u>

Kimley-Horn acquired from the County corresponding records and data for the Colony Cove south area. Service records and inspection reports were provided by the County from the last 10 years. Kimley-Horn compiled the information and represented the work in a map of the sewer system. The map is shown in **Figure 1** and identifies the existing infrastructure along with the completed repairs and rehabilitations as of the end of 2019.

The County provided historical consumption records from January to December 2019. The records were pulled for the three master water meters that serve the south side of Colony Cove, Meter Nos. 65363, 65364, and 65366.

There are five wastewater lift stations that serve the Colony Cove south area, Lift Station Nos. 517, 518, 519, 520 and 521, or Colony Cove Lift Stations 1 through 5, respectively. Kimley-Horn extracted historical 2019 pump run-times and wastewater flows from the County's Supervisory Control and Data Acquisition (SCADA) system. The SCADA did not record flows during 2019 for Lift Station 521 (Colony Cove 5). The County provided pump curves and design points for all five lift stations.



Figure 1: Existing Sewer System with Rehabilitation and Replacements

III. <u>Historic Population</u>

The south area of Colony Cove consists of five parcels with a total of approximately 182 acres. The County's Land Use Code, Property Appraiser and Geographical Information System (GIS) parcel data was used to determine the number of parcels, land use type and the number of dwelling units.

Manatee County generated a Colony Cove South Sewer System Alternatives Technical Memorandum in 2018 (2018 Alternatives Memo). The Alternatives Memo defined the existing number of mobile homes to be 858.

In addition to using the County's data, ESRI American Community Survey (ACS) Population 2013-2017 Report (ESRI ACS) was utilized and estimated 758 dwelling units for the Colony Cove south area. The existing dwelling units in the Colony Cove south area were determined by using the average of the three sources, the County's Property Appraisal, the 2018 Alternatives Memo and ESRI ACS. Based on this average calculation, the estimated number of existing dwelling units is 823.

The May 2018 North County Wastewater Collection System Master Plan Update (North County Master Plan), developed by Carollo, was used to establish a baseline capita per dwelling unit of 2.34 people per dwelling unit for the North County and herein for the Colony Cove south area. Further, the estimated population in this area is approximately 1,926 people.

IV. Future Growth Projections

Building upon the methodology and sources used to estimate existing populations, future build-out population was estimated using the same sources and the County's Comprehensive Plan and Land Development Code. According to the Land Development Code, parcels defined as Mobile Home Parks have a maximum density of 6 dwelling units per acre. Therefore, the maximum buildout of the two mobile home parcels is estimated to be 860 units. The other residential parcel within the southern area of Colony Cove is defined as a two or more houses parcel and using GIS and aerial information, this parcel has 2 homes existing and has therefore reached maximum build out. The total buildout population of the area is estimated to be approximately 862 dwelling units. The map of the area with the Land Use classifications is shown in **Figure 2**.



Figure 2: Land Use Map

The majority of the Colony Cove south area is built out and is anticipated to only increase in dwelling units as infill over the 10-year study period. To evaluate the sewer system at buildout, it is assumed the area will reach max density in 2030. The steady growth rate is estimated to be 3.58 dwelling units per year. This rate of growth was used to determine the 5-year and 10-year projected population. **Table 1** provides the existing population with future growth and projections for the Colony Cove south area.

Table 1: Population and Projections

Year	Total Dwelling Units	Projected Growth	Estimated Population
2019	823		1,926
2025	844	21	1,975
2030	862	18	2,017

V. <u>Wastewater Usage</u>

To estimate the existing wastewater usage, the County provided 2019 water consumption reports for the five meters in the southern area of Colony Cove. These meters were used to determine the average water demands in the area and to estimate the existing wastewater usage.

Based on the area's meters, the 2019 average daily water demand was calculated to be approximately 115,507 gallons per day (gpd). This existing water demand is estimated to be approximately 60 gallons per capita day (gpcd). Per the County's Comprehensive Plan Policy 9.5.1.1, for potable water, the Level of Service (LOS) goal is 65 gpcd for all residential users and for wastewater, the LOS required for the North Wastewater Treatment Plant is defined to be 80 gpcd.

Estimating the wastewater flow per capita based on the ratio of LOS and the historical potable water flow per capita of 60 gpcd, the Colony Cove southern area's historical wastewater flow usage per capita is approximately 74 gpcd. The existing water and wastewater average flows, flows per capita and flows per connection are summarized in **Table 2**.

Table 2: Existing Water and Wastewater Average Demands and Usage

2019 Average	2019 Calculated	Estimated	Wastewater Usage
Water Demand	Water Per	Wastewater Flow	Per Connection
(gpd)	Person (gpcd)	per Person (gpcd)	(gpd/DU)
115,507	60	74	173

As described in Section I, Data Collection, the lift station's 2019 SCADA flow data, runtime data and pump design points were used to estimate and compare the annual average daily wastewater usage.

The lift station's design points were provided by the County and compared with their manufactured pump curves. **Figure 3** shows Lift Station 520's (Colony Cove 4) design point plotted below the curve. Therefore, Kimley-Horn requested additional information for this station, and the County provided recent flow data from a Derived Flow Report for March 2020. The data was used to calculate current average daily flows. The March 2020 average daily flow was graphed on the pump curve. This flow data better reflected the station's pump curves and was used in place of the previously provided design point at Lift Station 520.

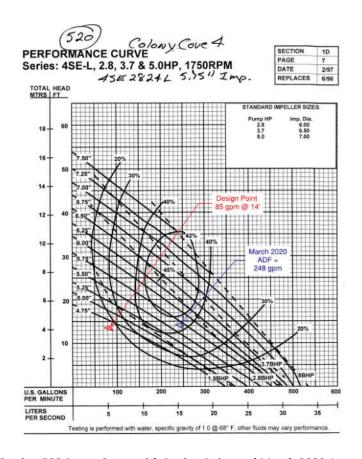


Figure 3: Lift Station 520 Pump Curve with Design Point and March 2020 Average Daily Flow

The run time data and calculated flows were compared with the previously collected SCADA flow data at the stations with the available data. The SCADA average daily flow (ADF) data, runtimes and calculated flows are summarized in **Table 3.**

Table 3: 2019 Lift Station SCADA Average Flows, Runtimes and Calculated Flows

Lift Station Number	SCADA Average Daily Flow (gpd)	Pump Number	Calculated Average Daily Flow based on Run Times (gpd)
517 (1)	29 620	1	29,100
317 (1)	38,620	2	33,000
F10 (2)	12.560	1	16,500
518 (2)	13,560	2	10,300
F10 (2)	F6 260	1	63,200
519 (3)	56,260	2	74,000
F20 (4)	27.720	1	18,100
520 (4) 27,720		2	14,300
F24 /F)(1)	NI/A	1	560
521 (5) ⁽¹⁾	N/A	2	1,280

Note:

(1) Average Day Flows for Historical SCADA at Lift Station 521, Colony Cove 5, was not available.

Comparing the SCADA ADF and the calculated ADF at the stations, with recorded SCADA flows, the flows are on average less than 20% difference for Lift Station Nos. 517 through 519. Since the SCADA ADF was not available, the calculated ADF for Lift Station 521 will be used for historical data representation. Pump No. 2 was calculated to have a higher flow than Pump No. 1, and to be conservative, Pump 2 was used to estimate the historic 2019 average daily flow. Using the SCADA data, the estimated 2019 wastewater usage in the southern area of Colony Cove is approximately 137,450 gpd which equates to 71 gpcd.

VI. Projected Wastewater Flows

For future wastewater flow projections, a LOS of 80 gpcd was used to be consistent with the County's Comprehensive Plan. This higher LOS would be considered a conservative factor based on the historical estimate.

The population projections defined in Section IV, Future Growth Projections, was utilized along with the future LOS to determine the projected flows anticipated for the southern area of Colony Cove.

Table 4 provides a summary of the future estimated populations and flows.

Table 4: Existing and Projected Wastewater Usage
--

Year	Population Estimate	Estimated Wastewater Usage (gpd)
2019	1,926	142,524
2025	1,975	158,000
2030	2,017	161,360

VII. System Inventory

To compile an inventory of the existing Colony Cove south sewer system, Kimley-Horn acquired the following information from the County:

- The following record drawings provided partial information on Lift Station Nos. 517, 519, 520, and 521. No record drawings were provided for Lift Station 518.
 - o Paradise Harbor Mobile Home Park Phase 1 (1971)
 - o Mobile Home Park Expansion Phase 2 (1974)
 - Colony Cove 1 Phase 1 Gravity Sewer Rehabilitation (2015), Sheet Nos. 4 thru
 7 of 10
 - o Colony Cove 1 Phase 2 Sanitary Sewer (Gravity) Rehabilitation (2017)
- Run time flow reports for March 2020
- Manufacturer pump curves
- County maintained lift station information spreadsheet the spreadsheet lists lift station components provided at the time of the installation. The spreadsheet is updated and maintained by County operations staff.

On March 26, 2020, Kimley-Horn met with the County to visually assess the Colony Cove south lift stations and to conduct drawdown testing. Due to Lift Station 521 missing a flange coupling, a pressure gauge hook-up was not available. Testing was completed on April 22, 2020. The site assessments included acquiring data and collecting field measurements of the layout and components of the lift stations.

VIII. Condition Assessment

In addition to gathering data for the asset inventory, the lift station site evaluations included performing visual condition assessments and drawdown testing. The drawdown testing was completed to evaluate each pump's performance. To better assess and compare the quality of each lift station, the lift station components were compared with the Manatee County Public Works Standards, dated 11/2019 (County Standards).

The lift station assessments were compared to each other by a deficiency ranking system. The ranking system was developed in partnership with County operations staff. The deficiencies were categorized based on the following criteria, ordered and weighted in priority, the higher the weight, the more important the deficiency is.

- Safety (Weight=8)
- Hydraulics (Weight=7)
- DEP Standards Uniformity (Weight=6)
- Inflow and Infiltration or Structural (Weight=5)
- Functionality (Weight=4)
- Operations and Maintenance Accessibility (Weight=3)
- Aesthetics (Weight=2)
- Service Life (Weight=1)

In addition to the above criteria, the lift stations were rated on conformance with County Standards. The ranking system and governing weights are defined in **Appendix A**. For each lift station, the ratings were compiled and compared with the other lift stations. This resulted in the total score seen in **Table 5**.

Table 5: Lift Station Scoring and Ranking

Lift Station No.	Condition Deficiency Score	Standards Discrepancy Score	Condition Assessment Score	Condition Assessment Ranking - Best (1) to Worst (5)
517 (CC 1)	20	34	54	3
518 (CC 2)	11	61	72	5
519 (CC 3)	12	28	40	2
520 (CC 4)	21	41	62	4
521 (CC 5)	0	29	29	1

Compiling the results of the lift station assessments and comparing all the lift station sites in the Colony Cove south area, Lift Station 521 (Colony Cove 5) was found to be in the best condition and in closest conformance with County Standards. This station was rehabilitated in 2019. The lowest ranked station was Lift Station 518 (Colony Cove 2).

Below is the documentation summarizing the lift station evaluation and deficiencies based on the visual assessment, drawdown testing, and the County Standards. **Appendix B** includes photo documentation of the condition issues found during the site visits.

IX. <u>Lift Station No. 517 (Colony Cove 1)</u>

Lift Station 517 is a duplex submersible station located southeast of Amelo Avenue that was constructed in 1973. The 6-foot diameter wet well collects wastewater from the gravity sewers in the west gravity basin of Colony Cove. The wastewater is pumped through a 4-inch force main, which ties into an 8-inch force main on US 301. An overview of Lift Station No. 517 is shown in **Figure 4**.



Figure 4: Overview of Lift Station No. 517 (Colony Cove 1)

Drawdown testing was performed on each pump at this lift station. Manatee County provided the design point for Lift Station No. 517 pumps to be 230 gallons per minute (gpm) at 26.2 feet (ft). Averaging the flows for each pump during the March 26, 2020 testing, Pump 1 performed at 57% of its design flow rate and Pump 2 performed at 61% of its design flow rate.

Lift Station 517, Colony Cove 1, was found to have the five condition deficiencies summarized in **Table 6**.

Table 6: Lift Station No. 517 Condition Deficiencies and Scoring

Number	nber Description	
1	Wet well and valve vault tops are at different elevations and concrete is sloped between. Concrete slope is cracked and missing sections	8
2	Valve piping cross is not coated and is corroded	1
3	Valve handwheels are corroding	8
4	Check valves have deteriorated coating, exposing and corroding metal	1
5	Fence is bent in sections and the gate latch doesn't work properly	2
Total Deficiency Score		

When the lift station is compared with the County Standards, nine discrepancies were identified on site. These items are specifically listed in **Table 7.**

Table 7: Lift Station No. 517 Discrepancies in Comparison with County Standards

Number	Description Description	
1	No driveway	3
2	White plastic fencing with a single gate and no lock	2
3	Wet well needs interior and exterior coatings	1
4	Wet well incoming sewer terminates on the side, not across from pumps	7
5	Pumps are different models	7
6	Valves are located below grade	8
7	Valve cross piping is not coated	1
8	Valve vault needs interior and exterior coatings	1
9	Valve vault hatch is steel and doesn't hinge open at 90°	4
Total Deficiency Score		

X. <u>Lift Station No. 518 (Colony Cove 2)</u>

Lift Station 518 is a duplex submersible station located west of Edgewater Avenue. The 4-foot diameter wet well collects wastewater from the gravity sewers in the central gravity basin of Colony Cove. The wastewater is pumped through a 3-inch force main to a manhole located at the southeast corner of Don Helder Avenue. An overview of Lift Station 518 is shown in **Figure 5.**



Figure 5: Overview of Lift Station No. 518 (Colony Cove 2)

Drawdown testing was performed on each pump at this lift station. Manatee County provided the design point for Lift Station 518 pumps to be 215 gpm at 20.5 ft. Averaging the flows for each pump during the March 26, 2020 testing, Pump 1 performed at 67% of its design flow rate and Pump 2 performed at 79% of its design flow rate.

Lift Station 518, Colony Cove 2, had three condition issues that are summarized in **Table 8.**

Table 8: Lift Station No. 518 Condition Deficiencies and Scoring

Number	Number Description	
1	Exposed and corroding rebar studs on top of wet well and valve vault	
2	Panel has peeling paint	2
3	3 Valve handwheels are broken	
	Total Deficiency Score	

When the lift station is compared with the County Standards, 15 discrepancies exist at the site including the pumps, wet well, and valves. These items are specifically listed in **Table 9**.

Table 9: Lift Station No. 518 Discrepancies in Comparison with County Standards

Number	Description	Deficiency Weight
1	No driveway	3
2	No fencing, gate or lock	6
3	No water service	8
4	Single phase electrical service	3
5	Wet well inside diameter is 4 foot	3
6	Sewer invert is less than 4 feet to the bottom of the wet well	4
7	Wet well needs interior and exterior coatings	1
8	Pumps are different manufacturers	7
9	Pump rails are T-rails	3
10	Discharge forcemain and valve assembly piping is PVC (1)	0
11	Valves are located below grade	8
12	Valve vault needs interior and exterior coatings	1
13	Valves are brass	3
14	Check valves do not have weighted arms	7
15	Pump-out connection is a PVC elbow	4
Total Deficiency Score		61

Note:

XI. <u>Lift Station No. 519 (Colony Cove 3)</u>

Lift Station 519 is a duplex submersible station located west of Bayshore Drive that was constructed in 1973. The 6-foot diameter wet well collects wastewater from the gravity sewers in the east gravity basin of Colony Cove. The wastewater is pumped through a 4-inch force main, which ties into an 8-inch force main on US 301. An overview of Lift Station 519 is shown in **Figure 6**.

⁽¹⁾ PVC piping is not in accordance with Manatee County Standards. However, it does not fall into other scoring categories and is scored as zero (0).



Figure 6: Overview of Lift Station No. 519 (Colony Cove 3)

Drawdown testing was performed on each pump at this lift station. Manatee County provided the design point for Lift Station No. 519 pumps to be 160 gpm at 28 ft. Averaging the flows for each pump during the March 26, 2020 testing, Pump 1 performed at 52% of its design flow rate and Pump 2 performed at 91% of its design flow rate.

Lift Station 519, Colony Cove 3, was found to have three condition issues at the site. The identified deficiencies are summarized in **Table 10**.

Table 10: Lift Station No. 519 Condition Deficiencies and Scoring

Number	Description	Deficiency Weight
1	Asphalt driveway is spalling	8
2	Fencing has cracked panels	2
3	Water service valves are corroded	8
Total Deficiency Score		12

When the lift station is compared with the newest County Standards, seven discrepancies exist on site. These items are specifically listed in **Table 11**.

Table 11: Lift Station No. 519 Discrepancies in Comparison with County Standards

Number	Description	Deficiency Weight
1	Plastic white fence with a single swing gate and no lock	3
2	No dedicated site lighting	8
3	Wet well has a paneled liner and needs exterior coating	1
4	Wet well incoming sewer terminates on the side	7
5	Discharge forcemain piping is PVC (1)	0
6	Valves are located below grade	8
7	Valve vault needs interior and exterior coatings	1
Total Deficiency Score		28

Note:

XII. <u>Lift Station No. 520 (Colony Cove 4)</u>

Lift Station 520 is a duplex submersible station located southwest of Colony Drive that was constructed in 1973. The station is located adjacent to a marsh ditch. The 6-foot diameter wet well collects wastewater from the gravity sewers in the northeast gravity basin of Colony Cove. The wastewater is pumped through a 3-inch force main to a manhole located west of Hillcrest Lane. An overview of Lift Station 520 is shown in **Figure 7**.



Figure 7: Overview of Lift Station No. 520 (Colony Cove 4)

⁽¹⁾ PVC piping is not in accordance with Manatee County Standards. However, it does not fall into other scoring categories and is scored as zero (0).

Drawdown testing was performed on each pump at this lift station. Manatee County provided the design point for Lift Station 520 pumps to be 85 gpm at 14 ft. However, the provided design point plotted below the provided pump curve. At the request of Kimley-Horn, the County provided average day flow readings from the month of March 2020. This data was used to estimate existing average daily flows from the station. Plotting this flow on the stations pump curve, the design point is 248 gpm at 14.5 ft. Averaging the flows for each pump during the March 26, 2020 testing, Pump 1 performed at 75% of its estimate average flow rate and Pump 2 performed at 55% of its estimated average flow rate.

Lift Station 520, Colony Cove 4, was found to have five condition issues at the site, the wet well and valve vault. The identified deficiencies are summarized in **Table 12**.

Table 12: Lift Station No. 520 Condition Deficiencies and Scoring

Number	Description	Deficiency Weight
1	Fencing is cracked	2
2	Wet well wall is exposed on one side and has 2.25 feet from the top of the wet well to the ground	8
3	Exposed and corroding rebar studs on top of wet well and valve vault	1
4	Valve vault is cracked below grade and has water seepage	5
5	Valve vault has concrete patching on its interior	5
	Total Deficiency Score	21

When the lift station is compared with the newest County Standards, 11 discrepancies exist on site, in the wet well and at the valve assembly. These items are summarized in **Table 13**.

Table 13: Lift Station No. 520 Discrepancies in Comparison with County Standards

Number	Description			
1	No driveway	3		
2	Partial white plastic fencing, no gate or lock	6		
3	No dedicated site lighting	8		
4	Wet well needs interior and exterior coatings	1		
5	Pump rails are T-rails	3		
6	Discharge force main piping is PVC (1)	0		
7	Valves are located below grade	8		
8	Valve vault needs interior and exterior coatings	1		
9	Valves are brass	3		
10	Check valves do not have weighted arms	7		
11	Valves need coatings	1		
	Total Deficiency Score	41		

Note:

XIII. <u>Lift Station No. 521 (Colony Cove 5)</u>

Lift Station 521 is a duplex submersible station located southwest of Colony Drive that was constructed in 1973 and rehabbed in 2019. The 6-foot diameter wet well collects wastewater from the gravity sewers in the north central gravity basin of Colony Cove. The wastewater is pumped through a 4-inch force main to a manhole located south of Brookwood Drive. An overview of Lift Station 521 is shown in **Figure 8**.

⁽¹⁾ PVC piping is not in accordance with Manatee County Standards. However, it does not fall into other scoring categories and is scored as zero (0).



Figure 8: Overview of Lift Station No. 521 (Colony Cove 5)

Drawdown testing was performed on each pump at this lift station on March 26, 2020. However, a flange was missing to connect the pressure gauge to. Therefore, additional testing occurred on April 22, 2020. Manatee County provided the design point for Lift Station 521 pumps to be 100 gpm at 13.4 ft. Averaging the flows for each pump during the March 26, 2020 testing, Pump 1 performed at 43% above its design flow rate and Pump 2 performed 50% above its design flow rate. Averaging the flows for each pump during the April 22, 2020 testing, Pump 1 performed at 47% above its design flow rate and Pump 2 performed 58% above its design flow rate. Since operation of the pumps above the design flows by this high of a percentage is not likely, the design flow rate is incorrect. Using the information gathered by the draw down tests, flow rates, and the provided pump curves, the capacity of the pumps is estimated to be approximately 180 gpm at 18 ft.

Lift Station 521, Colony Cove 5, was not found to have any condition issues at the site. However, when the lift station is compared with the County Standards, six discrepancies exist at the site and valve assembly. These items are summarized in **Table 14**.

Table 14: Lift Station No. 521 Discrepancies in Comparison with County Standards

Number	r Description			
1	No driveway	3		
2	No fencing, no gate and no lock	6		
3	No water service	8		
4	Single phase electrical service	3		
5	Valves are located below grade	8		
6	Valve vault needs interior coatings	1		
	Total Deficiency Score	29		

XIV. Capacity Evaluation

To evaluate the hydraulic capacity of the Colony Cove south area, the County's North County Final Master Plan Model (Model) was used. The Model has the area's pressure system along with manholes that connect one lift station to another. The Model consists of dry weather flow (DWF) and wet weather flow (WWF) scenarios. Task 2 of this project, documented in Technical Memo 1, defined the existing, 5-year and 10-year wastewater flows that were used in the Model to analyze the hydraulics.

The following County Standards were used for the hydraulic evaluation pertaining to the gravity sewer and force main design:

Gravity Sewer

- o Minimum velocity of 2.0 feet per second (fps) and a maximum velocity of 10.0 fps
- o Maximum flow depths for peak design flow rates shall not exceed 80% pipe inside diameter

• Sewer Force Main

- o Minimum velocities of 2.0 fps and a maximum velocity of 6.0 fps at peak-hour flow conditions
- o Maximum Hazen-William's Roughness coefficient of 120

The Model was updated based on historical data, flow projections, and the roughness coefficient of the force mains were changed to reflect the County Standards. Since the future flow projections were developed for the whole area, and not for each lift station, the percent contributing from each lift station was based on the historical flow breakdown percentage.

The updated Model was used to predict the gravity sewer and force main velocities and to estimate the pipe capacity in the Colony Cove south area based on the flow assignments. A flow schematic of the area was developed that outlines the connectivity of the wastewater system and the boundary conditions within the Model.

Figure 9 shows the flow schematic of the area.

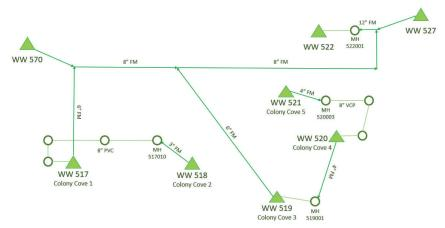


Figure 9: Colony Cove South Area Wastewater Flow Schematic

For each lift station collection area, the capacity insufficiencies were accounted for and weighed as described in **Section VIII** and provided in the Table in **Appendix A**. **Table 15** shows the capacity evaluation scoring of the stations from the 10-year hydraulic evaluation, the condition assessment scoring from Section III, and the lift station comparison ranking.

Table 15: Capacity Evaluation Scoring and Evaluation Comparison Ranking

Lift Station No.	2030 Hydraulic Capacity Score	Condition Assessment Score	Combined Score	Evaluation Ranking – Best (1) to Worst (5)
517 (CC 1)	0	54	54	3
518 (CC 2)	14	72	86	5
519 (CC 3)	0	40	40	1
520 (CC 4)	7	62	69	4
521 (CC 5)	14	29	43	2

XV. Existing System Hydraulic Evaluation

Based on discussions with County staff, the 2020 modeled scenario best represents the existing system and was therefore used for the existing system hydraulic evaluation. The existing 2019 flow data is based on historical records which accounts for sewer flows during dry and wet weather days. Further, the 2020 dry weather flow scenario was updated to evaluate the hydraulics of the area's existing sewer system.

The modeling hydraulic results of the existing system are provided in **Figure 10**. The figure shows the pipe velocities, and the gravity main percent full flow.



Figure 10: Existing System Modeled Velocities and Flow Capacities

The 2020 modeled scenario results demonstrated the existing Lift Station 517 force main and gravity sewer meet the design County Standards. However, the results showed maximum velocities are less than 2.0 fps in the upstream and downstream gravity sewers at Lift Station Nos. 518 and 521. In addition, the updated Model results showed the maximum velocity exceeds 6.0 fps and is approximately 7.2 fps in Lift Station No. 520's force main. The maximum velocity in Lift Station No. 519's force main meets the County Standards criteria; however, it is approximately 2.2 fps. Based on the modeling results, the upstream pipe entering the wet well at Lift Station No. 520 is at 80% full pipe capacity during wet weather conditions. The existing Model has this pipe modeled with a 0.0% slope.

XVI. Projected 5-Year System Hydraulic Evaluation

The 5-year projected flows were assigned to the 2025 DWF and WWF scenarios. The future 2025 wet weather hydraulic modeling results are provided in **Figure 11**. The figure shows the pipe velocities, and the gravity main percent full flow. Although both wet and dry weather flow conditions were analyzed, the capacities and velocities in accordance with the County Standards did not change between the two scenarios. Therefore, to reflect the anticipated worst-case hydraulic condition, only the wet weather modeled results are shown in the figure.



Figure 11: Future 2025 System Modeled Velocities and Flow Capacities

Based on the modeling results, the 5-year system hydraulic analysis did not identify any additional issues when compared with the County Standard criteria. Further, the updated 2025 modeled scenario predicted the existing Lift Station 517 force main and gravity sewer will meet the design County Standards in five years. However, the estimated maximum velocities are less 2.0 fps in the upstream and downstream gravity sewers at Lift Station Nos. 518 and 521. In addition, the 2025 modeled scenario showed the maximum velocity exceeds 6.0 fps and is approximately 7.3 fps in the force main leaving Lift Station No. 520. The maximum velocity in Lift Station No. 519's force main meets the County Standards criteria; however, it is approximately 2.5 fps. Based on the modeling results, the upstream pipe entering the wet well at Lift Station No. 520 is at 94% full pipe capacity during wet weather conditions. The existing Model has this pipe modeled with a 0.0% slope.

XVII. Projected 10-Year System Hydraulic Evaluation

The Model has related scenarios for 2020, 2025 and 2035. Since the Model does not have a 10-year scenario to use, the 2035 scenario was used for the projected 10-year wastewater system evaluation.

The 10-year projected flows were assigned to the 2035 DWF and WWF scenarios. The future 2035 wet weather hydraulic modeling results are provided in **Figure 12**. The figure shows the pipe velocities, and the gravity main percent full flow. Although both wet and dry weather flow conditions were analyzed, the capacities and velocities in accordance with the County Standards did not change between the two scenarios. Therefore, to reflect the anticipated worst-case condition, only the wet weather modeled results are shown in the figure.

The 10-year system hydraulic analysis did not identify any additional issues when compared with the County Standard criteria. Further, the updated 2035 modeled scenario predicted the existing Lift Station 517 force main and gravity sewer with meet the design County Standards in ten years. However, the estimated velocities are less than 2.0 fps in the upstream and downstream gravity sewers at Lift Station Nos. 518 and 521. In addition, the modeling results identified the maximum velocity is exceeding 6.0 fps in Lift Station 520's force main. The maximum velocity in Lift Station No. 519's force main meets the County Standards criteria; however, it is approximately 2.5 fps in Lift Station No. 519's force main. For the upstream pipe entering the wet well at Lift Station No. 520, the Model estimated it is at 96% full pipe capacity during wet weather conditions. The existing Model has this pipe modeled with a 0.0% slope.



Figure 12: Future 2035 System Modeled Velocities and Flow Capacities

XVIII. System Optimization

Kimley-Horn evaluated the Colony Cove south area wastewater system for ways to improve the system configuration. The goal of the optimization was to reduce the number of lift stations in the area to simplify the system, reduce the operating costs, and reduce required maintenance.

The following criteria were used for the system optimization:

- Gravity sewers must maintain minimum slopes as defined in the County Standards
- Minimum of 4 feet distance must be maintained from the lowest invert to the bottom of the wet well
- Lowest pipe invert of 18 feet deep (County Standards allow 25 feet; however, it was decided in the project kickoff meeting, the lowest invert for this area should not exceed 18 feet deep).

The system optimization considered constructing deeper gravity sewer lines to eliminate existing lift stations and lowering existing lift station wet well depths to accommodate the deeper gravity sewer system. Each optimization option considered the location of the existing wet wells not the current wet well depth.

Option 1

The first optimization option reduces the five existing lift stations to three and is shown in **Figure 13**. The three lift stations that would remain are Lift Station Nos. 517, 519 and 520.

In Option 1, the western part of the system can reroute sewers to eliminate Lift Station 518 and maintain the location at Lift Station 517 with an incoming sewer invert of approximately 18 ft deep. Based on the results of the evaluation, Lift Station 518 the lowest rated station. In addition, Lift Station 518 has existing sewers with velocities less than 2.0 fps. Lift Station 517 was rated third best in the overall evaluation.

The eastern part of the system can reroute sewers to eliminate Lift Station 521 and maintain the location at Lift Station Nos. 519 and 520, with incoming sewer inverts of approximately 16 ft and 14 ft deep, respectively. Based on the results of the evaluation, Lift Station 519 is the best rated station. Lift Station 520 was rated second worst in the condition assessment evaluation but rated second best in the combined evaluation. Lift Station 521 was rehabilitated in 2019 and is in the best compliance with the County Standards and rated overall second best in the evaluation.

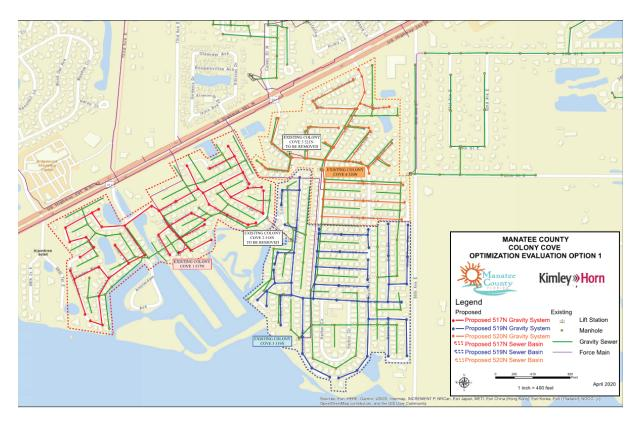


Figure 13: Optimization Option 1, Lift Station Nos. 517, 519 and 520

Option 2

The second optimization option also reduced the number of lift stations from five to three and is shown in **Figure 14**. The three lift station locations that would remain are Lift Station Nos. 517, 519 and 521.

As with Option 1, the western part of the system can reroute sewers to eliminate Lift Station 518 and maintain the location at Lift Station 517, with an incoming sewer invert of approximately 18 feet deep. Again, Lift Station 517 was rated 3rd best in the overall evaluation and Lift Station 518 was rated the worst.

In contrast to Option 1, Lift Station 520 would be eliminated instead of Lift Station No. 521, with incoming sewer inverts of approximately 14 ft deep for Lift Station Nos. 519 and 521. Based on the results of the condition assessment, Lift Station 520 had the most condition deficiencies and based on the hydraulic evaluation, Lift Station 520 has existing force main velocities greater than 6.0 fps. The evaluation defined Lift Station 519 and 521 as the two best rated stations. Lift Station 519 was rated overall best in combined evaluation but 2nd best in condition assessment evaluation. Lift Station 521 was weighed best in the condition assessment evaluation but rated 2nd best in the combined evaluation.

In comparison of Option 1 and Option 2, Option 2 is the more favorable alternative based on the evaluation due to the superior condition of Lift Station 521 as well as the hydraulic issues present with the force main leaving Lift Station 520.



Figure 14: Optimization Option 2, Lift Station Nos. 517, 519 and 521

Option 3

The third optimization option reduces the number of lift stations from five to two and is shown in **Figure 15.** The existing lift station locations were evaluated to determine if the possibility of splitting the flow among two existing stations while still maintaining the optimization criteria. However, the incoming sewer inverts would enter the wet wells deeper than 18 feet. Option 3 considered a new area layout to support a proposed lift station at a different location and eliminates Lift Station Nos. 519, 520, and 521. This option would also require a new lift station easement. Given the geographical layout of the western area, it is necessary to keep a western lift station such as Lift Station No. 517. However, the location of Lift Station No. 517 could move if needed.



Figure 15: Optimization Option 3, Lift Station No. 517 and a New Lift Station

Review Meeting

The above optimization options were presented, by Kimley-Horn, at a meeting with Manatee County on November 10, 2020. In addition to the existing options, potential locations for new lift stations were presented if consideration of moving to additional sites were explored. The meeting discussed the alternatives along with the pros and cons for each. After presenting the options, the project team worked together to refine a combination of ideas from the presented options to develop a final option for consideration and adoption; keep the existing Lift Station 519 location for the southeastern sewershed, and identify two new lift station locations for the northeastern and western sewershed lift stations. The preferred new lift station sites general locations were identified by the County. Following the meeting, Kimley-Horn evaluated the sites to determine the feasibility based on established criteria and County Standards. The site locations are identified in **Figure 16.**

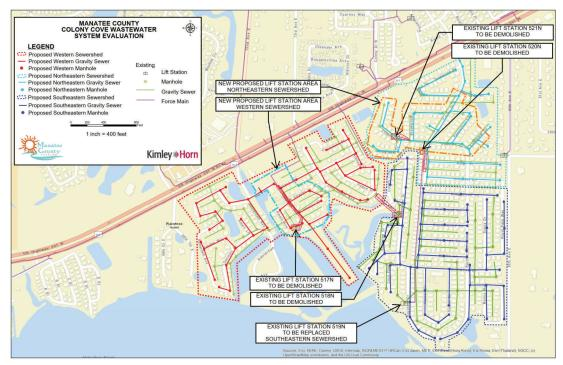


Figure 16: Potential Locations for Three Lift Station Sites

XIX. Recommendations

In order to move forward with finalizing the locations of the new lift station site, Manatee County and Kimley-Horn met with Equity and Colony Cove on December 18, 2020. The parties agreed to the general locations of the easements.

The recommended alternative for the Colony Cove south lift station configuration, is to install a Western Lift Station and a Northeastern Lift Station at a new location, and install a Southeastern Lift Station on or near the existing Lift Station 519 site.

Figure 17 shows the proposed sewer system. It is recommended that the construction be phased so that each existing lift station remain operational with minimal bypassing, until the corresponding gravity sewers are replaced, and the lift station is operational. After the construction is complete, the existing lift station would be demolished, and it is the County's intent to return the property to Colony Cove.

Based on the results of this study, it is recommended to replace and relocate the existing gravity sewers and services from out and under the homes to more accessible location, into the streets within Colony Cove. To comply with County and FDEP Standards, 8-inch gravity sewers are recommended and to comply with the design guidelines of the study, the inverts shall be less than 18ft below finished grade.

Based on this evaluation, and to minimize disruption, it is recommended to install new lift stations and associated force main piping. The western and northeastern force main would tie into the existing 8-inch force main located on US 301. The southeastern force main would extend from the Northeastern Lift Station and tie into the southernmost manhole of the northeastern gravity system combining the southeastern flow with the northeastern flow.

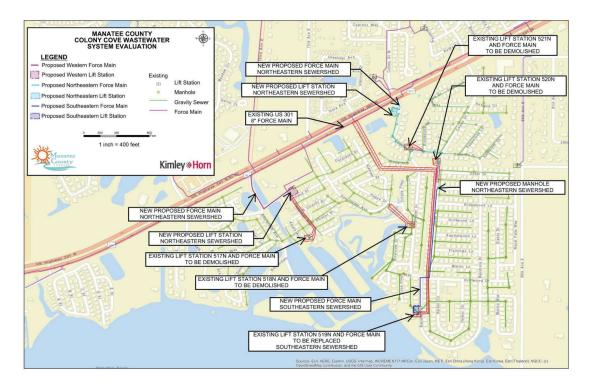


Figure 17: Recommended Colony Cove South Sewer System

It is anticipated that the recommended improvements will, if installed according to FDEP and County Standards, reduce the inflow and infiltration (I&I), increase the reliability of the system and allow for ease of access to maintain the sewers, manholes and lift stations.

APPENDIX A

Deficiency Ranking and Weighting

No driveway	Deficiency	1. Safety	2. Hydraulics	3. DEP Standards Uniformity	4. Inflow & Infiltration or Structural	5. Functionality	6. 0&M Accessibility	7. Aesthetics	8. Service Life	Meets County Standards	Governing Rating Value
Incoming sewer terminates on side	No driveway						X			No	6
Different model pumps	Interior or Exterior Coatings								X	No	8
Valves below grade	Incoming sewer terminates on side		X							No	2
Cross piping not coated	Different model pumps		X	X		X				No	2
Hatch material	Valves below grade	X		X						No	1
Hatch hinges beyond 90%	Cross piping not coated								X	No	8
White plastic fence Image: Control of the control of th	Hatch material								X	No	8
Single Gate, no lock	Hatch hinges beyond 90%					X				No	5
No fence	White plastic fence							X		No	7
No water service X X X No 1 Single Phase Electric X No 6 Wet well diameter < 5'	Single Gate, no lock						X			No	6
Single Phase Electric	No fence			X				X			3
Wet well diameter < 5'	No water service	X					X			No	1
Wet well diameter < 5'	Single Phase Electric						X			No	6
Sewer invert is < 4' from bottom of WW							X			No	6
Different pump manufacturers	Sewer invert is < 4' from bottom of WW					X				No	5
T-rails Image: Control of the property Image: Control of the propert	Different pump manufacturers		X							No	2
PVC piping in FM discharge (1) No 0 Brass valves X X X No 6 Checks don't have weighted arms X X X X No 2 Valve assembly piping is PVC (1) No No 0 Pump out connection is elbow X X X No 5 Site lighting X No 1 No 1 Wet well top to grade > 4-inches X No 1 No 1 Fence is bent, misaligned or cracked in sections X No 7 No 1 Latch doesn't operate properly X X No 6 No 1 Valve hand wheels are cracked/corroded X X X No 1 Pecling paint X X X No 7 Corroded rebar studs X X X No 1 Water service valves are corroded X X X No 1 <tr< td=""><td></td><td></td><td></td><td></td><td></td><td></td><td>X</td><td></td><td></td><td>No</td><td>6</td></tr<>							X			No	6
Brass valves	PVC piping in FM discharge (1)										0
Valve assembly piping is PVC (1) Pump out connection is elbow X X X No 5 Site lighting X No 1 Wet well top to grade > 4-inches X No 7 Latch doesn't operate properly Latch doesn't operate properly Valve hand wheels are cracked/corroded X X X X No 7 Corroded rebar studs Spalling concrete/asphalt X X X X X X X X X X X X X X X X X X X							X		X	No	6
Valve assembly piping is PVC (1) Pump out connection is elbow X X X No 5 Site lighting X No 1 Wet well top to grade > 4-inches X No 7 Latch doesn't operate properly Latch doesn't operate properly Valve hand wheels are cracked/corroded X X X X No 7 Corroded rebar studs Spalling concrete/asphalt X X X X X X X X X X X X X X X X X X X	Checks don't have weighted arms		X			X			X	No	2
Site lighting X No 1 Wet well top to grade > 4-inches X No 1 Fence is bent, misaligned or cracked in sections X No 7 Latch doesn't operate properly X No 6 Cracked concrete slope on top of pads X No 1 Valve hand wheels are cracked/corroded X X X X No 1 Peeling paint X No 8 Spalling concrete/asphalt X No 1 Water service valves are corroded X X X X No 1 Cracked vault with water seepage X No 4 Velocities < 2 fps in gravity sewers X X X No 2										No	0
Site lighting X No 1 Wet well top to grade > 4-inches X No 1 Fence is bent, misaligned or cracked in sections X No 7 Latch doesn't operate properly X No 6 Cracked concrete slope on top of pads X No 1 Valve hand wheels are cracked/corroded X X X X No 1 Peeling paint X No 8 Spalling concrete/asphalt X No 1 Water service valves are corroded X X X X No 1 Cracked vault with water seepage X No 4 Velocities < 2 fps in gravity sewers X X X No 2	Pump out connection is elbow					X	X			No	5
Wet well top to grade > 4-inches		X								No	1
Fence is bent, misaligned or cracked in sections Latch doesn't operate properly Cracked concrete slope on top of pads X No Cracked concrete slope on top of pads X X No 1 Valve hand wheels are cracked/corroded X X X X No 1 Peeling paint Corroded rebar studs Spalling concrete/asphalt X X X X X No 1 Water service valves are corroded X X X X X X X X X X X X X		X								No	1
Latch doesn't operate properly Cracked concrete slope on top of pads X No 1 Valve hand wheels are cracked/corroded X X X X No 1 Peeling paint Corroded rebar studs Spalling concrete/asphalt X X X X No 1 Water service valves are corroded X X X X X X X X X X X X X	Fence is bent, misaligned or cracked in							X		No	7
Cracked concrete slope on top of pads X No 1 Valve hand wheels are cracked/corroded X No 1 Peeling paint X No 7 Corroded rebar studs X No 8 Spalling concrete/asphalt X No 1 Water service valves are corroded X X No 1 Cracked vault with water seepage X No 4 Velocities < 2 fps in gravity sewers X X X No 2							X	21			
Valve hand wheels are cracked/corroded X X X X No 1 Peeling paint Image: corroded rebar stude Imag		Y					Λ				
Peeling paint X X No 7 Corroded rebar studs X X No 8 Spalling concrete/asphalt X X X X No 1 Water service valves are corroded X X X X No 1 Cracked vault with water seepage X X X No 4 Velocities < 2 fps in gravity sewers						X	X				
Corroded rebar studs Spalling concrete/asphalt X X X No 8 Spalling concrete/asphalt X X X No 1 Water service valves are corroded X X X No 1 Cracked vault with water seepage X Velocities < 2 fps in gravity sewers X X No 2		21				71	71	X	X		
Spalling concrete/asphalt X X X X No 1 Water service valves are corroded X X X X No 1 Cracked vault with water seepage X X X No 4 Velocities < 2 fps in gravity sewers								21			
Water service valves are corroded X X X X No 1 Cracked vault with water seepage X No 4 Velocities < 2 fps in gravity sewers X X X No 2		X					X	X	21		
Cracked vault with water seepage X No 4 Velocities < 2 fps in gravity sewers X X No 2						X		21			
Velocities < 2 fps in gravity sewers X X No 2		71			X	71	71				
			X	Y	71						
Velocities > 6 fps in forcemain X No 2	Velocities > 6 fps in forcemain		X	Λ							2

Note:

⁽¹⁾ PVC piping is not in accordance with Manatee County Standards. However, it does not fall into other scoring categories and is scored as zero (0).

APPENDIX B

Lift Stations Condition Deficiency Photos

Lift Station No. 517 Photos of Condition Deficiencies



1. Wet well and valve vault tops are at different elevations and unreinforced concrete is sloped between. Concrete slope is cracked and missing sections



2-3. Valve piping cross is not coated and is corroded; valve hand wheels are corroding



4. Check valves have deteriorated coatings, exposing and corroding metal



5. Fence is bent in sections and latch doesn't work properly

Lift Station No. 518 Photos of Condition Deficiencies



1. Exposed and corroded rebar studs on top of wet well and valve vault



2. Panel has peeling paint



3-4. Valve wheel handwheels (x2) are broken

Lift Station No. 519 Photos of Condition Deficiencies



1. Lock on the valve vault is corroded



2. Asphalt drive is spalling3. Fencing has cracked panels (Photo not available)



4. Water service valves and handles are corroded

Lift Station No. 520 Photos of Condition Deficiencies



1. Fencing is misaligned and cracked



2. Wet well wall is exposed on one side and has 2.25' from top of wet well to the ground



3. Exposed and corroded rebar studs on top of wet well and valve vault



4. Valve vault is cracked below grade and has water seepage (shown in photo)



4. Valve vault is cracked (shown in photo) below grade and has water seepage

EXHIBIT 5, COLONY COVE CAPITAL IMPROVEMENT PLAN

MANATEE COUNTY GOVERNMENT Capital Improvement Plan

FY2021-FY2025

Category:WastewaterSubcategory:Wastewater CollectionsProject Title:Colony Cove Pipeline Replacement Plan and Phase 1 Replacements

Department: Utilities

Project Mgr: Jim Renneberg

Infra.Sales Tax:

Project #: 6005685 Status: Existing

Comprehensive Plan Information

CIE Project: N Plan Reference:

LOS/Concurrency: N Project Need: Deficiency

Project Location

District 1 101 Amsterdam Avenue, Ellenton, FL 34222

Description and Scope

future phased construction packages. are complete, Phase I will be designed and constructed. It is anticipated that there will be additional Pipeline Replacement Plan and Preliminary Design Report. After the Plan and Preliminary Design first task in the project is to conduct a study of the area and to develop a phased Colony Cove Due to the magnitude of the project, the construction will be funded and completed in phases. The

kationale

being covered or crowded by mobile homes. addition, access to the infrastructure is becoming difficult and existing mains and manholes are Plan. The system is also aging and experiences infiltration from the high groundwater table. In meeting their firm capacity requirements based on evaluations in the Collection System Master the County has ten lift stations that serve Colony Cove. Some of the lift station pumps are not The Colony Cove neighborhood is served by the County's wastewater collection system. Currently,

Sc	Schedule of Activities	Activit	ies	Þ	Innual Oper	rating Bu	Annual Operating Budget Impacts	
Activity	Start	End	End Amount	0	Category	Ţ	Fiscal Year	Amount
Design:	12/18 03/21	03/21	500,000		Personal:			
Land:				7	Non-Personal:			
Construction:	04/21 12/22	12/22	5,601,000		Operating Capital:	ıpital:		
Equipment:				\circ	Operating Total:	tal:		
Project Mgt.:	12/18 12/22	12/22	589,000	0				
Total Budgetary Cost Estimate	ry Cost Es	timate	6,690,000	0				
			Progra	mmed	Programmed Funding			
Expended to Date	Appropriated To Date	d To	FY2021 F	FY2022	FY2023	FY2024	FY2025	Future

75,290

2,601,000

4,089,000

Project Map



Funding Strategy

Utility Rates

Total Funding:	All Prior Funding Rates	Funding Source	Means of Financing
6,690,000	2,601,000 4,089,000	Amount	

EXHIBIT 6, COLONY COVE MASTER PLAN STUDY

NOTE: THIS EXHIBIT IS UPLOADED AS A SEEPRATE DOCUMENT ON THE PROCUREMENT PAGE OF THE COUNTY WEBSITE WITH THE SOLICITATION DOCUMENT AND IS AVAILABLE FOR DOWNLOAD.

EXHIBIT 7, COLONY COVE POPULATION AND WASTEWATER DEMANDS

Manatee County

Colony Cove Wastewater Sewer System Evaluation Historic Population and Wastewater Demands

Prepared for:

Manatee County

1022 26th Avenue East, Bradenton, FL 34208



© Kimley-Horn and Associates, Inc. CA 00000696 March 2020 St. Petersburg, Florida 148400051



Technical Memo 1

Manatee County Colony Cove Wastewater Sewer System Evaluation Historic Population and Wastewater Demands

Prepared for:

Manatee County 1022 26th Avenue E Bradenton, FL 34208-3926 Project # 6005685

Prepared by:

Kimley-Horn and Associates, Inc. 100 Second Avenue South, Suite 105N St. Petersburg, FL 33701

Heather M. Ripley, P.E. FL #88329

Heather &

© Kimley-Horn and Associates, Inc. CA 00000696 March 2020 St. Petersburg, Florida 148400051

This document, together with the concepts and designs presented herein, as an instrument of service, is intended only for the specific purposes and client for which it was prepared. Reuse of and improper reliance on this document without written authorization and adaptation by Kimley-Horn and Associates, Inc. shall be without liability to Kimley-Horn and Associates, Inc.

TABLE OF CONTENTS

		<u>Page</u>			
I	Introduction	- 2 -			
II	Data Collection	- 2 -			
Ш	Historic Population	- 4 -			
IV	Future Growth Projections	- 4 -			
V	Wastewater Usage	- 6 -			
VI	Projected Wastewater Flows	- 8 -			
	LIST OF FIGURES				
Figure	1: Existing Sewer System with Rehabilitation and Replacements	- 3 -			
Figure	2: Land Use Map	- 5 -			
Figure	3: Lift Station 520 Pump Curve with Design Point and 2020 March Average Daily Flow	- 7 -			
	LIST OF TABLES				
Table :	1: Population and Projections	- 6 -			
Table 2	2: Existing Water and Wastewater Average Demands and Usage	- 6 -			
Table 3	3: 2019 Lift Station SCADA Average Flows, Runtimes and Calculated Flows	- 8 -			
Table 4: Existing and Projected Wastewater Usage					

I. Introduction

In accordance with Work Assignment No. 25 under Agreement No. 17-0523JE (Work Assignment), Kimley-Horn and Associates, Inc. (Kimley-Horn) has been authorized by Manatee County (County) to evaluate the Colony Cove south gravity sewer collection and transmission system. Colony Cove is a manufactured home community east of I-75 and the south gravity sewer is south of US 301. The evaluation will determine the current deficiencies and necessary improvements for the area.

Work Assignment No. 25 includes four (4) tasks:

- 1. Kickoff Meeting and Subconsultant Coordination
- 2. Data Collection, Historic Population and Wastewater Demands or Usage
- 3. Condition Assessment and Capacity Evaluation
- 4. Sewer System Analysis

This Technical Memorandum has been created to document the work associated with Task 2. The memorandum includes a summary of the data collection effort, a sewer system map that shows the repairs and replacements in the area and provides the background information and findings of the Historic Population and Wastewater Demands.

II. Data Collection

Kimley-Horn acquired from the County corresponding records and data for the Colony Cove south area. Service records and inspection reports were provided by the County from the last 10 years. Kimley-Horn compiled the information and represented the work in a map of the sewer system. The map is shown in **Figure 1** and identifies the existing infrastructure along with the completed repairs and rehabilitations as of the end of 2019.

The County provided historical consumption records from January to December 2019. The records were pulled for the three (3) water meters that serve the south side of Colony Cove, Meter Nos. 65363, 65364, and 65366.

There are five (5) wastewater lift stations that serve the Colony Cove south area, Lift Station Nos. 517, 518, 519, 520 and 521, or Colony Cove Lift Stations 1 through 5 respectively. Kimley-Horn extracted historical 2019 pump run-times and wastewater flows from the County's Supervisory Control and Data Acquisition (SCADA) system. SCADA did not record flows during 2019 for Lift Station No. 521 (Colony Cove 5). The County provided pump curves and design points for all five (5) lift stations.

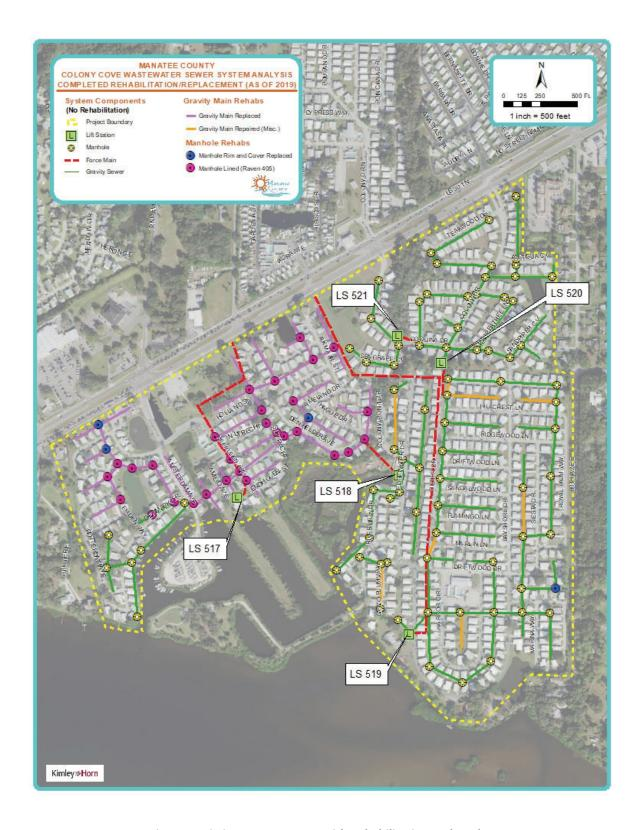


Figure 1 Existing Sewer System with Rehabilitation and Replacements

III. Historic Population

The south area of Colony Cove consists of five (5) parcels with a total of approximately 182.35 acres. The County's Land Use Code, Property Appraiser and Geographical Information System (GIS) parcel data was used to determine the number of parcels, land use type and the number of dwelling units.

Manatee County generated a Colony Cove South Sewer System Alternatives Technical Memorandum in 2018 (2018 Alternatives Memo). The Alternatives Memo defined the existing number of mobile homes to be approximately 858.

In addition to using the County's data, ESRI American Community Survey (ACS) Population 2013-2017 Report (ESRI ACS) was utilized and estimated 758 dwelling units for the Colony Cove south area. The existing dwelling units in the Colony Cove south area was determined by using the average of the three (3) sources, the County's Property Appraisal, the 2018 Alternatives Memo and ESRI ACS. Based on this average calculation, the estimated number of existing dwelling units is 823.

The May 2018 North County Wastewater Collection System Master Plan Update (North County Master Plan), developed by Carollo, was used to establish a baseline capita per dwelling unit of 2.34 people per dwelling unit for the North County and herein for the Colony Cove south area. Further, the estimated population in this area is approximately 1,926 people.

IV. Future Growth Projections

Building upon the methodology and sources used to estimate existing populations, future build-out population was estimated using the same sources and the County's Comprehensive Plan and Land Development Code. According to the Land Development Code, parcels defined as Mobile Home Parks have a maximum density of 6 dwelling units per acre. Therefore, the maximum buildout of the two (2) mobile home parcels is estimated to be 860 units. The other residential parcel within the southern area of Colony Cove is defined as a Two or More Houses parcel and using GIS and aerial information, this parcel has 2 homes existing and has therefore reached maximum build out. The total buildout population of the area is estimated to be approximately 862 dwelling units. The map of the area with the Land Use classifications is shown in **Figure 2**.



Figure 2 Land Use Map

Since the majority of the Colony Cove south area is build out and is anticipated to only increase in dwelling units as infill, a steady rate of increasing population was assumed over the 10-year study period. To evaluate the sewer system at buildout, it is assumed the area will reach max density in 2030. The steady growth rate is estimated to be 3.58 dwelling units per year. This rate of growth was used to determine the 5-year and 10-year projected population. **Table 1** provides the existing population with future growth and projections for the Colony Cove south area.

Table 1: Population and Projections

Year	Total Dwelling Units	Projected Growth	Estimated Population
2019	823		1,926
2025	844	21	1,975
2030	862	18	2,017

V. <u>Wastewater Usage</u>

To estimate the existing wastewater usage, the County provided 2019 water consumption reports for the five (5) meters in the southern area of Colony Cove. These meters were used to determine the average water demands in the area and to estimate the existing wastewater usage.

Based on the area's meters, the 2019 average daily water demand was calculated to be approximately 115,507 gallons per day (gpd). Using the existing area's population and this water demand, the estimated flow per person is approximately 60 gallons per capita day (gpcd). Per the County's Comprehensive Plan Policy 9.5.1.1, for potable water, the Level of Service (LOS) goal is 65 gpcd for all residential users and for wastewater, the LOS required for the North Wastewater Treatment Plant is defined to be 80 gpcd.

Estimating the wastewater flow per capita based on the ratio of LOS and the historical potable water flow per capita of 60 gpcd, the Colony Cove southern area's historical wastewater flow usage per capita is approximately 74 gpcd. The existing water and wastewater average flows, flows per capita and flows per connection are summarized in **Table 2**.

Table 2: Existing Water and Wastewater Average Demands and Usage

2019 Average	2019 Calculated	Estimated	Wastewater Usage
Water Demand	Water Per	Wastewater Flow	Per Connection
(gpd)	Person (gpcd)	Per Person (gpcd)	(gpd/DU)
115,507	60	74	173

As described in Section I, Data Collection, the lift station's 2019 SCADA flow data, runtime data and pump design points were used to estimate and compare the annual average daily wastewater usage.

The Lift Station's design points were compared with their manufactured pump curves. **Figure 3** shows Lift Station No. 520's (Colony Cove 4) design point plotted below the curve. Therefore, Kimley-Horn requested additional information for this station, and the County provided recent flow data from a Derived Flow Report for March 2020. The data was used to calculate current average daily flows. The March 2020 average daily flow was graphed on the pump curve. This flow data better reflected the station's pump curves and was used in place of the previously provided design point at Lift Station 520.

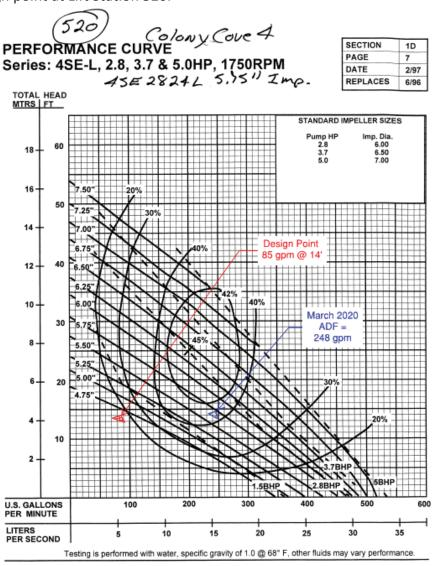


Figure 3 Lift Station 520 Pump Curve with Design Point and 2020 March Average Daily Flow

The run time data and calculated flows were compared with the previously collected SCADA flow data at the stations with the available data. The SCADA average daily flow (ADF) data, runtimes and calculated flows are summarized in **Table 3**.

Table 3: 2019 Lift Station SCADA Average Flows, Runtimes and Calculated Flows

Lift Station	SCADA Average Daily Flow		Pump Number		rage Daily Flow Run Times
Number	(gpm)	(gpd)	Nullibel	(gpm)	(gpd)
517 (1)	26.82	20 620	1	20.2	29,100
317 (1)	20.62	38,620	2	22.9	33,000
E10 (2)	9.42	12 560	1	11.4	16,500
518 (2)	9.42	13,560	2	7.1	10,300
519 (3)	39.07	E6 260	1	43.9	63,200
219 (2)	39.07	56,260	2	51.4	74,000
F20 (4)	19.25	27 720	1	12.6	18,100
520 (4)	19.25	27,720	2	10.0	14,300
F24 /F\(1)	NI /A	NI/A	1	0.4	560
521 (5) ⁽¹⁾	N/A	N/A	2	0.9	1,280

Note:

Comparing the SCADA ADF and the calculated ADF at the stations, with recorded SCADA flows, the flows are in close comparison for Lift Station Nos. 517 through 520. Therefore, the calculated ADF for Lift Station No. 521 will be used for historical data representation since the SCADA ADF is not available. Since Pump No. 2 was calculated to have a higher flow than Pump No. 1, to be conservative, Pump 2 was used to estimate the historic 2019 average daily flow. Using the SCADA data, the estimated 2019 wastewater usage in the southern area of Colony Cove is approximately 137,450 gpd and the historic flow per person is approximately 71 gpcd.

VI. Projected Wastewater Flows

For future wastewater flow projections, a LOS of 80 gpcd was used to be consistent with the County's Comprehensive Plan. This higher LOS would be considered a conservative factor based on the historical estimate.

The population projections defined in Section IV, Future Growth Projections, was utilized along with the future LOS to determine the projected flows anticipated for the southern area of Colony Cove. **Table 4** provides a summary of the future estimated populations and flows.

Table 4: Existing and Projected Wastewater Usage

	Population	Estimated Wastewater
Year	Estimate	Usage (gpd)
2019	1,926	142,524
2025	1,975	158,000
2030	2,017	161,360

⁽¹⁾ Average Day Flows for Historical SCADA at Lift Station 521, Colony Cove 5, was not available.

EXHIBIT 8, COLONY COVE ASSESSMENT AND CAPACITY EVALAUTION

Manatee County

Colony Cove Wastewater Sewer System Evaluation FINAL - Condition Assessment and Capacity Evaluation

Prepared for:

Manatee County

1022 26th Avenue East, Bradenton, FL 34208



© Kimley-Horn and Associates, Inc. CA 00000696 September 2020 St. Petersburg, Florida 148400051



Manatee County

Colony Cove Wastewater Sewer System Evaluation FINAL - Condition Assessment and Capacity Evaluation

Prepared for:

Manatee County 1022 26th Avenue E Bradenton, FL 34208-3926 Project # 6005685

Prepared by:

Kimley-Horn and Associates, Inc. 100 Second Avenue South, Suite 105N St. Petersburg, FL 33701 NO 88329

*
NO 883

Heather M. Ripley, P.E. FL #88329

© Kimley-Horn and Associates, Inc. CA 00000696 September 2020 St. Petersburg, Florida 148400051

This document, together with the concepts and designs presented herein, as an instrument of service, is intended only for the specific purposes and client for which it was prepared. Reuse of and improper reliance on this document without written authorization and adaptation by Kimley-Horn and Associates, Inc. shall be without liability to Kimley-Horn and Associates, Inc.

TABLE OF CONTENTS

		<u>Page</u>
I	Introduction	- 3 -
П	System Inventory	- 3 -
Ш	Condition Assessment	- 5 -
IV	Capacity Evaluation	-13-
V	System Optimization	- 18 -
	LIST OF FIGURES	
Figure	1: Colony Cove South Location Map	- 4 -
Figure	2: Overview of Lift Station No. 517 (Colony Cove 1)	- 6 -
Figure	e 3: Overview of Lift Station No. 518 (Colony Cove 2)	- 8 -
Figure	4: Overview of Lift Station No. 519 (Colony Cove 3)	- 10 -
Figure	5: Overview of Lift Station No. 520 (Colony Cove 4)	- 11 -
Figure	e 6: Overview of Lift Station No. 521 (Colony Cove 4)	- 14 -
Figure	7: Colony Cove South Area Wastewater Flow Schematic	- 17 -
Figure	8: Existing System Modeled Velocities and Flow Capacities	- 18 -
Figure	9: Future 2025 System Modeled Velocities and Flow Capacities	- 19 -
Figure	e 10: Future 2035 System Modeled Velocities and Flow Capacities	- 21 -
Figure	e 11: Optimization Option 1, Lift Station Nos. 517, 519 and 520	- 23 -
Figure	2 12: Optimization Option 2, Lift Station Nos. 517, 519 and 521	- 24 -
Figure	e 13: Optimization Option 3, Lift Station No. 517 and a New Lift Station	- 25 -

LIST OF TABLES

Table 1: Lift Station Scoring and Ranking	- 5 -
Table 2: Lift Station No. 517 Condition Deficiencies and Scoring	- 7 -
Table 3: Lift Station No. 517 Discrepancies in Comparison with County Standards	- 7 -
Table 4: Lift Station No. 518 Condition Deficiencies and Scoring	- 8 -
Table 5: Lift Station No. 518 Discrepancies in Comparison with County Standards	- 9 -
Table 6: Lift Station No. 519 Condition Deficiencies and Scoring	- 10 -
Table 7: Lift Station No. 519 Discrepancies in Comparison with County Standards	- 11 -
Table 8: Lift Station No. 520 Condition Deficiencies and Scoring	- 12 -
Table 9: Lift Station No. 520 Discrepancies in Comparison with County Standards	- 13 -
Table 10: Lift Station No. 521 Discrepancies in Comparison with County Standards	- 16 -
Table 11: Capacity Evaluation Scoring and Evaluation Comparison Ranking	- 17 -
LIST OF APPENDICES	
APPENDIX A	- 26 -
APPENDIX B	- 28 -

I. Introduction

In accordance with Work Assignment No. 25 under Agreement No. 17-0523JE (Work Assignment No. 25), Kimley-Horn and Associates, Inc. (Kimley-Horn) has been authorized by Manatee County (County) to evaluate the Colony Cove south gravity sewer collection and transmission system. Colony Cove is a manufactured home community east of I-75 and the south gravity sewer is south of US 301. The evaluation will determine the current deficiencies and recommend improvements for the area.

Work Assignment No. 25 includes four tasks:

- 1. Kickoff Meeting and Subconsultant Coordination
- 2. Data Collection, Historic Population, and Wastewater Demands or Usage
- 3. Condition Assessment and Capacity Evaluation
- 4. Sewer System Analysis

This Technical Memorandum has been created to document the work associated with Task 3 of Work Assignment No. 25, Condition Assessment and Capacity Evaluation. The memorandum includes an inventory of the Colony Cove south's sewer system, a summary of the visual condition assessment, and a hydraulic evaluation of the existing lift station and force main network.

II. System Inventory

To compile an inventory of the existing Colony Cove south sewer system, Kimley-Horn acquired the following information from the County:

- The following record drawings provided partial information on Lift Station Nos. 517, 519, 520, and 521. No record drawings were provided for Lift Station No. 518.
 - o Paradise Harbor Mobile Home Park Phase 1 (1971)
 - o Mobile Home Park Expansion Phase 2 (1974)
 - Colony Cove 1 Phase 1 Gravity Sewer Rehabilitation (2015), Sheet Nos. 4 thru
 7 of 10
 - o Colony Cove 1 Phase 2 Sanitary Sewer (Gravity) Rehabilitation (2017)
- Run time flow reports for March 2020
- Manufacturer pump curves
- County maintained lift station information spreadsheet the spreadsheet lists lift station components provided at the time of the installation. The spreadsheet is updated and maintained by County operations staff.

There are five wastewater lift stations that serve the Colony Cove south area, Lift Station Nos. 517, 518, 519, 520, and 521, or Colony Cove Lift Stations 1 through 5, respectively. An overall map identifying the location of each lift station is shown in **Figure 1**.



Figure 1: Colony Cove South Location Map

On March 26, 2020, Kimley-Horn met with the County to visually assess the Colony Cove south lift stations and to conduct drawdown testing. Due to Lift Station No. 521 missing a flange coupling, a pressure gauge hook-up was not available. Testing was completed on April 22, 2020. The site assessments included acquiring data and collecting field measurements of the layout and components of the lift stations.

III. Condition Assessment

In addition to gathering data for the asset inventory, the lift station site evaluations included performing visual condition assessments and drawdown testing. The drawdown testing was completed to evaluate each pump's performance. To better assess and compare the quality of each lift station, the lift station components were compared with the Manatee County Public Works Standards, dated 11/2019 (County Standards).

The lift station assessments were compared to each other by a deficiency ranking system. The ranking system was developed in partnership with County operations staff. The deficiencies were categorized based on the following criteria, ordered and weighted in priority, the higher the weight, the more important the deficiency is.

- Safety (Weight=8)
- Hydraulics (Weight=7)
- DEP Standards Uniformity (Weight=6)
- Inflow and Infiltration or Structural (Weight=5)
- Functionality (Weight=4)
- Operations and Maintenance Accessibility (Weight=3)
- Aesthetics (Weight=2)
- Service Life (Weight=1)

In addition to the above criteria, the lift stations were rated on conformance with County Standards. The ranking system and governing weights are defined in **Appendix A**. For each lift station, the ratings were compiled and compared with the other lift stations. This resulted in the total score seen below in **Table 1**.

Table 1: Lift Station Scoring and Ranking

Lift Station No.	Condition Deficiency Score	Standards Discrepancy Score	Condition Assessment Score	Condition Assessment Ranking - Best (1) to Worst (5)
517 (CC 1)	20	34	54	3
518 (CC 2)	11	61	72	5
519 (CC 3)	12	28	40	2
520 (CC 4)	21	41	62	4
521 (CC 5)	0	29	29	1

Compiling the results of the lift station assessments and comparing all the lift station sites in the Colony Cove south area, Lift Station No. 521 (Colony Cove 5) was found to be in the best condition and in closest conformance with County Standards. This station was rehabilitated

in 2019. The lowest ranked station was Lift Station No. 518 (Colony Cove 2).

Below is the documentation summarizing the lift station evaluation and deficiencies based on the visual assessment, drawdown testing, and the County Standards. **Appendix B** includes photo documentation of the condition issues found during the site visits.

III.I Lift Station No. 517 (Colony Cove 1)

Lift Station No. 517 is a duplex submersible station located southeast of Amelo Avenue that was constructed in 1973. The 6-foot diameter wet well collects wastewater from the gravity sewers in the west gravity basin of Colony Cove. The wastewater is pumped through a 4-inch force main, which ties into an 8-inch force main on US 301. An overview of Lift Station No. 517 is shown in **Figure 2**.



Figure 2: Overview of Lift Station No. 517 (Colony Cove 1)

Drawdown testing was performed on each pump at this lift station. Manatee County provided the design point for Lift Station No. 517 pumps to be 230 gallons per minute (gpm) at 26.2 feet (ft). Averaging the flows for each pump during the March 26, 2020 testing, Pump 1 performed at 57% of its design flow rate and Pump 2 performed at 61% of its design flow rate.

Lift Station No. 517, Colony Cove 1, was found to have the five condition deficiencies summarized in **Table 2** below.

Table 2: Lift Station No. 517 Condition Deficiencies and Scoring

Number	Description	Deficiency Weight
1	Wet well and valve vault tops are at different elevations and concrete is sloped between. Concrete slope is cracked and missing sections	8
2	Valve piping cross is not coated and is corroded	1
3	Valve handwheels are corroding	8
4	Check valves have deteriorated coating, exposing and corroding metal	1
5	Fence is bent in sections and the gate latch doesn't work properly	2
	Total Deficiency Score	20

When the lift station is compared with the County Standards, nine discrepancies were identified on site. These items are specifically listed in **Table 3**.

 Table 3: Lift Station No. 517 Discrepancies in Comparison with County Standards

Number	Description	Deficiency Weight
1	No driveway	3
2	White plastic fencing with a single gate and no lock	2
3	Wet well needs interior and exterior coatings	1
4	Wet well incoming sewer terminates on the side, not across from pumps	7
5	Pumps are different models	7
6	Valves are located below grade	8
7	Valve cross piping is not coated	1
8	Valve vault needs interior and exterior coatings	1
9	Valve vault hatch is steel and doesn't hinge open at 90°	4
	Total Deficiency Score	34

III.I Lift Station No. 518 (Colony Cove 2)

Lift Station No. 518 is a duplex submersible station located west of Edgewater Avenue. The 4-foot diameter wet well collects wastewater from the gravity sewers in the central gravity basin of Colony Cove. The wastewater is pumped through a 3-inch force main to a manhole located at the southeast corner of Don Helder Avenue. An overview of Lift Station No. 518 is shown in **Figure 3.**



Figure 3: Overview of Lift Station No. 518 (Colony Cove 2)

Drawdown testing was performed on each pump at this lift station. Manatee County provided the design point for Lift Station No. 518 pumps to be 215 gpm at 20.5 ft. Averaging the flows for each pump during the March 26, 2020 testing, Pump 1 performed at 67% of its design flow rate and Pump 2 performed at 79% of its design flow rate.

Lift Station No. 518, Colony Cove 2, had three condition issues that are summarized in **Table 4.**

Table 4: Lift Station No. 518 Condition Deficiencies and Scoring

Number	Description	Deficiency Weight
1	Exposed and corroding rebar studs on top of wet well and valve vault	1
2	Panel has peeling paint	2
3	Valve handwheels are broken	8
	Total Deficiency Score	11

When the lift station is compared with the County Standards, 15 discrepancies exist at the site including the pumps, wet well, and valves. These items are specifically listed in **Table 5**.

Table 5: Lift Station No. 518 Discrepancies in Comparison with County Standards

Number	Description	Deficiency Weight
1	No driveway	3
2	No fencing, gate or lock	6
3	No water service	8
4	Single phase electrical service	3
5	Wet well inside diameter is 4 foot	3
6	Sewer invert is less than 4 feet to the bottom of the wet well	4
7	Wet well needs interior and exterior coatings	1
8	Pumps are different manufacturers	7
9	Pump rails are T-rails	3
10	Discharge forcemain and valve assembly piping is PVC (1)	0
11	Valves are located below grade	8
12	Valve vault needs interior and exterior coatings	1
13	Valves are brass	3
14	Check valves do not have weighted arms	7
15	Pump-out connection is a PVC elbow	4
	Total Deficiency Score	61

Note:

III.III Lift Station No. 519 (Colony Cove 3)

Lift Station No. 519 is a duplex submersible station located west of Bayshore Drive that was constructed in 1973. The 6-foot diameter wet well collects wastewater from the gravity sewers in the east gravity basin of Colony Cove. The wastewater is pumped through a 4-inch force main, which ties into an 8-inch force main on US 301. An overview of Lift Station No. 519 is shown in **Figure 4**.

⁽¹⁾ PVC piping is not in accordance with Manatee County Standards. However, it does not fall into other scoring categories and is scored as zero (0).



Figure 4: Overview of Lift Station No. 519 (Colony Cove 3)

Drawdown testing was performed on each pump at this lift station. Manatee County provided the design point for Lift Station No. 519 pumps to be 160 gpm at 28 ft. Averaging the flows for each pump during the March 26, 2020 testing, Pump 1 performed at 52% of its design flow rate and Pump 2 performed at 91% of its design flow rate.

Lift Station No. 519, Colony Cove 3, was found to have three condition issues at the site. The identified deficiencies are summarized in **Table 6.**

Table 6: Lift Station No. 519 Condition Deficiencies and Scoring

Number	Description	Deficiency Weight
1	Asphalt driveway is spalling	8
2	Fencing has cracked panels	2
3	Water service valves are corroded	8
	Total Deficiency Score	12

When the lift station is compared with the newest County Standards, seven discrepancies exist on site. These items are specifically listed in **Table 7.**

Table 7: Lift Station No. 519 Discrepancies in Comparison with County Standards

Number	Description	Deficiency Weight
1	Plastic white fence with a single swing gate and no lock	3
2	No dedicated site lighting	8
3	Wet well has a paneled liner and needs exterior coating	1
4	Wet well incoming sewer terminates on the side	7
5	Discharge forcemain piping is PVC (1)	0
6	Valves are located below grade	8
7	Valve vault needs interior and exterior coatings	1
	Total Deficiency Score	28

Note:

III.IV Lift Station No. 520 (Colony Cove 4)

Lift Station No. 520 is a duplex submersible station located southwest of Colony Drive that was constructed in 1973. The station is located adjacent to a marsh ditch. The 6-foot diameter wet well collects wastewater from the gravity sewers in the northeast gravity basin of Colony Cove. The wastewater is pumped through a 3-inch force main to a manhole located west of Hillcrest Lane. An overview of Lift Station No. 520 is shown in **Figure 5**.



Figure 5: Overview of Lift Station No. 520 (Colony Cove 4)

⁽¹⁾ PVC piping is not in accordance with Manatee County Standards. However, it does not fall into other scoring categories and is scored as zero (0).

Drawdown testing was performed on each pump at this lift station. Manatee County provided the design point for Lift Station No. 520 pumps to be 85 gpm at 14 ft. However, the provided design point plotted below the provided pump curve. At the request of Kimley-Horn, the County provided average day flow readings from the month of March 2020. This data was used to estimate existing average daily flows from the station. Plotting this flow on the stations pump curve, the design point is 248 gpm at 14.5 ft. Averaging the flows for each pump during the March 26, 2020 testing, Pump 1 performed at 75% of its estimate average flow rate and Pump 2 performed at 55% of its estimated average flow rate.

Lift Station No. 520, Colony Cove 4, was found to have five condition issues at the site, the wet well and valve vault. The identified deficiencies are summarized in **Table 8**.

Table 8: Lift Station No. 520 Condition Deficiencies and Scoring

Number	Description	Deficiency Weight
1	Fencing is cracked	2
2	Wet well wall is exposed on one side and has 2.25 feet from the top of the wet well to the ground	8
3	Exposed and corroding rebar studs on top of wet well and valve vault	1
4	Valve vault is cracked below grade and has water seepage	5
5	Valve vault has concrete patching on its interior	5
	Total Deficiency Score	21

When the lift station is compared with the newest County Standards, 11 discrepancies exist on site, in the wet well and at the valve assembly. These items are summarized in

Table 9: Lift Station No. 520 Discrepancies in Comparison with County Standards

Number	Description	Deficiency Weight
1	No driveway	3
2	Partial white plastic fencing, no gate or lock	6
3	No dedicated site lighting	8
4	Wet well needs interior and exterior coatings	1
5	Pump rails are T-rails	3
6	Discharge force main piping is PVC (1)	0
7	Valves are located below grade	8
8	Valve vault needs interior and exterior coatings	1
9	Valves are brass	3
10	Check valves do not have weighted arms	7
11	Valves need coatings	1
	Total Deficiency Score	41

Note:

III.V Lift Station No. 521 (Colony Cove 5)

Lift Station No. 521 is a duplex submersible station located southwest of Colony Drive that was constructed in 1973 and rehabbed in 2019. The 6-foot diameter wet well collects wastewater from the gravity sewers in the north central gravity basin of Colony Cove. The

⁽¹⁾ PVC piping is not in accordance with Manatee County Standards. However, it does not fall into other scoring categories and is scored as zero (0).

wastewater is pumped through a 4-inch force main to a manhole located south of Brookwood Drive. An overview of Lift Station No. 521 is shown in **Figure 6**.



Figure 6: Overview of Lift Station No. 521 (Colony Cove 4)

Drawdown testing was performed on each pump at this lift station on March 26, 2020. However, a flange was missing to connect the pressure gauge to. Therefore, additional testing occurred on April 22, 2020. Manatee County provided the design point for Lift Station No. 521 pumps to be 100 gpm at 13.4 ft. Averaging the flows for each pump during the March 26, 2020 testing, Pump 1 performed at 43% above its design flow rate and Pump 2 performed 50% above its design flow rate. Averaging the flows for each pump during the April 22, 2020 testing, Pump 1 performed at 47% above its design flow rate and Pump 2 performed 58% above its design flow rate. Since operation of the pumps above the design flows by this high of a percentage is not likely, the design flow rate is incorrect. Using the information gathered by the draw down tests, flow rates, and the provided pump curves, the capacity of the pumps is estimated to be approximately 180 gpm at 18 ft.

Lift Station No. 521, Colony Cove 5, was not found to have any condition issues at the site. However, when the lift station is compared with the County Standards, six discrepancies exist at the site and valve assembly. These items are summarized in

Table 10.

Table 10: Lift Station No. 521 Discrepancies in Comparison with County Standards

Number	Description	Deficiency Weight
1	No driveway	3
2	No fencing, no gate and no lock	6
3	No water service	8
4	Single phase electrical service	3
5	Valves are located below grade	8
6	Valve vault needs interior coatings	1
	Total Deficiency Score	29

IV. Capacity Evaluation

To evaluate the hydraulic capacity of the Colony Cove south area, the County's North County Final Master Plan Model (Model) was used. The Model has the area's pressure system along with manholes that connect one lift station to another. The Model consists of dry weather flow (DWF) and wet weather flow (WWF) scenarios. Task 2 of this project, documented in Technical Memo 1, defined the existing, 5-year and 10-year wastewater flows that were used in the Model to analyze the hydraulics.

The following County Standards were used for the hydraulic evaluation pertaining to the gravity sewer and force main design:

Gravity Sewer

- Minimum velocity of 2.0 feet per second (fps) and a maximum velocity of 10.0 fps
- Maximum flow depths for peak design flow rates shall not exceed 80% pipe inside diameter

• Sewer Force Main

- Minimum velocities of 2.0 fps and a maximum velocity of 6.0 fps at peak-hour flow conditions
- Maximum Hazen-William's Roughness coefficient of 120

The Model was updated based on historical data and flow projections, and the roughness coefficient of the force mains were changed to reflect the County Standards. Since the future flow projections were developed for the whole area, and not for each lift station, the

percent contributing from each lift station was based on the historical flow breakdown percentage.

The updated Model was used to predict the gravity sewer and force main velocities and to estimate the pipe capacity in the Colony Cove south area based on the flow assignments. A flow schematic of the area was developed that outlines the connectivity of the wastewater system and the boundary conditions within the Model. **Figure 7** shows the flow schematic of the area.

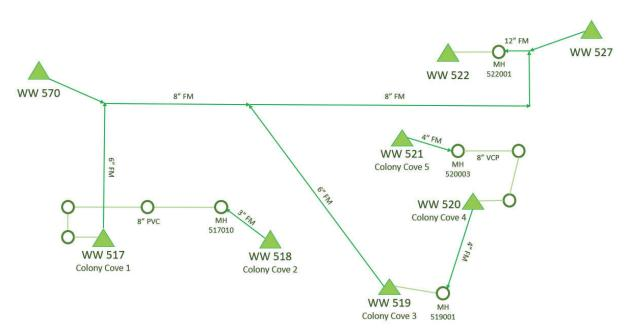


Figure 7: Colony Cove South Area Wastewater Flow Schematic

For each lift station collection area, the capacity insufficiencies were accounted for and weighed as described in **Section III** and provided in the Table in **Appendix A**. **Table 11** shows the capacity evaluation scoring of the stations from the 10-year hydraulic evaluation, the condition assessment scoring from Section III, and the lift station comparison ranking.

Table 11: Capacity Evaluation Scoring and Evaluation Comparison Ranking

Lift Station No.	2030 Hydraulic Capacity Score	Condition Assessment Score	Combined Score	Evaluation Ranking – Best (1) to Worst (5)
517 (CC 1)	0	54	54	3
518 (CC 2)	14	72	86	5
519 (CC 3)	0	40	40	1
520 (CC 4)	7	62	69	4
521 (CC 5)	14	29	43	2

IV.I Existing System Hydraulic Evaluation

Based on discussions with County staff, the 2020 modeled scenario best represents the existing system and was therefore used for the existing system hydraulic evaluation. The existing 2019 flow data is based on historical records which accounts for sewer flows during dry and wet weather days. Further, the 2020 dry weather flow scenario was updated to evaluate the hydraulics of the area's existing sewer system.

The modeling hydraulic results of the existing system are provided in **Figure 8**. The figure shows the pipe velocities, and the gravity main percent full flow.



Figure 8: Existing System Modeled Velocities and Flow Capacities

The 2020 modeled scenario results demonstrated the existing Lift Station 517 force main and gravity sewer meet the design County Standards. However, the results showed maximum velocities are less than 2.0 fps in the upstream and downstream gravity sewers at Lift Station Nos. 518 and 521. In addition, the updated Model results showed the maximum velocity

exceeds 6.0 fps and is approximately 7.2 fps in Lift Station No. 520's force main. The maximum velocity in Lift Station No. 519's force main meets the County Standards criteria; however, it is approximately 2.2 fps. Based on the modeling results, the upstream pipe entering the wet well at Lift Station No. 520 is at 80% full pipe capacity during wet weather conditions. The existing Model has this pipe modeled with a 0.0% slope.

IV.II Projected 5-Year System Hydraulic Evaluation

The 5-year projected flows were assigned to the 2025 DWF and WWF scenarios. The future 2025 wet weather hydraulic modeling results are provided in **Figure 9**. The figure shows the pipe velocities, and the gravity main percent full flow. Although both wet and dry weather flow conditions were analyzed, the capacities and velocities in accordance with the County Standards did not change between the two scenarios. Therefore, to reflect the anticipated worst-case hydraulic condition, only the wet weather modeled results are shown in the figure.



Figure 9: Future 2025 System Modeled Velocities and Flow Capacities

Based on the modeling results, the 5-year system hydraulic analysis did not identify any additional issues when compared with the County Standard criteria. Further, the updated 2025 modeled scenario predicted the existing Lift Station 517 force main and gravity sewer

will meet the design County Standards in five years. However, the estimated maximum velocities are less 2.0 fps in the upstream and downstream gravity sewers at Lift Station Nos. 518 and 521. In addition, the 2025 modeled scenario showed the maximum velocity exceeds 6.0 fps and is approximately 7.3 fps in the force main leaving Lift Station No. 520. The maximum velocity in Lift Station No. 519's force main meets the County Standards criteria; however, it is approximately 2.5 fps. Based on the modeling results, the upstream pipe entering the wet well at Lift Station No. 520 is at 94% full pipe capacity during wet weather conditions. The existing Model has this pipe modeled with a 0.0% slope.

IV.III Projected 10-Year System Hydraulic Evaluation

The Model has related scenarios for 2020, 2025 and 2035. Since the Model does not have a 10-year scenario to use, the 2035 scenario was used for the projected 10-year wastewater system evaluation.

The 10-year projected flows were assigned to the 2035 DWF and WWF scenarios. The future 2035 wet weather hydraulic modeling results are provided in **Figure 10**. The figure shows the pipe velocities, and the gravity main percent full flow. Although both wet and dry weather flow conditions were analyzed, the capacities and velocities in accordance with the County Standards did not change between the two scenarios. Therefore, to reflect the anticipated worst-case condition, only the wet weather modeled results are shown in the figure.

The 10-year system hydraulic analysis did not identify any additional issues when compared with the County Standard criteria. Further, the updated 2035 modeled scenario predicted the existing Lift Station 517 force main and gravity sewer with meet the design County Standards in ten years. However, the estimated velocities are less than 2.0 fps in the upstream and downstream gravity sewers at Lift Station Nos. 518 and 521. In addition, the modeling results identified the maximum velocity is exceeding 6.0 fps in Lift Station No. 520's force main. The maximum velocity in Lift Station No. 519's force main meets the County Standards criteria; however, it is approximately 2.5 fps in Lift Station No. 519's force main. For the upstream pipe entering the wet well at Lift Station No. 520, the Model estimated it is at 96% full pipe capacity during wet weather conditions. The existing Model has this pipe modeled with a 0.0% slope.



Figure 10: Future 2035 System Modeled Velocities and Flow Capacities

V. <u>System Optimization</u>

Kimley-Horn evaluated the Colony Cove south area wastewater system for ways to improve the system configuration. The goal of the optimization was to reduce the number of lift stations in the area to simplify the system, reduce the operating costs, and reduce required maintenance.

The following criteria were used for the system optimization:

- Gravity sewers must maintain minimum slopes as defined in the County Standards
- Minimum of 4 feet distance must be maintained from the lowest invert to the bottom of the wet well

Lowest pipe invert of 18 feet deep (County Standards allow 25 feet; however, it was
decided in the project kickoff meeting, the lowest invert for this area should not
exceed 18 feet deep).

The system optimization considered constructing deeper gravity sewer lines to eliminate existing lift stations and lowering existing lift station wet well depths to accommodate the deeper gravity sewer system. Each optimization option considered the location of the existing wet wells not the current wet well depth.

Option 1

The first optimization option reduces the five existing lift stations to three and is shown in **Figure 11**. The three lift stations that would remain are Lift Station Nos. 517, 519 and 520.

In Option 1, the western part of the system can reroute sewers to eliminate Lift Station No. 518 and maintain the location at Lift Station No. 517 with an incoming sewer invert of approximately 18 feet deep. Based on the results of the evaluation, Lift Station No. 518 the lowest rated station. In addition, Lift Station No. 518 has existing sewers with velocities less than 2.0 fps. Lift Station No. 517 was rated third best in the overall evaluation.

The eastern part of the system can reroute sewers to eliminate Lift Station No. 521 and maintain the location at Lift Station Nos. 519 and 520, with incoming sewer inverts of approximately 16 feet and 14 feet deep, respectively. Based on the results of the evaluation, Lift Station No. 519 is the best rated station. Lift Station No. 520 was rated second worst in the condition assessment evaluation but rated second best in the combined evaluation. Lift Station 521 was rehabilitated in 2019 and is in best compliance with the County Standards and rated overall second (2nd) best in the evaluation.



Figure 11: Optimization Option 1, Lift Station Nos. 517, 519 and 520

Option 2

The second optimization option also reduced the number of lift stations from five to three and is shown in **Figure 12**. The three lift station locations that would remain are Lift Station Nos. 517, 519 and 521.

As with Option 1, the western part of the system can reroute sewers to eliminate Lift Station No. 518 and maintain the location at Lift Station No. 517, with an incoming sewer invert of approximately 18 feet deep. Again, Lift Station No. 517 was rated 3rd best in the overall evaluation and Lift Station No. 518 was rated the worst.

In contrast to Option 1, Lift Station No. 520 would be eliminated instead of Lift Station No. 521, with incoming sewer inverts of approximately 14 feet deep for Lift Station Nos. 519 and 521. Based on the results of the condition assessment, Lift Station No. 520 had the most condition deficiencies and based on the hydraulic evaluation, Lift Station No. 520 has existing force main velocities greater than 6.0 fps. The evaluation defined Lift Station No. 519 and 521 as the two best rated stations. Lift Station No. 519 was rated overall best in combined evaluation but 2nd best in condition assessment evaluation. Lift Station No. 521 was weighed best in the condition assessment evaluation but rated 2nd best in the combined evaluation.

In comparison of Option 1 and Option 2, Option 2 is the more favorable alternative based on the evaluation due to the superior condition of Lift Station 521 as well as the hydraulic issues

present with the force main leaving Lift Station 520.

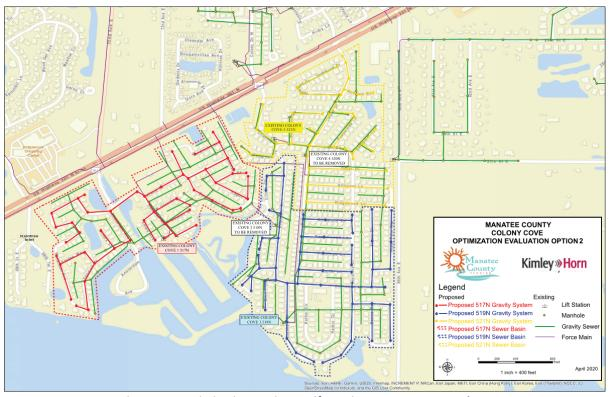


Figure 12: Optimization Option 2, Lift Station Nos. 517, 519 and 521

Option 3

The third optimization option reduces the number of lift stations from five to two and is shown in **Figure 13**. The existing lift station locations were evaluated to determine if the possibility of splitting the flow among two existing stations while still maintaining the optimization criteria. However, the incoming sewer inverts would enter the wet wells deeper than 18 feet. Option 3 considered a new area layout to support a proposed lift station at a different location and eliminates Lift Station Nos. 519, 520, and 521. This option would also require a new lift station easement. Given the geographical layout of the western area, it is necessary to keep a western lift station such as Lift Station No. 517. However, the location of Lift Station No. 517 could move if needed.



Figure 13: Optimization Option 3, Lift Station No. 517 and a New Lift Station

These optimization alternatives will be discussed at a meeting with County staff to determine the best option for the Colony Cove south system. The meeting will present the pros and cons for each alternative and based on the meeting outcome, will dictate the final recommendation option.

APPENDIX A

Deficiency Ranking and Weighting

Deficiency	1. Safety	2. Hydraulics	3. DEP Standards Uniformity	4. Inflow & Infiltration or Structural	5. Functionality	6.0&M Accessibility	7. Aesthetics	8. Service Life	Meets County Standards	Governing Rating Value
No driveway						Χ			No	6
Interior or Exterior Coatings								Χ	No	8
Incoming sewer terminates on side		Χ							No	2
Different model pumps		Χ	Х		Х				No	2
Valves below grade	Х		Х						No	1
Cross piping not coated								Χ	No	8
Hatch material								Χ	No	8
Hatch hinges beyond 90%					Χ				No	5
White plastic fence							Χ		No	7
Single Gate, no lock						Х			No	6
No fence			Х				Х		No	3
No water service	Х					Х			No	1
Single Phase Electric						Х			No	6
Wet well diameter < 5'						Х			No	6
Sewer invert is < 4' from bottom of WW					Х				No	5
Different pump manufacturers		Χ							No	2
T-rails						Х			No	6
PVC piping in FM discharge (1)									No	0
Brass valves						Х		Х	No	6
Checks don't have weighted arms		Χ			Х			Х	No	2
Valve assembly piping is PVC (1)									No	0
Pump out connection is elbow					Х	Х			No	5
Site lighting	Х								No	1
Wet well top to grade > 4-inches	Х								No	1
Fence is bent, misaligned or cracked in sections							Х		No	7
Latch doesn't operate properly						Х			No	6
Cracked concrete slope on top of pads	Х								No	1
Valve hand wheels are cracked/corroded	Х				Χ	Х			No	1
Peeling paint							Х	Χ	No	7
Corroded rebar studs								Х	No	8
Spalling concrete/asphalt	Х					Х	Х		No	1
Water service valves are corroded	Χ				Х	Х			No	1
Cracked vault with water seepage				Х					No	4
Velocities < 2 fps in gravity sewers		Χ	Х						No	2
Velocities > 6 fps in forcemain		Х							No	2

Note:

⁽¹⁾ PVC piping is not in accordance with Manatee County Standards. However, it does not fall into other scoring categories and is scored as zero (0).

APPENDIX B

Lift Stations Condition Deficiency Photos

Lift Station No. 517 Photos of Condition Deficiencies



1. Wet well and valve vault tops are at different elevations and unreinforced concrete is sloped between. Concrete slope is cracked and missing sections



2-3. Valve piping cross is not coated and is corroded; valve hand wheels are corroding



4. Check valves have deteriorated coatings, exposing and corroding metal



5. Fence is bent in sections and latch doesn't work properly

Lift Station No. 518 Photos of Condition Deficiencies



1. Exposed and corroded rebar studs on top of wet well and valve vault



2. Panel has peeling paint



3-4. Valve wheel handwheels (x2) are broken

Lift Station No. 519 Photos of Condition Deficiencies



1. Lock on the valve vault is corroded



2. Asphalt drive is spalling3. Fencing has cracked panels (Photo not available)



4. Water service valves and handles are corroded

Lift Station No. 520 Photos of Condition Deficiencies



1. Fencing is misaligned and cracked



2. Wet well wall is exposed on one side and has 2.25' from top of wet well to the ground



3. Exposed and corroded rebar studs on top of wet well and valve vault



4. Valve vault is cracked below grade and has water seepage (shown in photo)



4. Valve vault is cracked (shown in photo) below grade and has water seepage

EXHIBIT 9, SAMPLE AGREEMENT

DESIGN-BUILD AGREEMENT

for

[PROJECT NAME]

etw en

MANATEE COUNTY (AS OWNER)

and

(AS DESIGN-BUILDER)

TABLE OF CONTENTS FOR DESIGN-BUILD AGREEMENT

		Pag
Artic	ele I – General Provisions	1
11	Owner's Criteria	1
	Owner's Program.	
	Owner's Design Requirements	
	Physical Characteristics.	
	Budget	
	č	
F.	Architect/Engineer, Consultants and Contractors.	
	Additional Criteria.	
	Laws and Regulations.	
I.	Criteria Changes	
1 2	Project Team.	
Δ	Digital Transmissions Project Team Owner's Representative	3
A. R	Owner's Representative. Reviewers. Consultants.	3
Б. С	Consultants	2
D.	Design-Builder's Representative	3
Б. Е.		
1.2	Dispute Possilution	2
1.3	Dispute Resolution Definitions	2
1.4 A.	Agantance	2
В.		<i>3</i>
С.	Application for Fayment	4
D.	Contificate for Do	4
D. Е.	Certificate for Paradext	4
F.	5	4
г. G.		4
H. I.	Days	
1. J.		
J. К.	Design-Build Amendment	
L.	Design-Build Documents	
	e	
M. N.		
O.	Final Completion Date	
P.	Force Majeure	
Q.		
R.		
S.	Notice to Proceed	
T.	Owner.	
U.	1	
V.	•	6
W	Procurement Ordinance	0

X.	Progress Report	
	Project	6
	Project Costs	6
	A. Project Manager	
	B. Project Plans and Specifications	
	Project Schedule	6
	D. Project Site	
	. Punch List Completion Date	7
	. Purchasing Official	7
GC	G. Submittal	
	I. Substantial Completion and Substantially Complete	.7
	Substantial Completion Date	7
JJ.	0.111 1.110 11 0.111	
	K. Work	
LL	. Work Directive Change.	7
Artic	le II – Compensation and Progress Payments	9
		_
	Compensation for Work Performed Prior to Execution of Desig Buil Amendment	8
A.	Timing and Rate.	8
В.	Hourly Rates.	8
2.2	Compensation for Reimbursable Expenses Proc to Specifor of Design-Ruild	
	Amendment	8
A.	Reimbursable Expenses	9
В.	Administrative Fee.	9
C.	Records	9
C. 2.3	Records	9
C. 2.3	Records	9
C. 2.3 2.4	Amendment Reimbursable Expenses Administrative Fee Records Contract Sum and Payment for Co. Performs After Execution of Design-Build Amendment Local Government Prompt Covment Act	9 9 9
2.4	Local Government Frompt Whent A	9
2.4	Records	9 9 9
2.4 Artic	le III – General Requirement of the work	9
2.4 Artic 3.1	le III – General Requirement of the Work	9 9 9
2.4 Artic 3.1 A.	le III – General Requirement of the Work	9 9 9 9
2.4 Artic 3.1 A. B.	le III – General Requirement of the Work	9 9 9 9
2.4 Artic 3.1 A. B. C.	General Requirement of the Work. Licensing Requirements. Design-Builder Representative. Compliance with Design-Build Documents.	9 9 9 9 9
3.1 A. B. C. D.	General Licensing Requirement of the Work Licensing Require ans. Design-Builder Representative. Compliance with Design-Build Documents. Compliance with Applicable Laws.	9 9 9 9 9 9
3.1 A. B. C. D. E.	General Requirement of the Work. General	9 9 9 9 9 9
3.1 A. B. C. D. E. F.	Local Government From Parket A le III – General Requirement of the Work	9 9 9 9 9 9 9 10
3.1 A. B. C. D. E. F. G.	le III – General Requirement of the Work	9 9 9 9 9 9 9 10 10 10
3.1 A. B. C. D. E. F. G. H.	Local Government Tomp When A Licensing Requirement of the Work Licensing Requirement Design-Builder Representative Compliance with Design-Build Documents Compliance with Applicable Laws Violations Acts or Omissions Periodic Meetings. Qualified and Licensed Professionals	9 9 9 9 9 9 9 10 10 10 10
3.1 A. B. C. D. E. F. G. H. I.	Local Government Tomp When A le III – General Requirement of the Work. General	9 9 9 9 9 9 9 10 10 10 10 10
3.1 A. B. C. D. E. F. G. H. I. J.	le III – General Requirement of the Work	9 9 9 9 9 9 10 10 10 10 10
3.1 A. B. C. D. E. F. G. H. I. J. K.	le III – General Requirement of the Work	9 9 9 9 9 9 9 9 10 10 10 10 10 10 11 11
3.1 A. B. C. D. E. F. G. H. I. J. K. L.	le III – General Requirement of the Work. General	9 9 9 9 9 9 9 9 10 10 10 10 10 11 11 11 11
2.4 Artic 3.1 A. B. C. D. E. F. G. H. I. J. K. L.	le III – General Requirement of the Work	9 9 9 9 9 9 9 10 10 10 10 11 11 11 11
2.4 Artic 3.1 A. B. C. D. E. F. G. H. I. J. K. L. M.	le III – General Requiremen o the Work. General	9 9 9 9 9 9 9 9 10 10 10 10 11 11 11 11 11 11
3.1 A. B. C. D. E. F. G. H. I. J. K. L. M. N. O.	le III – General Requirement of the Work. General	9 9 9 9 9 9 9 9 10 10 10 10 11 11 11 11 11 12 13
3.1 A. B. C. D. E. F. G. H. I. J. K. L. M. O. P.	le III – General Requirement of the Work	9 9 9 9 9 9 9 10 10 10 10 11 11 11 11 11 12 13
2.4 Artic 3.1 A. B. C. D. E. F. G. H. I. J. K. L. M. N. O. P. Q.	le III – General Requirement of the Work. General	9 9 9 9 9 9 9 9 10 10 10 10 11 11 11 11 11 12 13

S.	Payment and Performance Bond	15
Artic	le IV – Work Prior to Execution of the Design-Build Amendment	15
4.1	General	15
	Information Submitted.	15
	Advice and Recommendations.	_
	Evaluation of the Owner's Criteria	
	Meetings	
	Report	16
	Review	_
	Preliminary Design	16
	Submittal	16
	Review	
4.4	Design-Builder's Proposal	
A	Design-Builder's Proposal. Submittal.	17
В	3. Local Conditions	18
	2. Design-Build Amendment.	
Artic	le V – Work Following Execution of the Design-Buik Amendment	18
5 1	Construction Documents	18
٨	Propagation: Consistancy	1 0
R	Owner Review	10
5 2	Construction	19
Δ	Commencement	19
R	Construction. Commencement. Pre-Amendment Commencement. Supervision and Control. Inspection	19
C	Supervision and Control	19
D	D. Inspection	19
5.3	Labor and Material	19
A	Labor and Material	19
B	S. Substitutions	19
C	2. Management of Emplo	
5.4	Taxes	
	5 Permits, Fees, Notices ar Compliance with Laws	
A	Permits.	
В	Unanticipated Site Conditions	
	6 Allowances	
	Allowances	
В	S. Owner Selections.	20
	7 Key Personnel, Contractors and Suppliers	
	. Identification.	
	8. Owner Objections	
C		
	8 Documents and Submittals at the Site	21
	9 Use of Site	22
	10 Cutting and Patching	22
	11 Cleanliness	23
	Cleanliness	
	8. Reimbursement to Owner	
5 1	12 Agass to Wark	22

5.13 Construction by Owner or by Separate Contractors	2
A. Owner's Right to Perform Construction and to Award Separate Contracts	2
5.14 Mutual Responsibility	24
A. Coordination of Site Uses	24
B. Reporting of Discrepancies or Defects	24
C. Costs	24
D. Damages	24
E. Cutting and Patching by Owner	24
5.15 Owner's Right to Clean Up	24
Article VI - Changes in the Work	2
6.1 General	
6.2 Minor Changes in the Work	
6.3 Emergencies	2
6.4 Concealed Conditions	2
6.5 Change Orders; Adjustments to Contract Sum	2
6.6 Unit Prices	2
6.7 Owner-Initiated Changes	2
6.8 Unauthorized Work	2
6.9 Defective Work	2
6.10 Estimates for Changes	2
6.10 Estimates for Changes	2
6.12 Changes to Contract Time.	2
Article VII – Owner's Rights and Responsibile 1	2
7.1 General	2
7.1 General	2
B. Owner Decisions	2
7.2 Information and Services Lequ. of the Owner	2
B. Owner Decisions	2
B. Inspections and P ports	2
C. Land Uses D. Cooperation; Penning	2
D. Cooperation; Personng	2
E. Reliance Upon Reports	
F. Notice of Defects	2
G. Communications	2
H. Subsurface Conditions	2
7.3 Submittals	2
A. Review of Submittals	2
B. Notice of Non-Conformance	2
7.4 Site Visits; Limitations	2
7.5 Design-Builder Performance; Limitations	2
7.6 Rejection of Work	3
7.7 Completion Dates	3
7.8 Owner's Right to Stop Work	
7.9 Owner's Right to Carry Out the Work	
7.10 Governmental Body	
7.11 Pre-Completion Acceptance	
7.12 Ownership and Use of Drawings, Specifications and Other Instruments of Service	3 3

Article VIII – Time	30
8.1 Progress and Completion	30
A. Time Limits	
B. Insurance	30
C. Substantial Completion	30
8.2 Delays and Extensions of Time	
A. Owner Delays	
B. Claims for Delay	31
C. Liquidated Damages for Delay	
Article IX – Payment Applications and Project Completion	31
9.1 Contract Sum	
9.2 Schedule of Values	31
9.3 Applications for Payment	31
A. Submittal; Requirements	31
B. Payments for Services Provided	32
C. Warranties	32
9.4 Certificates for Payment 9.5 Decisions to Withhold Certification A. Grounds B. Cure C. Leggerge of Leight Cheeks.	33
9.5 Decisions to Withhold Certification	33
A. Grounds	33
B. Cure	34
C. Issuance of Joint Checks	34
9.6 Progress Payments A. Payment	34
A. Payment.	35
B. Payments by Design-Builder	35
C. Requests for Information.	35
D. Evidence of Payment by Ston-Bury Sr	-30
E. Payments to Suppliers F. Acceptance of Work	35
F. Acceptance of Work.	35
9.7 Failure of Payry at.	35
9.8 Substantial Completica	
A. Substantial Concation Dained	36
B. List of Corrections.	
C. Inspections; Corrections	36
D. Certificate of Substantial Completion	
E. Submittal; Acceptance	
9.9 Partial Occupancy or Use	36
A. Right of Owner	
B. Inspection	
C. Occupancy Shall Not Constitute Acceptance	
9.10 Final Completion and Final Payment	
A. Timely Inspection.	
B. Conditions of Final Payment	
C. Delay; Partial Payment	
D. Waiver of Owner Claims	
E. Waiver of Design-Builder Claims	
	- '
Article X – Protection of Persons and Property	37

10.1 Safety Precautions and Programs	
10.2 Safety of Persons and Property	
A. Prevention	. 37
B. Compliance with Laws and Regulations	38
C. Safeguards	. 38
D. Hazardous Materials	39
E. Remedy of Damages and Losses	39
F. Safety Officer	
G. Loading of Construction Site	
H. Injury or Damage to Person or Property	
10.3 Hazardous Materials	
A. Design-Builder Responsibility	40
B. Owner Responsibility	40
C. Indemnity by Owner	
D. Limitations on Indemnity E. Indemnity by Design-Builder	. 41
10.4 Emergencies	. 41
Article XI – Uncovering and Correction of Work	. 41
11.1 Uncovering of Work	. 41
11.2 Correction of Work	. 41
A. Duty to Correct Work	. 41
11.1 Uncovering of Work. 11.2 Correction of Work. A. Duty to Correct Work. B. After Substantial Completion. C. Removal of Uncorrected Work. D. Cost of Damage to Construction. E. No Limitation on Obligation to a seet Work.	. 41
C. Removal of Uncorrected Work	. 42
D. Cost of Damage to Construction	42
L. NO Limitation on Congation to the Wilk	⊤∠
11.3 Acceptance of Nonconforming Norks.	43
Article XII – Accounting Record ; O. rship of Documents	. 43
12.1 Accounting Regional	. 43
12.1 Accounting Records 12.2 Inspection and Audit 12.3 Access	43
12.3 Access	. 43
12.4 Ownership of Docume s	. 43
Article XIII – Public Contract Laws	43
13.1 Equal Opportunity Employment	
A. Employment	
B. Participation	
13.2 Immigration Reform and Control Act of 1986	
13.3 No Conflict of Interest.	
A. No Interest in Business Activity	
B. No Appearance of Conflict	
13.4 Truth in Negotiations	
13.5 Public Entity Crimes	. 44
Article XIV – Force Majeure, Fire or Other Casualty	. 44
14 1 Force Majeure	44

A. Unavoidable Delays	. 44
B. Concurrent Design-Builder Delays	. 45
C. Notice; Mitigation	
14.2 Casualty; Actions by Owner and Design-Builder	
14.3 Approval of Plans and Specification	
14.4 Notice of Loss or Damage	
Article XV – Representations, Warranties and Covenants	
· · · · · · · · · · · · · · · · · · ·	
15.1 Representations and Warranties of Design-Builder	. 47
15.2 Representations of the Owner	. 49
Article XVI – Termination or Suspension	. 49
16.1 Termination or Suspension Prior to Execution of the Design-Build Amendment	49
A. Design-Builder Suspension of Services	
B. Owner Suspension.	49
C Termination by Design-Ruilder for Suspension	50
C. Termination by Design-Builder for Suspension. D. Termination for Cause. E. Owner Termination for Convenience.	50
E. Owner Termination for Convenience	50
E. Comparation to Design Ruilder	. 50
F. Compensation to Design-Builder	50
A Termination by the Design Dyilder	. 50
A. Termination by the Design-Builder	50
B. Termination by the Owner for Cause	. 31
A Dislate Course d	. 3Z
A. Right to Suspend	. 54
B. Adjustment to Contract Time	. 54
16.4 Termination by the Owner for C. Ven. 15 e	. 54
A. Right to Terminate	. 54
B. Obligation of Design-Buil ler Carle Mination	. 54
A. Right to Suspend	. 54
Article XVII - Claims and Discret P solution	. 54
	<i>-</i> 1
17.1 Claims	
A. Definition	. 54
B. Owner to Decide Disputes	
C. Finality	
D. No Damages for Delay	
E. Permitted Claims Procedure	
F. Contract Claims and Disputes	
G. Claims for Consequential Damages	. 56
Article XVIII – Miscellaneous Provisions	. 56
18.1 Governing Law; Venue	55
18.2 Successors and Assigns	
18.3 Headings and Captions	
18.4 Severability	
18.5 Attorney's Fees and Costs	
18.6 Relationship of the Parties	
A	

18.7 Notices	57
18.8 Public Records Law	.57
18 9 Exhibits	58



DESIGN-BUILD AGREEMENT FOR [PROJECT NAME]

THIS AGREEMENT ("Agreement") is made and entered into by and between Manatee
County, a political subdivision of the State of Florida, referred to herein as "Owner", and the firm
of, incorporated in the State of and registered and licensed to do
business in the State of Florida (License #), referred to herein as "Design-Builder", for
the following project:
WHEREAS, the Owner intends to design, engineer and construct [PROJECT
DESCRIPTION], the improvements being hereinafter referred to and defined as the "Project";
and
WHEREAS, Owner desires Design-Builder to provide the professional design,
architectural, engineering and construction management stryices requisite to the implementation of the Project, and
WHEREAS, in response to Owner's Require or Proposal No (the "RFP"), Design-
Builder has submitted its Proposal (the "RFF") posa") to provide the services.
Builder has submitted its reposar (the Kriti tooss) to provide the services.
NOW THEREFORE, the Own and the Design-Builder, in consideration of the mutual
covenants hereinafter set forth, the su circlest of which is hereby acknowledged, agree as
follows:
ARTICLE I
CENERAL PROVISIONS
1.1 Owner's Criteria. This Agreement is based on the criteria set forth in this Section 1.1,
hereinafter referred to as the Owner's Criteria".

(Note the disposition for the following items by inserting the requested information or a statement such as "not applicable" or "unknown at time of execution." If the Owner intends to provide a set of design documents, and the requested information is contained in the design documents,

identify the design documents and insert "see Owner's design documents" where appropriate)

A. <u>Owner's Program</u>. The Owner's program for the Project:

(Set forth the program, identify documentation in which the program is set forth, or state the manner in which the program will be developed.)

B. <u>Owner's Design Requirements</u>. The Owner's design requirements for the Project and related documentation:

(Identify below, or in an attached exhibit, the documentation that contains the Owner's design requirements, including any performance specifications for the Project.)

C. <u>Physical Characteristics</u>. The Project's physical characteristics:

(Identify or describe, if appropriate, size, location, dimensions, or other pertinent information, such as geotechnical reports, site, boundary and topographic surveys, traffic and utility studies, availability of public and private utilities and services, legal description of the site, etc.)

D. <u>Budget</u>. The Owner's budget for the Work to be provided by the Design-Builder is set forth below:

(Provide total for Owner's budget, and if known, a line item bread wn of costs.)

- E. <u>Milestones</u>. The Owner's design and construct a milestone dates:
- (1) Design phase milestone de ss:
- (2) Submission of Design Quild 's Proposal:
- (3) Phased completion date
- (4) Substantial Completion dates:
- (5) Other mile to chans:
- F. Archie En ineer, Consultants and Contractors. The Owner requires the Design-Builder to retain the ne essary Architect/Engineer, Consultants and Contractors at the Design-Builder's cost. The Achitect/Engineer and any Consultants performing design services shall be selected in accordance with the process set forth in Section 287.055, Florida Statutes.
- G. <u>Additional Criteria</u>. Additional Owner's Criteria upon which the Agreement is based:

(Identify special characteristics or needs of the Project not identified elsewhere, such as sustainability, energy efficiency, and historic preservation requirements.)

H. <u>Laws and Regulations</u>. The Design-Builder shall confirm that the information included in the Owner's Criteria complies with applicable laws, statutes, ordinances, codes, rules and regulations, or lawful orders of public authorities. If the Owner's Criteria conflicts with applicable laws, statutes, ordinances, codes, rules and regulations, or lawful orders of public authorities, the Design-Builder shall notify the Owner of the conflict.

- I. <u>Criteria Changes</u>. If there is a change in the Owner's Criteria, the Owner and the Design-Builder shall execute a Modification in accordance with Article VI.
- J. <u>Digital Transmissions</u>. If Instruments of Service or any other information or documentation is to be transmitted in digital form, the parties shall endeavor to establish necessary protocols governing such transmissions.

1.2 Project Team.

A. <u>Owner's Representative</u>. The Owner identifies the following representative in accordance with Section 7.1.A:

(List name, address and other information.)

B. <u>Reviewers</u>. The person or entities, in addition to the Owner's representative, who are required to review the Design-Builder's Sta mitte's are as follows:

(List name, address and other information.)

C. <u>Consultants</u>. The Owner vill regain the following consultants and separate contractors:

(List discipline, scope of work, and, it wown, Men. & by name and address.)

D. <u>Design-Puilder's representative</u>. The Design-Builder identifies the following representative in accedant, with action 3.1.B:

(List name, address ar other info mation.)

- E. Representatives. Neither the Owner's nor the Design-Builder's representative shall be changed without ten (10) days' written notice to the other party.
- **1.3 Dispute Resolution.** Claims, disputes or other matters in question between the parties to this Agreement shall be resolved as provided in Article XVII hereof.
- **1.4 Definitions.** For purposes of this Agreement, the following terms shall have the following meanings.
- A. <u>Acceptance</u>: The acceptance of the Project into the Owner's operating public infrastructure.
- B. <u>Application for Payment</u>: The form accepted by the Owner's Representative which is to be used by Design-Builder in requesting progress or final payments and which is to include such supporting documentation as is required by the Design-Build Documents.

- C. <u>Architect/Engineer</u>: The Architect/Engineer is the person or entity providing design services for the Design-Builder for all or a portion of the work, and is lawfully licensed to practice architecture or engineering in the State of Florida. The Architect/Engineer is referred to throughout the Design-Build Documents as if singular in number.
- D. <u>Certificate for Payment</u>: The form approved and accepted by the Owner, which is to be used by the Owner in approving progress payments or final payment.
- E. <u>Change Order</u>: A written order signed by the Owner and the Design-Builder authorizing a change in the Project Plans and/or Specifications and, if necessary, a corresponding adjustment in the Contract Sum and/or Contract Time, pursuant to Article VI.
- F. <u>Consultant</u>: A Consultant is a person or entity providing professional services for the Design-Builder for all or a portion of the Work and is eferred to throughout the Design-Build Documents as if singular in number. A Consultant hall be lawfully licensed to provide the required professional services in the State of Florida.
- G. <u>Contractor</u>: A Contractor is a verse or entity performing all or a portion of the construction, required in connection with the Work, for the Design-Builder. A Contractor shall be lawfully licensed in the State of Floria. The Contractor is referred to throughout the Design-Build Documents as if singular in tumbs, and means a Contractor or an authorized representative of the Contractor.
- H. <u>Days</u>: Calendar tay, except when specified differently. When time is referred to in the Design-Build Document, by days, it will be computed to exclude the first and include the last day of such period. It has also lay of any such period falls on a Saturday or Sunday or legal holiday, such day will be optated from the computation.
- I. When modifying the term "Work", referring to Work that is unsatisfactory, faulty of deficier, or does not conform to the Design-Build Documents, or that does not meet the requirement of any inspection, reference standard, test or approval referred to in the Design-Build Documents, or that has been damaged prior to Owner's Representative approval of final payment (unless responsibility for the protection thereof has been assumed by Owner).
- J. <u>Design-Build Amendment</u>: The Design-Build Amendment is the amendment to this Agreement to be executed pursuant to Section 4.4.C., hereof, accepting the Design-Builder's Proposal and setting forth the Contract Sum or guaranteed maximum price, and the Contract Time and Substantial Completion Date.
- K. <u>Design-Build Documents</u>: The Design-Build Documents consist of this Agreement between Owner and Design-Builder and its attached Exhibits (hereinafter, the "Agreement"), other documents listed in this Agreement, and Modifications issued after execution of this Agreement. The Design-Build Documents shall not be construed to create a contractual

relationship of any kind between any persons or entities other than the Owner and the Design-Builder.

- L. <u>Design-Builder</u>: The Design-Builder is the firm identified in the preamble of this Agreement, and is referred to throughout the Design-Build Documents as if singular in number. The term "Design-Builder" means the Design-Builder or the Design-Builder's authorized representative.
- M. <u>Design-Builder's Proposal</u>: The proposal to be prepared by Design-Builder and submitted to Owner pursuant to and in accordance with Section 4.4 of this Agreement.
- N. <u>Field Directive</u>: A written order issued by the Owner or Design-Builder which orders minor changes in the Work, but which does not involve a change in the Contract Sum or the Contract Time.
- O. <u>Final Completion Date</u>: The date up to which the Project is fully constructed and all Work required on the Project and Project Site is fully erformed as verified in writing by the Owner's Representative.
- P. <u>Force Majeure</u>: Those conditions constituting excuse from performance as described in and subject to the conditions so forth. Article XIV.
- Q. <u>Instruments of S. v.</u> Instruments of Service are representations, in any medium of expression now known or later developed, of the tangible and intangible creative work performed by the Design-Lune. Concactor(s), Architect/Engineer and Consultant(s) under their respective agreements. In try tents of Service may include, without limitation, studies, surveys, models, sketcles, grawings, specifications, digital models and other similar materials.
- R. Modification: A Modification is (1) a written amendment to the Agreement signed by both parces, including the Design-Build Amendment, (2) a Change Order, or (3) a Work Directive Change.
- S. <u>Notice to Proceed</u>: Written notice by Owner (after execution of the Design-Build Amendment) to the Design-Builder fixing the date on which the Contract Time will commence to run and on which Design-Builder shall start to perform (ten (10) days from date of such notice) its obligations under the Design-Build Documents.
 - T. Owner: Manatee County, a political subdivision of the State of Florida.
- U. <u>Owner's Representative</u>: The Deputy Director, Project Management, Public Works Department, or such other individual designated by the County Administrator, from time to time, pursuant to written notice in accordance with the Design-Build Documents.

- V. <u>Payment and Performance Bond</u>: The Payment and Performance Bond security posted pursuant to Section 3.1.S to guarantee payment and performance by the Design-Builder of its obligations hereunder.
- W. <u>Procurement Ordinance</u>: The Manatee County Procurement Code, Chapter 2-26 of the Manatee County Code of Laws, as amended from time to time.
- X. <u>Progress Report</u>: A report to Owner that includes all information required pursuant to the Design-Build Documents and submitted in accordance with Section 3.1.J, hereof.
- Y. <u>Project</u>: The total construction of which the Work performed under the Contract Documents may be the whole or a part and which may include construction by Owner and by separate contractors. For the purposes of the Design-Paild Documents, the term Project shall include all areas of proposed improvements and all areas which may reasonably be judged to have an impact on the Project.
- Z. <u>Project Costs</u>: The costs incurred by the Design-Builder to plan, construct and equip the Project and included within, and part as a complete to of, the Contract Sum.
- AA. <u>Project Manager</u>: , the Design-Builder's primary representative or such other individual design at 1 by Jesign-Builder, subject to the prior written consent of Owner.
- BB. <u>Project Plans and Specifications</u>: The one hundred percent (100%) construction drawings and specifications and any changes, supplements, amendments or additions thereto approved by the Owner, which shall also include any construction drawings and final specifications required for the repair or construction of the Project, as provided herein.
- CC. <u>Reject S hedule</u>: The schedule and sequence of events for the commencement, progression of a completion of the Project, developed pursuant to Section 3.1.K, as such schedule may be amended as provided herein.
- DD. <u>Project Site</u>: The site depicted in the Project Plans and Specifications, inclusive of all rights of way, temporary construction easements or licensed or leased sovereign lands.
- EE. <u>Punch List Completion Date</u>: The date set forth in the Certificate of Substantial Completion when all previously incomplete or unsatisfactory items, as identified by the Design-Builder, the Architect/Engineer and/or the Owner shall be completed by the Design-Builder in a competent and workmanlike manner.
- FF. <u>Purchasing Official</u>: The individual designated to serve as the Manatee County Purchasing Official pursuant to the Procurement Ordinance.

- GG. <u>Submittal</u>: A submittal is any submission to the Owner for review and approval demonstrating how the Design-Builder proposes to conform to the Design-Build Documents for those portions of the Work for which the Design-Build Documents require Submittals. Submittals include, but are not limited to, shop drawings, product data, and samples. Submittals are not Design-Build Documents unless incorporated into a Modification.
- HH. <u>Substantial Completion and Substantially Complete</u>: The stage in the progress of the Work when the Work or designated portion thereof is sufficiently complete in accordance with the Design-Build Documents so that the Owner can occupy or utilize the Work for its intended use; provided, however, that as a condition precedent to Substantial Completion, the Owner has received all certificates of occupancy or completion and other permits, approvals, licenses, and other documents from any governmental authority which are necessary for the beneficial occupancy of the Project.
- II. <u>Substantial Completion Date</u>: The date of which the Project is required to be Substantially Complete, as evidenced by (i) the Owner signature on a Certificate of Substantial Completion, (ii) written Acceptance of the Project by the Owner, and (iii) approvals of any other authority as may be necessary or otherwise required.
 - JJ. Unit Price Work: Wor to be paid or in the basis of unit prices.
- KK. <u>Work</u>: The term "Work" name the design, construction, and related services required to fulfill the Design-Builde is blightions under the Design-Build Documents, whether completed or partially completed, and includes all labor, materials, equipment and services provided or to be provided by "example 1. Builder. The Work may constitute the whole or a part of the Project.
- LL. Work Directive Change: A written directive to Design-Builder, issued on or after the effective describe A eement and signed by Owner's Representative, ordering an addition, deletion or a vision. The Vork, or responding to differing or unforeseen physical conditions under which are Work is to be performed or responding to emergencies.

ARTICLE II COMPENSATION AND PROGRESS PAYMENTS

2.1 Compensation for Work Performed Prior to Execution of Design-Build Amendment.

A. <u>Timing and Rate</u>. Unless otherwise agreed in writing pursuant to a Modification, payments for Work performed prior to execution of the Design-Build Amendment shall be made monthly. For the Design-Builder's performance of Work prior to the execution of the Design-Build Amendment, the Owner shall compensate the Design-Builder as follows:

(Insert amount of, or basis for, compensation, including compensation for any sustainability services, or indicate the exhibit in which the information is provided. If there will be a limit on the total amount of compensation for Work performed prior to the execution of the Design-Build Amendment, state the amount of the limit.)

B. <u>Hourly Rates</u>. The hourly billing rates for services of the Design-Builder and the Design-Builder's Architect/Engineer, Consultants and Contractors, if any, are set forth below.

(If applicable, attach an exhibit of hourly billing rates or insert them below.)

Individual or Position

Rate

2.2 Compensation for Reimbursable Expenses Prio. to Execution of Design-Build Amendment.

- A. <u>Reimbursable Expenses</u>. <u>Pointbursable openses</u> are in addition to compensation set forth in Section 2.1.A and 2.1.3 and include expenses, directly related to the Project, incurred by the Design-Builder and the Losign Suilder's Architect/Engineer, Consultants, and Contractors, as follows:
 - (1) Transportation and authorize tout-of-town travel and subsistence;
 - (2) Dedicated data a gramunication services, teleconferences, Project web sites, and extranets,
 - (3) Fees paid for suring approval of authorities having jurisdiction over the Project;
 - (4) Lineary, revoluctions, plots, standard form documents;
 - (5) Posta and ing and delivery;
 - (6) Expense of overtime work requiring higher than regular rates, if authorized in advance by the Owner;
 - (7) Renderings, physical models, mock-ups, professional photography, and presentation materials requested by the Owner;
 - (8) All taxes levied on professional services and on reimbursable expenses; and
 - (9) Other Project-related expenditures, if authorized in advance by the Owner.
- B. <u>Administrative Fee</u>. For Reimbursable expenses, the compensation shall be the expenses the Design-Builder and the Design-Builder's Architect/Engineer, Consultants and Contractor incurred, plus an administrative fee of Percent (%) of the expenses incurred.
- C. <u>Records</u>. Records of Reimbursable Expenses and services performed on the basis of hourly rates shall be available to the Owner at mutually convenient times for a period of two (2) years following execution of the Design-Build Amendment or termination of this Agreement, whichever occurs first.

- 2.3 Contract Sum and Payment for Work Performed After Execution of Design-Build Amendment. For the Design-Builder's performance of the Work after execution of the Design-Build Amendment, the Owner shall pay to the Design-Builder the Contract Sum in current funds as agreed in the Design-Build Amendment.
- **2.4 Local Government Prompt Payment Act.** Payments shall be made by Owner in accordance with the requirements of Section 218.735, Florida Statutes.

ARTICLE III GENERAL REQUIREMENTS OF THE WORK

3.1 General.

- A. <u>Licensing Requirements</u>. The Design-Builder hall comply with any applicable licensing requirements in the State of Florida.
- B. <u>Design-Builder Representative</u>. The Design-Builder all designate in writing a representative who is authorized to act on the Design-Builder's behalf with respect to the Project (the Design-Builder's "authorized representative").
- C. <u>Compliance with Design-But Doe dents</u>. The Design-Builder shall perform the Work in accordance with the Design-Build Doe ment. The Design-Builder shall not be relieved of the obligation to perform the Work in accordance with the Design-Build Documents by the activities, tests, inspections or approval of the twner.
- D. <u>Compliance with Applicable laws</u>. The Design-Builder shall perform the Work in compliance with applicable laws strates, ordinances, codes, rules and regulations, and lawful orders of public authorities. If the Design-Builder performs Work contrary to applicable laws, statutes, ordinances, orders, responsibility for such Work and shall bear the costs attributable to correction.
- E. <u>Violations</u>. Neither the Design-Builder nor any Contractor, Consultant, or Architect shall be obligated to perform any act which they believe will violate any applicable laws, statutes, ordinances, codes, rules and regulations, or lawful orders of public authorities. If the Design-Builder determines that implementation of any instruction received from the Owner, including those in the Owner's Criteria, would cause a violation of any applicable laws, statutes, ordinances, codes, rules and regulations, or lawful orders of public authorities, the Design-Builder shall notify the Owner in writing. Upon verification by the Owner that a change to the Owner's Criteria is required to remedy the violation, the Owner and the Design-Builder shall execute a Modification in accordance with Article VI.

- F. <u>Acts or Omissions</u>. The Design-Builder shall be responsible to the Owner for acts and omissions of the Design-Builder's employees, Architect/Engineer, Consultants, Contractors, and their agents and employees, and other persons or entities performing portions of the Work.
- G. <u>Periodic Meetings</u>. The Design-Builder shall schedule and conduct periodic meetings with the Owner to review matters such as procedures, progress, coordination, and scheduling of the Work.
- H. <u>Qualified and Licensed Professionals</u>. When applicable law requires that services be performed by licensed professionals, the Design-Builder shall provide those services through qualified, licensed professionals. The Owner understands and agrees that the services of the Design-Builder's Architect/Engineer and the Design-Builder's other Consultants are performed in the sole interest of, and for the exclusive benefit of, the Design-Builder.
- I. <u>Permits and Approvals</u>. The Design-Builder, with the assistance of the Owner, shall prepare and file documents required to obtain neces are permits and approvals of governmental authorities having jurisdiction over the Project.
- J. <u>Progress Reports.</u> The Design-Builder stell keep the Owner informed of the progress and quality of the Work. Monthly, or otherwine as a read to by the Owner and Design-Builder, the Design-Builder shall submit when Progress Reports to the Owner, showing estimated percentages of completion and other into ration identified below:
 - (1) Work completed for the pen d:
 - (2) Project schedule (2)
 - (3) Submittal schedule and status report, including a summary of outstanding Submittal;
 - (4) Responses o quests for information to be provided by the Owner;
 - (5) oproved Cange Orders and Change Directives;
 - (6) Pendi That ge Order and Change Directive status reports;
 - (7) Loss and aspection reports;
 - (8) Status Fort of Work rejected by the Owner;
 - (9) Status of Claims previously submitted in accordance with Article XVII;
 - (10) Cumulative total of the Cost of the Work to date including the Design-Builder's compensation and Reimbursable Expenses, if any;
 - (11) Current Project cash-flow and forecast reports; and
 - (12) Additional information as agreed to by the Owner and Design-Builder.

In addition, where the Contract Sum is the Cost of the Work with or without a Guaranteed Maximum Price, the Design-Builder shall include the following additional information in its Progress Reports:

- (1) Design-Builder's work force report;
- (2) Equipment utilization report; and
- (3) Cost summary, comparing actual costs to updated cost estimates.

- K. <u>Design-Builder's Schedules</u>. The Design-Builder, promptly after execution of this Agreement, shall prepare and submit for the Owner's information a schedule for the Work. The schedule, including the time required for design and construction, shall not exceed time limits current under the Design-Build Documents, shall be revised at appropriate intervals as required by the conditions of the Work and Project, shall be related to the entire Project to the extent required by the Design-Build Documents, shall provide for expeditious and practicable execution of the Work, and shall include allowances for periods of time required for the Owner's review and for approval of submissions by authorities having jurisdiction over the Project. The Design-Builder shall perform the Work in general accordance with the most recent schedules submitted to the Owner.
- L. Certifications. Upon the Owner's written request, the Design-Builder shall obtain from the Architect/Engineer Consultants, and Contractor, and furnish to the Owner, certifications with respect to the documents and services provided in the Architect/Engineer, Consultants, and Contractors (a) that, to the best of their know do information and belief, the documents or services to which the certifications relate (i) are consister with the Design-Build Documents, except to the extent specifically identified in the certificate, and (ii) comply with applicable laws, statutes, ordinances, codes, rules and in ulation or lawful orders of public authorities governing the design of the Project, ar (b) at the oner and its consultants shall be entitled to rely upon the accuracy of the re-reservations and statements contained in the certifications. The Design-Builder's Archi t/En, deer, Consultants, and Contractors shall not be required to execute certificates or con s the would require knowledge, services or responsibilities beyond the scope of the

M. Design-Pailder's Samitals.

- Prior to su prission of any Submittals, the Design-Builder shall prepare a Saomittal scredule, and shall submit the schedule for the Owner's approval. The Cour's approval shall not unreasonably be delayed or withheld. The Saomittal schedule shall (i) be coordinated with the Design-Builder's schedule provided in Section 3.1.K, (ii) allow the Owner reasonable time to review Submittals, and (iii) be periodically updated to reflect the progress of the Work. If the Design-Builder fails to submit a Submittal schedule, the Design-Builder shall not be entitled to any increase in Contract Sum or extension of Contract Time based on the time required for review of Submittals.
- (2) By providing Submittals the Design-Builder represents to the Owner that it has (i) reviewed and approved them, (ii) determined and verified materials, field measurements and field construction criteria related thereto, or will do so, and (iii) checked and coordinated the information contained within such Submittals with the requirements of the Work and of the Design-Build Documents.

- (3) The Design-Builder shall perform no portion of the Work for which the Design-Build Documents require Submittals until the Owner has approved the respective Submittal.
- (4) The Work shall be in accordance with approved Submittals except that the Design-Builder shall not be relieved of its responsibility to perform the Work consistent with the requirements of the Design-Build Documents. The Work may deviate from the Design-Build Documents only if the Design-Builder has notified the Owner in writing of a deviation from the Design-Build Documents at the time of the Submittal and a Modification is executed authorizing the identified deviation. The Design-Builder shall not be relieved of responsibility for errors or omissions in Submittals by the Owner's approval of the Submittals.
- All professional design services or certacations to be provided by the Design-Builder, including all drawing calculations, specifications, certifications, shop drawings and other submittals, shall contain the signature and seal of the licensed design professional preparing them. Submittals related to the Work designed or catified by the licensed design professionals, if prepared by their small bear the licensed design professional's written approval. The Owner and its consultants shall be entitled to rely upon the anguacy, accuracy and completeness of the services, certifications for approvals performed by such design professionals.
- N. Warranty The Design-Builder warrants to the Owner that materials and equipment furnished under the sonart with se of good quality and new unless the Design-Build Documents require or permit otherwise. The Design-Builder further warrants that the Work will conform to the requirer ents of the Design-Build Documents and will be free from defects, except for those inherent in the quality of the Work or otherwise expressly permitted by the Design-Builder Documents. Work, naterials, or equipment not conforming to these requirements shall be considered defective. The Disign-Builder's warranty excludes remedy for damage or defect caused by abuse, alterations to the Work not executed by the Design-Builder, improper or insufficient maintenance, improper operation, or normal wear and tear and normal usage. If required by the Owner, the Design-Builder shall furnish satisfactory evidence as to the kind and quality of materials and equipment.
 - O. Royalties, Patents and Copyrights.
 - (1) The Design-Builder shall pay all royalties and license fees.
 - (2) The Design-Builder shall defend suits or claims for infringement of copyrights and patent rights and shall hold the Owner and its separate contactors and consultants harmless from loss on account thereof, but shall not be responsible for such defense or loss when a particular design, process

or product of a particular manufacturer or manufacturers is required by the Owner, or where the copyright violations are required in the Owner's Criteria. However, if the Design-Builder has reason to believe that the design, process or product required in the Owner's Criteria is an infringement of a copyright or a patent, the Design-Builder shall be responsible for such loss unless such information is promptly furnished to the Owner. If the Owner receives notice from a patent or copyright owner of an alleged violation of a patent or copyright, attributable to the Design-Builder, the Owner shall give prompt written notice to the Design-Builder.

P. <u>Indemnification</u>.

- (1) To the fullest extent permitted by law, the Design-Builder shall indemnify ents and employees of any of and hold harmless the Owner, its officers, them from and against claims, damages. I sees and expenses, including but not limited to attorney's fees, arising out for resulting from performance of the Work, provided that such claim, Jama 2, loss or expense is attributable to bodily injury, sich ess, disease death, or to injury to or destruction of tangible property. only the extent caused by the negligent acts or omissign s of he n-Builder, a subcontractor or anyone directly or indired by epologed by them or anyone for whose acts gard s of whether such claim, damage, loss or they may be liable, va p. vy indemnified hereunder. Such obligation expense is caused in part estrued to regate, abridge, or reduce other rights or shall not be hich would otherwise exist as to a party or person obligations of in described in this Section 5.1.P.
- The Design Pender's duty to indemnify and hold harmless the Owner in P. (above still extend to fines, penalties and costs incurred by the Owner as relative any enforcement action taken by local, state, regional or federal regulatory entities. The Owner may deduct any of such fines, penalties and costs are described in this subsection from any unpaid amounts then or thereafter due the Design-Builder. Any of such fines, penalties and costs not so deducted from any unpaid amounts due the Design-Builder shall be payable to the Owner at the demand of the Owner, together with interest from the date of the demand at the maximum allowable rate.
- (3) In claims against any person or entity indemnified under this Section 3.1.P by an employee of the Design-Builder, a subcontractor, anyone directly or indirectly employed by them or anyone for whose acts they may be liable, the indemnification obligation under Section 3.1.P(1) shall not be limited by a limitation on amount or type of damages, compensation or benefits payable by or for the Design-Builder or a subcontractor under workers' compensation acts, disability benefit acts or other employee benefit acts.

- (4) With respect to design, engineering and architectural services, the Design-Builder shall indemnify and hold harmless the Owner and its officers, agents and employees, from liabilities, damages, losses, and costs, including, but not limited to reasonable attorneys' fees, to the extent caused by the negligence, recklessness, or intentionally wrongful conduct of the Design-Builder, its design professionals and other persons employed or utilized by the Design-Builder in the performance of this Agreement, including without limitation, defects in design, or errors or omissions of the Design-Builder that result in material cost increases to the Owner.
- The Design-Builder shall defend the Owner in any action, lawsuit mediation or arbitration arising from the alleged negligence, recklessness or intentionally wrongful conduct of the Design-Builder and other persons employed or utilized by the Design-Builder is the performance of the Work. So long as Design-Builder, through its over coursel, performs its obligation to defend the Owner pursuant to this Section Design-Builder shall not be required to pay the Owner's costs associated with the Owner's participation in the defense.
- Q. <u>Contingent Assignment of Agree nents</u> Lach agreement for a portion of the Work is assigned by the Design-Builder to b. Ow cr, provided that:
 - (1) assignment is effective ally after termination of the Agreement by the Owner for cause pursuant to Sections 16.1 D or 16.2 B, and only for those agreements that he owner accepts by written notification to the Design-Builder and the Achitece Engineer, Consultants, and Contractors whose agreements are accepted for assignment; and
 - (2) signment subject to the prior rights of the surety, if any, obligated under

When the Owner accepts the assignment of an agreement, the Owner assumes the Design-Builder's rights and obligations under the assigned agreement. Upon such assignment, if the Work has been suspended for more than thirty (30) days, the compensation under the assigned agreement shall be equitably adjusted for increases in cost resulting from the suspension. Upon such assignment to the Owner under this Section 3.1.Q, the Owner may further assign the agreement to a successor design-builder or other entity. If the Owner assigns the agreement to a successor design-builder or other entity, the Owner shall nevertheless remain legally responsible for all of the successor design-builder's or other entity's obligations under this agreement.

R. <u>Design-Builder's Insurance</u>. If and to the extent required by the RFP, the Design-Builder shall furnish insurance coverage for (but not necessarily limited to) workers' compensation, commercial general liability, professional liability, auto liability, excess liability, and builder's risk. The Design-Builder shall furnish to the Owner all appropriate policies and Certificate(s) of Insurance as set forth in Exhibit C.

S. Payment and Performance Bond. Prior to the construction commencement date, the Design-Builder shall obtain, for the benefit of and directed to the Owner, a Payment and Performance Bond satisfying the requirements of Section 255.05, Florida Statutes, covering the faithful performance by the Design-Builder of its obligations under the Design-Build Documents, including but not limited to the construction of the Project on the Project site and the payment of all obligations arising thereunder, including all payments to the Architect/Engineer, Contractors, Consultants, laborers, and materialmen. The surety selected by the Design-Builder to provide the Payment and Performance Bond shall be approved by the Owner prior to the issuance of such Bond, which approval shall not be unreasonably withheld or delayed provided that the surety is rated A or better by Best's Key Guide, latest edition. For Changes in the Work that result in an increase in the Contract Sum, Owner reserves the right to require the Design-Builder to secure and deliver additive riders to the Payment and Performance bond.

ARTICLE IV WORK PRIOR TO EXECUTION OF THE DESIGN-BUILD AMENDMENT

4.1 General.

- A. <u>Information Submitted</u>. A v information submitted by the Design-Builder, and any interim decisions made by the Owner shart e for facilitating the design process and shall not modify the Owner's Criteria unless the Covar and Design-Builder execute a Modification.
- B. Advice and Rectain dations. The Design-Builder shall advise the Owner on proposed site use and improvement selections of materials, and building systems and equipment. The Design-Builder shall also provide the Owner with recommendations, consistent with the Owner's Criteria, on constructional ability, availability of materials and labor, time requirements for procyclinent, in allation and construction, and factors related to construction cost including, but no limit to a cost of alternative designs or materials, preliminary budgets, life-cycle data, and possible cost reductions.

4.2 Evaluation of the Owner's Criteria.

A. <u>Meetings</u>. The Design-Builder shall schedule and conduct meetings with the Owner and any other necessary individuals or entities to discuss and review the Owner's Criteria as set forth in Section 1.1. The Design-Builder shall thereafter again meet with the Owner to discuss a preliminary evaluation of the Owner's Criteria. The preliminary evaluation shall address possible alternative approaches to design and construction of the Project and include the Design-Builder's recommendations, if any, with regard to accelerated or fast-track scheduling, procurement, or phased construction. The preliminary evaluation shall consider cost information, constructability, and procurement and construction scheduling issues.

- B. Report. After the Design-Builder meets with the Owner and presents the preliminary evaluation, the Design-Builder shall provide a written report to the Owner, summarizing the Design-Builder's evaluation of the Owner's Criteria. The report shall also include:
 - (1) allocations of program functions, detailing each function and their square foot areas;
 - (2) a preliminary estimate of the cost of the Work, and, if necessary, recommendations to adjust the Owner's Criteria to conform to the Owner's budget;
 - (3) a preliminary schedule, which shall include proposed design milestones; dates for receiving additional information from, or for work to be completed by, the Owner, anticipated date for the Design-Builder's Proposal, and dates of periodic design review sessions with the wner; and
 - (4) the following:

(List additional information, if any, to be in Suded in the Design-Builder's written report.)

C. Review. The Owner shall eviev the Resign-Builder's written report and, if acceptable, provide the Design-Builder with critter consent to proceed to the development of the preliminary design as described in Section 4.3. The consent to proceed shall not be construed to modify the Owner's Criteria unless the Owner and resign-Builder execute a Modification.

4.3 Preliminary Design.

- A. <u>Submitta</u> of the Owner's issuance of a written consent to proceed under Section 4.2.C, the Design By detainall prepare and submit a preliminary design to the Owner. The preliminary design shall include a report identifying any deviations from the Owner's Criteria, and shall include the Noving:
 - (1) confirm don of the allocations of program functions;
 - (2) site plan;
 - (3) building plans, sections and elevations;
 - (4) structural systems;
 - (5) selections of major building systems, including but not limited to mechanical, electrical and plumbing systems; and
 - (6) outline of specifications or sufficient drawing notes describing construction materials.

The preliminary design may include some combination of physical study models, perspective sketches, or digital modeling.

B. <u>Review</u>. The Owner shall review the preliminary design and, if acceptable, provide the Design-Builder with written consent to proceed to development of the Design-

Builder's Proposal. The preliminary design shall not modify the Owner's Criteria unless the Owner and Design-Builder execute a Modification.

4.4 Design-Builder's Proposal.

- A. <u>Submittal</u>. Upon the Owner's issuance of a written consent to proceed under Section 4.3.B, the Design-Builder shall prepare and submit the Design-Builder's Proposal to the Owner. The Design-Builder's Proposal shall include the following:
 - (1) a list of the preliminary design documents and other information, including the Design-Builder's clarifications, assumptions and deviations from the Owner's Criteria, upon which the Design-Builder's Proposal is based;
 - the proposed Contract Sum, including the compensation method and, if based upon the cost of the Work plus a fee, a written statement of estimated cost organized by trade categories, all wances, contingencies, Design-Builder's fee, and other items that compress the Contract Sum;
 - (3) the proposed date the Design-Builder shall a lieve abstantial Completion;
 - (4) an enumeration of any qualifications and exclusions, if applicable;
 - (5) a list of the Design-Builder's low per onnel, Contractors and suppliers; and
 - the date on which the Design-Bunder's Proposal expires.
- B. <u>Local Conditions</u>. Ships on of the Design-Builder's Proposal shall constitute a representation by the Design-Builder that it has visited the site and become familiar with local conditions under which the Work is to be completed.
- C. <u>Design-Puild Ame Imen.</u> If the Owner and Design-Builder agree on a Design-Builder's Proposal, the Owner and Design-Builder shall execute the Design-Build Amendment setting forth the terms of the agreement.

ARTICLE V WORK FOLLOWING EXECUTION OF THE DESIGN-BUILD AMENDMENT

5.1 Construction Documents.

- A. <u>Preparation; Consistency.</u> Upon the execution of the Design-Build Amendment, the Design-Builder shall prepare Construction Documents. The Construction Documents shall establish the quality levels of materials and systems required. The Construction Documents shall be consistent with the Design-Build Documents.
- B. <u>Owner Review</u>. The Design-Builder shall provide the Construction Documents to the Owner for the Owner's information. If the Owner discovers any deviations between the Construction Documents and the Design-Build Documents, the Owner shall promptly

notify the Design-Builder of such deviations in writing. The Construction Documents shall not modify the Design-Build Documents unless the Owner and Design-Builder execute a Modification. The failure of the Owner to discover any such deviations shall not relieve the Design-Builder of the obligation to perform the Work in accordance with the Design-Build Documents.

5.2 Construction.

- A. <u>Commencement</u>. Except as permitted in Section 5.2.B, construction shall not commence prior to execution of the Design-Build Amendment.
- B. <u>Pre-Amendment Commencement</u>. If the Owner and Design-Builder agree in writing, construction may proceed prior to the execution of the Design-Build Amendment. However, such authorization shall not waive the Owner's right reject the Design-Builder's Proposal reflected in the Design-Build Amendment.
- C. <u>Supervision and Control</u>. The Design-Builde shall supervise and direct the Work, using the Design-Builder's best skill and attention. The Design-Builder shall be solely responsible for, and have control over, construction means methods, techniques, sequences and procedures, and for coordinating all portions of the Work under the Agreement, unless the Design-Build Documents give other specific instruction concerning these matters.
- D. <u>Inspection</u>. The Design Builtier shall be responsible for inspection of portions of Work already performed to determine that such portions are in proper condition to receive subsequent Work.

5.3 Labor and Material

- A. Design tile r to Provide. Unless otherwise provided in the Design-Build Documents, the Design builder shall provide and pay for labor, materials, equipment, tools, construction equipment and rachinery, water, heat, utilities, transportation, and other facilities and services, necessary for proper execution and completion of the Work, whether temporary or permanent, and whether or not incorporated or to be incorporated in the Work.
- B. <u>Substitutions</u>. When a material or system is specified in the Design-Build Documents, the Design-Builder may make substitutions only in accordance with Article VI.
- C. <u>Management of Employees</u>. The Design-Builder shall enforce strict discipline and good order among the Design-Builder's employees and other persons carrying out the Work. The Design-Builder shall not permit employment of unfit persons or persons not properly skilled in tasks assigned to them.

5.4 Taxes. The Design-Builder shall pay applicable sales, consumer, use and similar taxes, for the Work provided by the Design-Builder, that are legally enacted when the Design-Build Amendment is executed, whether or not yet effective or merely scheduled to go into effect.

5.5 Permits, Fees, Notices and Compliance with Laws.

- A. <u>Permits</u>. Unless otherwise provided in the Design-Build Documents, the Design-Builder shall secure and pay for the building permit as well as any other permits, fees, licenses, and inspections by government agencies, necessary for proper execution of the Work and Substantial Completion of the Project.
- B. <u>Unanticipated Site Conditions</u>. If, during the Work, the Design-Builder encounters human remains, or recognizes the existence of burial parkers, archaeological sites, or wetlands, not indicated in the Design-Build Documents, the Lesign-Builder shall immediately suspend any operations that would affect them and shall notify be where. Upon receipt of such notice, the Owner shall promptly take any action necessary to obtain governmental authorization required to resume the operations. The Design-Builder shall continue a suspend such operations until otherwise instructed by the Owner but shall continue with all other operations that do not affect those remains or features. Requests for adjustments in the contract Sum and Contract Time arising from the existence of such remains or features may be made as provided in Article VI.

5.6 Allowances.

- A. <u>Allowances</u>. The sig -Builder shall include in the Contract Sum all allowances stated in the Design Build Doments. Items covered by allowances shall be supplied for such amounts, and by such persons or entries as the Owner may direct, but the Design-Builder shall not be required to employ errors or entries to whom the Design-Builder has reasonable objection. Unless other use provided in the Design-Build Documents,
 - (1) answance shall cover the cost to the Design-Builder of materials and equipm at delivered at the site and all required taxes, less applicable trade discounts;
 - (2) the Design-Builder's costs for unloading and handling at the site, labor, installation costs, overhead, profit, and other expenses contemplated for stated allowance amounts, shall be included in the Contract Sum but not in the allowances; and
 - whenever costs are more than or less than allowances, the Contract Sum shall be adjusted accordingly by Change Order. The amount of the Change Order shall reflect (i) the difference between actual costs and the allowances under Section 5.6.A.(1) and (ii) changes in Design-Builder's costs under Section 5.6.A.(2).
- B. <u>Owner Selections</u>. The Owner shall make selections of materials and equipment with reasonable promptness, for allowances requiring Owner selection.

5.7 Key Personnel, Contractors and Suppliers.

- A. <u>Identification</u>. Except for those persons or entities already identified or required in the Design-Build Amendment, the Design-Builder, as soon as practicable after execution of the Design-Build Amendment, shall furnish in writing to the Owner the names of persons or entities (including those who are to furnish materials or equipment fabricated to a special design) proposed for each principal portion of the Work. The Owner may reply within fourteen (14) days to the Design-Builder in writing stating (1) whether the Owner has reasonable objection to any such proposed person or entity or (2) that the Owner requires additional time for review. Failure of the Owner to reply within the 14-day period shall constitute notice of no reasonable objection.
- B. Owner Objections. The Design-Builder shall not employ personnel, or contract with Contractors or suppliers to whom the Owner has made reasonable and timely objection. If the Owner has reasonable objection to a person of each typroposed by the Design-Builder, the Design-Builder shall propose another to whom the Owner has to reasonable objection. If the rejected person or entity was reasonably capable to performing to Work, the Contract Sum and Contract Time shall be increased or decreased by the difference, if any, occasioned by such change, and an appropriate Change Order shall be issue before commencement of the substitute person or entity's Work. However, no increase in the Contract Sum or Contract Time shall be allowed for such change unless the Design Bunker has acted promptly and responsively in submitting names as required.
- C. <u>Changes</u>. If the Pesa requiler changes any of the personnel, Contractors or suppliers identified in the Design-Build. Imenament, the Design-Builder shall notify the Owner and provide the name and quality cases of the new personnel, Contractor or supplier. The Owner may reply within fourteen (14) as to the Design-Builder in writing, stating (1) whether the Owner has reasonable objection to the proposed personnel, Contractor or supplier or (2) that the Owner requires additional tick to review. Failure of the Owner to reply within the 14-day period shall constitute notice of the objection.
- **5.8 Documents and Submittals at the Site.** The Design-Builder shall maintain at the site for the Owner one copy of the Design-Build Documents and a current set of the Construction Documents, in good order and marked currently to indicate field changes and selections made during construction, and one copy of approved Submittals. The Design-Builder shall deliver these items to the Owner in accordance with Section 9.10.B as a record of the Work as constructed.
- **5.9** Use of Site. The Design-Builder shall confine operations at the site to areas permitted by applicable laws, statutes, ordinances, codes, rules and regulations, lawful orders of public authorities, and the Design-Build Documents, and shall not unreasonably encumber the site with materials or equipment.
- **5.10** Cutting and Patching. The Design-Builder shall not cut, patch, or otherwise alter fully or partially completed construction by the Owner or a separate contractor except with written

consent of the Owner and of such separate contractor. Such consent shall not be unreasonably withheld. The Design-Builder shall not unreasonably withhold from the Owner or a separate contractor the Design-Builder's consent to cutting or otherwise altering the Work.

5.11 Cleanliness.

- A. <u>Cleanliness</u>. The Design-Builder shall keep the premises and surrounding area free from accumulation of waste materials or rubbish caused by operations under the Agreement. At completion of the Work, the Design-Builder shall remove waste materials, rubbish, tools, construction equipment, machinery and surplus materials from and about the Project Site.
- B. <u>Reimbursement to Owner</u>. If the Design-Builder fails to clean up as provided in the Design-Build Documents, the Owner may do so and Owner shall be entitled to offset its costs incurred against payments to the Design-Builder.
- **5.12** Access to Work. The Design-Builder shall provide the Owner and its separate contractors and consultants access to the Work in preparation and pages wherever located. The Design-Builder shall notify the Owner regarding Project safety criter, and programs, which the Owner, and its contractors and consultants, shall contrally with while at the site.

5.13 Construction by Owner or by Secrete Contractors.

- A. Owner's Right to Perf in Construction and to Award Separate Contracts.
- (1) The Owner reserves its right to perform construction or operations related to the Project with the Owner's own forces, and to award separate contracts in connection with the portions of the Project, or other construction or operations in the Sice, under terms and conditions identical or substantially cannar to this Contract, including those terms and conditions related to insurate can waiver of subrogation. The Owner shall notify the Design-Builder naims that delay or additional cost is involved because of such action by the Owner, the Design-Builder shall make a Claim as provided in Article XVII.
- When separate contracts are awarded for different portions of the Project or other construction or operations on the site, the term, "Design-Builder" in the Design-Build Documents in each case shall mean the individual or entity that executes each separate agreement with the Owner.
- (3) The Owner shall provide for coordination of the activities of the Owner's own forces, and of each separate contractor, with the Work of the Design-Builder, who shall cooperate with them. The Design-Builder shall participate with other separate contractors and the Owner in reviewing their construction schedules. The Design-Builder shall make any revisions to the

construction schedule deemed necessary after a joint review and mutual agreement. The construction schedules shall then constitute the schedules to be used by the Design-Builder, separate contractors and the Owner until subsequently revised.

(4) Unless otherwise provided in the Design-Build Documents, when the Owner performs construction or operations related to the Project with the Owner's own forces or separate contractors, the Owner shall be deemed to be subject to the same obligations, and to have the same rights, that apply to the Design-Builder under the Agreement.

5.14 Mutual Responsibility.

- A. <u>Coordination of Site Uses</u>. The Design-Builter shall afford the Owner and separate contractors reasonable opportunity for introduction and storage of their materials and equipment and performance of their activities, and shall contact and coordinate the Design-Builder's construction and operations with theirs as required by the Design-Build Documents.
- Reporting of Discrepancies sts. If art of the Design-Builder's В. Work depends upon construction or operations by separate contractor, the Designthe Oyner Builder shall, prior to proceeding with that polyon of the Work, prepare a written report to the Owner, identifying apparent discrepancies der is in the construction or operations by the Owner or separate contractor that would ren be it un vitable for proper execution and results of the Design-Builder's Work. Faily of the N sign-Builder to report shall constitute an contractors' completed or partially completed acknowledgment that the Owner's of construction is fit and proper to receive the Design-Builder's Work, except as to defects not then reasonably discoverable.
- C. The design-Builder shall reimburse the Owner for costs the Owner incurs that are payable to a security contractor because of the Design-Builder's delays, improperly timed activities or defective contraction. The Owner shall be responsible to the Design-Builder for costs the Design-Builder is curs because of a separate contractor's delays, improperly timed activities, damage to the Work or defective construction.
- D. <u>Damages</u>. The Design-Builder shall promptly remedy damage the Design-Builder wrongfully causes to completed or partially completed construction or to property of the Owner or separate contractors as provided in Section 10.2.E.
- E. <u>Cutting and Patching by Owner</u>. The Owner and each separate contractor shall have the same responsibilities for cutting and patching the Work as the Design-Builder has with respect to the construction of the Owner or separate contractors in Section 5.10.
- **5.15 Owner's Right to Clean Up.** If a dispute arises among the Design-Builder, separate contractors and the Owner as to the responsibility under their respective contracts for maintaining

the premises and surrounding area free from waste materials and rubbish, the Owner may clean up and will allocate the cost among those responsible.

ARTICLE VI CHANGES IN THE WORK

- 6.1 General. Changes in the Work may be accomplished after execution of the Agreement, and without invalidating the Contract, by Change Order, Work Directive Change or order for a minor change in the Work, subject to the limitations stated in this Article VI and elsewhere in the Design-Build Documents. A Change Order or Work Directive Change shall be based upon agreement among the Owner and Design-Builder; an order for a minor change in the Work may be issued by the Design-Builder alone. Changes in the Work shall be performed under applicable provisions of the Design-Build Documents, and the Design-Builder shall proceed promptly, unless otherwise provided in the Change Order, Work Directive Change or order for a minor change in the Work.
- 6.2 Minor Changes in the Work. The Corner or Design Builder shall have authority to order minor changes in the Work not involving adjustments of the Contract Sum or extension of the Contract Time and not inconsistent with the interest of the Design-Build Documents. Such change will be effected by written order signal by a Design-Builder and shall be binding on the Owner and Design-Builder. The Design-Builder shall be binding on the Owner and Design-Builder. The Design-Builder shall be determined by a Fold Directive or a Work Directive Change. Documentation of changes shall be determined by the long such on team, and displayed monthly in the progress reports. Because such changes shall not a fect the Contract Sum to be paid to the Design-Builder, they shall not require a Change Processure at to Section 6.6.
- 6.3 Emerge cies. In any emergency affecting the safety of persons or property, the Design-Builder shall act at the discretion to prevent threatened damage, injury, or loss. Any increase in the Contract sum of extension of time claimed by the Design-Builder because of emergency Work shall be determined as provided in Section 6.6. However, whenever practicable, the Design-Builder shall obtain verbal concurrence of the Owner's authorized representative where the act will or may affect the Contract Sum or Contract Time.
- 6.4 Concealed Conditions. If the Design-Builder encounters conditions at the site that are (1) subsurface or otherwise concealed physical conditions that differ materially from those indicated in the Design-Build Documents or (2) unknown physical conditions of an unusual nature, that differ materially from those ordinarily found to exist and generally recognized as inherent in construction activities of the character provided for in the Design-Build Documents, the Design-Builder shall promptly provide notice to the Owner before conditions are disturbed and in no event later than ten (10) days after first observance of the conditions. The Owner will promptly investigate such conditions and, if the Owner determines that they differ materially and cause an increase or decrease in the Design-Builder's cost of, or time required for, performance of any part of the Work, will recommend an equitable adjustment in the Contract Sum or Contract Time, or

both. If the Owner determines that the conditions at the site are not materially different from those indicated in the Design-Build Documents and that no change in the terms of the Contract is justified, the Owner shall promptly notify the Design-Builder in writing, stating the reasons. If Design-Builder disputes the Owner's determination or recommendation, it may proceed as provided in Article XVII.

6.5 Change Orders; Adjustments to Contract Sum.

The increase or decrease in the Contract Sum resulting from a change authorized pursuant to the Design-Build Documents shall be determined:

- (1) By mutual acceptance of a lump sum amount properly itemized and supported by sufficient substantiating data to permit evaluation by the Owner; or
- (2) By unit prices stated in the Agreement or sur eque dy agreed upon; or
- (3) By any other method mutually gree ble to Ovner and Design-Builder.

If Owner and Design-Builder are unable to agree upon acreases or decreases in the Contract Sum and the Design-Builder certifies that the workneeds to be commenced prior to any such agreement, the Design-Builder, provided it receives a whom Conge Order signed by or on behalf of the Owner, shall promptly proceed with the Work incolved. The cost of such Work shall then be determined on the basis of the reasonat sea en itures of those performing the Work attributed to the change. However, in the event a Change Order is issued under these conditions, the Owner will establish an estimated cost of the Work and the Design-Builder shall not perform any Work whose cost exceeds that estimate without prior written approval by the Owner. In such case, the Design-Builder shall be and prisent in such form as the Owner may prescribe an itemized accounting, together with any agriculture supporting data of the increase in overall costs of the Project. The amount of any decrease in the Contract Sum to be allowed by the Design-Builder to the Owner for any deletion or change which results in a net decrease in costs will be the amount of the actual net decrease.

- **6.6 Unit Prices.** If unit prices are stated in the Design-Build Documents or subsequently agreed upon, and if the quantities originally contemplated are so changed in a proposed Change Order that application of the agreed unit prices to the quantities of Work proposed will cause substantial inequity to the Owner or Design-Builder, the applicable unit prices and Contract Sum shall be equitably adjusted.
- **6.7 Owner-Initiated Changes.** Without invalidating the Agreement and without notice to any Surety, Owner may, at any time, order additions, deletions or revisions in the Work. These will be authorized by a written amendment, a Field Directive, a Change Order, or a Work Directive Change, as the case may be. Upon receipt of any such document, Design-Builder shall promptly proceed with the Work involved which will be performed under the applicable conditions

of the Design-Build Documents (except as otherwise specifically provided). A Work Directive Change may not change the Contract Sum or the Contract Time; but is evidence that the parties expect that the change directed or documented by a Work Directive Change will be incorporated in a subsequently issued Change Order following negotiations by the parties as to its effect, if any, on the Contract Sum or Contract Time.

- **6.8** Unauthorized Work. Design-Builder shall not be entitled to an increase in the Contract Sum or an extension of the Contract Time with respect to any Work performed that is not required by the Design-Build Documents.
- 6.9 **Defective Work.** Owner and Design-Builder shall execute appropriate Change Orders (or written amendments) covering changes in the Work which are ordered by Owner because of Defective Work, or which may be required because of acceptance of Defective Work, without adjustment to the Contract Sum.
- 6.10 Estimates for Changes. At any time Owner may need est a quotation from Design-Builder for a proposed change in the Work. Within twenty-one (2) calcular days after receipt, Design-Builder shall submit a written and detailed proposal for an acrease or decrease in the Contract Sum or Contract Time for the proposed change. Owner shall have twenty-one (21) calendar days after receipt of the detailed proposal to respect on writing. The proposal shall include an itemized estimate of all costs and one for performance that will result directly or indirectly from the proposed change. Unless otherwise directed, itemized estimates shall be in sufficient detail to reasonably permit an analysis by Owner of all material, labor, equipment, subcontracts, overhead costs and feer and shall carer all Work involved in the change, whether such Work was deleted, added, change for invected. Notwithstanding the request for quotation, Design-Builder shall carry on the Work and maintain the progress schedule. Delays in the submittal of the written and detailed, proposal will be considered non-prejudicial.
- 6.11 Form of Troposed Changes. The form of all submittals, notices, Change Orders and other documents permit of sequired to be used or transmitted under the Design-Build Documents shall be determined by the Owner. Standard Owner forms shall be utilized.
- 6.12 Changes to Contract Time. The Contract Time may only be changed pursuant to a Change Order or a written amendment to the Design-Build Documents. Any claim for an extension or shortening of the Contract Time shall be based on written notice delivered by the party making the claim to the other party. Notice of the extent of the claim with supporting data shall be delivered within fifteen (15) days from detection or beginning of such occurrence and shall be accompanied by the claimant's written statement that the adjustment claimed is the entire adjustment to which the claimant has reason to believe it is entitled because of the occurrence of said event. The Contract Time will be extended in an amount equal to time lost due to delays beyond the control of Design-Builder. Such delays shall include, but not be limited to, acts or neglect by Owner or others performing additional Work; or to fires, floods, epidemics, abnormal weather conditions or acts of God. Failure to deliver a written notice of claim within the requisite 15-day period shall constitute a waiver of the right to pursue said claim.

ARTICLE VII OWNER'S RIGHTS AND RESPONSIBILITIES

7.1 General.

- A. <u>Authority of Owner's Representative</u>. The Owner shall designate in writing a representative (the Owner's "authorized representative") who shall have express authority to bind the Owner with respect to all Project matters requiring the Owner's approval or authorization.
- B. <u>Owner Decisions</u>. The Owner shall render decisions in a timely manner and in accordance with Design-Builder's schedule agreed to by the Owner.

7.2 Information and Services Required of the Owner.

- A. <u>Promptness</u>. The Owner shall furnish ir ormation or services required of the Owner by the Design-Build Documents with reasonable propertiess.
- B. <u>Inspections and Reports</u>. The Owner shall provide, to the extent under the Owner's control and if not required by the Design-Builder, the results and reports of prior tests, inspections or investigations conducted for the Project involving structural or mechanical systems, chemical, as and water pollution, hazardous materials, or environmental and subsurface conditions and in a mation regarding the presence of pollutants at the Project site. Upon receipt of a written report of the Design-Builder, the Owner shall also provide surveys describing physical character the legal limitations and utility locations for the site of the Project, and a legal description of the site under the Owner's control.
- C. <u>Land Use</u> A Own shall promptly obtain easements, zoning variances, and legal authorizations or entitle news regarding site utilization where essential to the execution of the Project.
- D. <u>Coperation</u>; Permitting. The Owner shall cooperate with the Design-Builder in securing building as a other permits, licenses and inspections.
- E. <u>Reliance Upon Reports</u>. The services, information, surveys and reports required to be provided by the Owner under this Agreement, shall be furnished at the Owner's expense, and except as otherwise specifically provided in this Agreement or elsewhere in the Design-Build Documents or to the extent the Owner advises the Design-Builder to the contrary in writing, the Design-Builder shall be entitled to rely upon the accuracy and completeness thereof. In no event shall the Design-Builder be relieved of its responsibility to exercise proper precautions relating to the safe performance of the Work.
- F. <u>Notice of Defects</u>. If the Owner observes or otherwise becomes aware of a fault or defect in the Work or non-conformity with the Design-Build Documents, the Owner shall give prompt written notice thereof to the Design-Builder.

- G. <u>Communications</u>. Except as otherwise provided in the Design-Build Documents or when direct communications have been specially authorized, the Owner shall communicate through the Design-Builder with persons or entities employed or retained by the Design-Builder.
- H. <u>Subsurface Conditions</u>. Unless required by the Design-Build Documents to be provided by the Design-Builders, the Owner shall, upon request from the Design-Builder, furnish the services of geotechnical engineers or other consultants for investigation of subsurface, air and water conditions when such services are reasonably necessary to properly carry out the design services furnished by the Design-Builder. In such event, the Design-Builder shall specify the services required. Such services may include, but are not limited to, test borings, test pits, determinations of soil bearing values, percolation tests, evaluations of hazardous materials, ground erosion and resistivity tests, and necessary operations for anticipating subsoil conditions. The services of geotechnical engineer(s) or other consultants shall include preparation and submission of all appropriate reports and professional recommendations.

7.3 Submittals.

- all review and approve or take other Review of Submittals. The Q A. appropriate action on Submittals. Review of Somita's is conducted for determining the accuracy and completeness of other details, such a dimensions and quantities, or for substantiating instructions for installation or performance Sequencent or systems, or for determining that the Submittals are in conformance with the Les m-B 3d Documents, all of which remain the responsibility of the Design-Builder required by the Design-Build Documents. The Owner's action will be taken in accordance when the su mittal schedule approved by the Owner. In the absence of an approved submitted schedul, the owner shall accomplish the review of submittals and return same to Design-Buil er whin for teen (14) days. The Owner's review of Submittals shall not relieve the Design-Build reaches oligations under Sections 3.1.M, 3.1.N, and 5.2.C. The constitute approval of safety precautions or, unless otherwise specifically Owner's review shall p stated by the Owner, ction means, methods, techniques, sequences or procedures. The Owner's approval as a spec ic item shall not indicate approval of an assembly of which the item is a component.
- B. <u>Notice of Non-Conformance</u>. Upon review of the Submittals required by the Design-Build Documents, the Owner shall notify the Design-Builder of any non-conformance with the Design-Build Documents the Owner discovers.
- **7.4 Site Visits; Limitations.** Visits to the site by the Owner shall not be construed to create an obligation on the part of the Owner to make onsite inspections to check the quality or quantity of the Work. The Owner shall neither have control over or charge of, nor be responsible for, the construction means, methods, techniques, sequences or procedures, or for the safety precautions and programs in connection with the Work, because these are solely the Design-Builder's rights and responsibilities under the Design-Build Documents.

- **7.5 Design-Builder Performance; Limitations.** The Owner shall not be responsible for the Design-Builder's failure to perform the Work in accordance with the requirements of the Design-Build Documents. The Owner shall not have control over or charge of, and will not be responsible for acts or omissions of the Design-Builder, Architect/Engineer, Consultants, Contractors, or their agents or employees, or any other persons or entitles performing portions of the Work for the Design-Builder.
- **7.6 Rejection of Work.** The Owner has the authority to reject Work that does not conform to the Design-Build Documents. The Owner shall have authority to require inspection or testing of the Work, whether or not such Work is fabricated, installed or completed. However, neither this authority of the Owner nor a decision made in good faith either to exercise or not to exercise such authority shall give rise to a duty or responsibility of the Owner to the Design-Builder, the Architect/Engineer, Consultants, Contractors, material and equipment suppliers, their agents or employees, or other persons or entities performing portions of the Work.
- 7.7 Completion Dates. The Owner shall determine the late or dates of Substantial Completion in accordance with Section 9.8 and the date of final impletion in accordance with Section 9.10.
- 7.8 Owner's Right to Stop Work. If the Design-Build A fails to correct Work which is not in accordance with the requirements of the Design-Build Documents as required by Section 11.2 or persistently fails to carry out Work access ance with the Design-Build Documents, the Owner may issue a written order to the Design Builder to stop the Work, or any portion thereof, until the cause for such order has been elimicated showever, the right of the Owner to stop the Work shall not give rise to a duty on the part of the Owner to exercise this right for the benefit of the Design-Builder or any other person of entity.
- 7.9 Owner's Right to Care On the Work. If the Design-Builder defaults or neglects to carry out the Work of accordance with the Design-Build Documents and fails within a ten-day period after receipt of written on the from the Owner to commence and continue correction of such default or neglect with dilitence and promptness, the Owner may, without prejudice to other remedies the Owner may have, correct such deficiencies. In such case, an appropriate Change Order shall be issued deducting from payments then or thereafter due the Design-Builder the reasonable cost of correcting such deficiencies. If payments then or thereafter due the Design-Builder are not sufficient to cover such amounts, the Design-Builder shall pay the difference to the Owner. Notwithstanding any other provisions in the Design-Build Documents to the contrary, the Owner shall be entitled to bring a direct action in the Circuit Court to recover such costs.
- **7.10 Governmental Body.** The Design-Builder recognizes that the Owner is a governmental body with certain procedural requirements to be satisfied. The Design-Builder has and will make reasonable allowance in its performance of services for such additional time as may be required for approvals and decisions by the Owner and any other necessary government agency.
- **7.11 Pre-Completion Acceptance.** The Owner shall have the right to take possession of and use any completed portions of the Work, although the time for completing the entire Work

or such portions may not have expired, but such taking possession and use shall not be deemed an acceptance of any Work not completed in accordance with the Design-Build Documents.

7.12 Ownership and Use of Drawings, Specifications and Other Instruments of Service.

- (1) The Design-Builder and the Design-Builder's Consultants shall be deemed the authors and owners of their respective Instruments of Service, including the Project Plans and Specifications, and will retain all common law, statutory and other reserved rights, including copyrights. Submittal or distribution to meet official regulatory requirements or for other purposes in connection with this Project is not to be construed as publication in derogation of the Design-Builder's and the Design-Builder's Consultants' reserved rights.
- The Design-Builder, Contractors and material of equipment suppliers are authorized to use and reproduce the drawings and specifications provided to them solely and exclusively for executions of the work. All copies made under this authorization shall beat the copyright office, if any, shown on the Project Plans and Specifications or other Instruments of Service. Notwithstanding the reserved right is set for an Section 7.12(1), the Owner shall have the right at all lones to use the Design-Builder's and the Design-Builder's Consultants estructure at sof Service in execution of the Work. The Owner's rights of usage shall curvive any termination of this Agreement pursuant to Article XVI. The Design-Builder, Contractors, and material or equipment supposites can not use the drawings or specifications on other projects or for additions to this Project outside the scope of the Work without the specific written consent of the Owner.

ARTICLE VIII TIME

8.1 Progress and Completion.

- A. <u>Time Limits</u>. Time limits are of the essence in this Agreement. By executing the Design-Build Amendment, the Design-Builder confirms that the Contract Time is a reasonable period for performing the Work.
- B. <u>Insurance</u>. The Design-Builder shall not, except by agreement of the Owner in writing, commence the Work prior to the effective date of insurance required by this Agreement. The Contract Time shall not be adjusted because of the Design-Builder's failure to obtain insurance required under this Agreement.
- C. <u>Substantial Completion</u>. The Design-Builder shall proceed expeditiously with adequate forces and shall achieve Substantial Completion within the Contract Time.

8.2 Delays and Extensions of Time.

- A. Owner Delays. If the Design-Builder is delayed at the time in the commencement or progress of the Work by an act or neglect of the Owner or of a consultant or separate contractor employed by the Owner, or by changes ordered in the Work by the Owner, or by labor disputes, fire, unusual delay in deliveries, unavoidable casualties or other causes beyond the Design-Builder's control, or by delay authorized by the Owner pending resolution pursuant to Article XVII hereof, or by other causes that the Owner determines may justify delay, then the Contract Time shall be extended by Change Order for such reasonable time as the Owner may determine.
- B. <u>Claims for Delay</u>. Claims relating to time shall be made in accordance with applicable provisions of Article XVII.
- C. th essence in the Design-Build <u>Liquidated Damages for Delay</u>. Time is a Documents and all obligations thereunder. If the Design-Build, fails to achieve Substantial Completion of the Work within the Contract Time and cotherwise is a fired by the Design-Build Documents, the Owner shall be entitled to retain or real com the Design-Builder, as liquidated damages and not as a penalty, the sum of \$ commencing upon the first day contiding until the actual date of Substantial following expiration of the Contract Time and Completion. Such liquidated damages are eed to be a reasonable estimate of damages eby the Owner will incur because of delayed an eletic of the Work. The Owner may deduct liquidated damages as described in this paragraph from any unpaid amounts then or thereafter due the Design-Builder under this Agreen, a. Any liquidated damages not so deducted from any unpaid amounts due the Design Ruilder shall be payable to the Owner at the demand of the Owner, together with interest from the a teache de and at the maximum allowable rate.

ARTICLE IX PAYME. APPLICATIONS AND PROJECT COMPLETION

- **9.1** Contract Sum. The Contract Sum shall be stated in the Design-Build Amendment.
- **9.2** Schedule of Values. Where the Contract Sum is based on a stipulated sum or guaranteed maximum price, the Design-Builder, prior to the first Application for Payment after execution of the Design-Build Amendment, shall submit to the Owner a schedule of values allocating the entire Contract Sum to the various portions of the Work and prepared in such form and supported by such data to substantiate its accuracy as the Owner may require. This schedule, unless objected to by the Owner, shall be used as a basis for reviewing the Design-Builder's Applications for Payment.

9.3 Applications for Payment.

- A. <u>Submittal; Requirements</u>. At least ten (10) days before the date established for each progress payment, the Design-Builder shall submit to the Owner an itemized Application for Payment for completed portions of the Work. The application shall be notarized, if required, and supported by data substantiating the Design-Builder's right to payment as the Owner may require, such as copies of requisitions from the Architect/Engineer, Consultants, Contractors, and material suppliers, and shall reflect retainage if provided for in the Design-Build Documents.
 - (1) As provided in Section 6.6, Applications for Payment may include requests for payment because of changes in the Work that have been promptly authorized by Work Directive Changes, or by interim determinations of the Owner but not yet included in Change Orders.
 - Applications for Payment shall not include requests for portions of the Work for which the Design-Builder des not intend to pay the Architect/Engineer Consultant, Contract, and Aaterial supplier, or other persons or entities providing services or work of the Design-Builder, unless such Work has been performed by others when the Design-Builder intends to pay.
- B. Payments for Services Proceed. Unless of derwise provided in the Design-Build Documents, payments shall be made for services provided as well as materials and equipment delivered and suitably stored at a site or subsequent incorporation in the Work. If approved in advance by the Owner, payment in a sin larly be made for materials and equipment suitably stored off the site at a location agreed in criting. Payment for materials and equipment stored on or off the site shall be continued upon compliance by the Design-Builder with procedures satisfactory to the Owner to establish the Owner's title to such materials and equipment or otherwise to protect the Owner statement, and shall include the costs of applicable insurance, storage and transportation to the life or such materials and equipment stored off the site.
- C. Warrant. The Design-Builder warrants that title to all Work, other than Instruments of Service, covered by an Application for Payment will pass to the Owner no later than the time of payment. The Design-Builder further warrants that, upon submittal of an Application for Payment, all Work for which a Certificate for Payment has been previously issued and payments received from the Owner shall, to the best of the Design-Builder's knowledge, information and belief, be free and clear of liens, claims, security interests or encumbrances in favor of the Design-Builder, Architect/Engineer, Consultants, Contractors, material suppliers, or other persons or entities entitled to make a claim by reason of having provided labor, materials and equipment relating to the Work.
- **9.4** Certificates for Payment. The Owner shall, within seven days after receipt of the Design-Builder's Application for Payment, issue to the Design-Builder a Certificate for Payment indicating the amount the Owner determines is properly due, and notify the Design-Builder in writing of the Owner's reasons for withholding certification in whole or in part as provided in Section 9.5.A.

9.5 Decisions to Withhold Certification.

- A. Grounds. The Owner may withhold a Certificate for Payment in whole or in part to the extent reasonably necessary to protect the Owner due to the Owner's determination that the Work has not progressed to the point indicated in the Design-Builder's Application for Payment, or the quality of the Work is not in accordance with the Design-Build Documents. If the Owner is unable to certify payment in the amount of the Application, the Owner will notify the Design-Builder as provided in Section 9.4. If the Design-Builder and Owner cannot agree on a revised amount, the Owner will promptly issue a Certificate for Payment for the amount that the Owner deems to be due and owing. The Owner may also withhold a Certificate for Payment or, because of subsequently discovered evidence, may nullify the whole or a part of a Certificate for Payment previously issued to such extent as may be necessary to protect the Owner from loss for which the Design-Builder is responsible because of:
 - (1) defective Work, including design and construction, not remedied;
 - (2) third party claims filed or reasonable evid no indicating probable filing of such claims unless security acceptable to the Over is provided by the Design-Builder;
 - (3) failure of the Design-Builds: it make payments properly to the Architect/Engineer Consultants, onthe tree or others, for services, labor, materials or equipment;
 - reasonable evidence but the Work cannot be completed for the unpaid balance of the Contracts m;
 - (5) damage to the Owner of a stagrate contractor;
 - (6) reasonable evidence that the Work will not be completed within the Contract Time, and that the unpaid balance would not be adequate to cover actual or "qualified da hages for the anticipated delay; or
 - repeated fally to earry out the Work in accordance with the Design-Build
- B. <u>Cere</u>. When the above reasons for withholding certification are removed, certification will be made for anounts previously withheld.
- C. <u>Issuance of Joint Checks</u>. If the Owner withholds certification for payment under Section 9.5.A(3), the Owner may, at its sole option, issue joint checks to the Design-Builder or any Consultants, Contractor, material or equipment suppliers, or other persons or entities providing services or work for the Design-Builder to whom the Design-Builder failed to make payment for Work properly performed or material or equipment suitably delivered.

9.6 Progress Payments.

A. <u>Payment</u>. After the Owner has issued a Certificate for Payment, the Owner shall make payment in the manner and within the time provided in the Design-Build Documents.

- B. Payments by Design-Builder. The Design-Builder shall pay each Architect/Engineer Consultant, Contractor, and other person or entity providing services or work for the Design-Builder no later than the time period required by applicable law, but in no event more than seven days after receipt of payment from the Owner the amount to which the Architect/Engineer Consultant, Contractor, and other person or entity providing services or work for the Design-Builder is entitled, reflecting percentages actually retained from payments to the Design-Builder on account of the portion of the Work performed by the Architect/Engineer, Consultant, Contractor, and other person or entity. The Design-Builder shall, by appropriate agreement with each Architect/Engineer, Consultant, Contractor, and other person or entity providing services or work for the Design-Builder, require each Architect/Engineer, Consultant, Contractor, and other person or entity providing services or work for the Design-Builder to make payments to subcontractors in a similar manner.
- C. Requests for Information. The Owner will on request and if practicable, furnish to the Architect/Engineer, a Consultant, Contractor, any other terson or entity providing services or work for the Design-Builder, information regards a precentages of completion or amounts applied for by the Design-Builder and action taken by the Owner on account of portions of the Work done by such Architect/Engineer, Consultant, Contractor and other person or entity providing services or work for the Design-Builder.
- D. <u>Evidence of Payment b. Design-Builder</u>. The Owner has the right to request written evidence from the Design-Rulder at the Design-Builder has properly paid the Architect/Engineer Consultants, Contractors, as I other persons or entities providing services or work for the Design-Builder, amount agaid by the Owner to the Design-Builder for the Work. If the Design-Builder fails to furnish such evidence within seven (7) days, the Owner shall have the right to contact the Architect/Engineer Consultants and Contractors to ascertain whether they have been properly paid. The Owner than lower in obligation to pay or to see to the payment of money to a Consultant or Contractor, except as may otherwise be required by law.
- E. Payre to Suppliers. Design-Builder payments to material and equipment suppliers shan be tree ed in a manner similar to that provided in Sections 9.6.B, 9.6.C and 9.6.D.
- F. <u>Acceptance of Work</u>. A Certificate for Payment, a progress payment, or partial or entire use or occupancy of the Project by the Owner shall not constitute acceptance of Work not in accordance with the Design-Build Documents.
- **9.7 Failure of Payment.** If the Owner does not issue a Certificate for Payment, through no fault of the Design-Builder, within the time required by the Design-Build Documents, then the Design-Builder may, upon seven additional days' written notice to the Owner, stop the Work until payment of the amount owing has been received. The Contract Time shall be extended appropriately and the Contract Sum shall be increased by the amount of the Design-Builder's reasonable costs of shut-down, delay and start-up.

9.8 Substantial Completion.

- A. <u>Substantial Completion Defined</u>. Substantial Completion shall be as defined in Section 1.4. The date of Substantial Completion is the date certified by the Owner in accordance with this Section 9.8.
- B. <u>List of Corrections</u>. When the Design-Builder considers that the Work, or a portion thereof which the Owner agrees to accept separately, is substantially complete, the Design-Builder shall prepare and submit to the Owner a comprehensive list of items to be completed or corrected prior to final payment. Failure to include an item on such list does not alter the responsibility of the Design-Builder to complete all Work in accordance with the Design-Build Documents.
- C. <u>Inspections</u>; <u>Corrections</u>. Upon receipt of the Design-Builder's list, the Owner shall make an inspection to determine whether the Work of designated portion thereof is substantially complete. If the Owner's inspection discloses any atem, thether or not included on the Design-Builder's list, which is not sufficiently complete in a container with the Design-Build Documents so that the Owner can occupy or utilize the Work or designated portion thereof for its intended use, the Design-Builder shall, before issuance of the certificate of Substantial Completion, complete or correct such item upon patification by the Owner. In such case, the Design-Builder shall then submit a request for nother inspection by the Owner to determine Substantial Completion.
- D. <u>Certificate of Substanta Con detion</u>. When the Work or designated portion thereof is substantially complete, the Rosign-Builder will prepare for the Owner's signature a Certificate of Substantial Completion, establish responsibilities of the Owner and Design-Builder for security, maintenance, heat, utilities, lomage to the Work and insurance, and fix the Punch List Completion Date. Warranties required by the Design-Build Documents shall commence on the date of Substantial Completion of the Work or designated portion thereof unless otherwise provided in the Certificate of Constantial Completion.
- E. <u>Submitter</u>, Acceptance. The Certificate of Substantial Completion shall be submitted by the Design-Builder to the Owner for written acceptance of responsibilities assigned to it in the Certificate. Upon the Owner's acceptance, and consent of surety, if any, the Owner shall make payment of retainage applying to the Work or designated portion thereof. Payment shall be adjusted for Work that is incomplete or not in accordance with the requirements of the Design-Build Documents.

9.9 Partial Occupancy or Use.

A. <u>Right of Owner</u>. The Owner may occupy or use any completed or partially completed portion of the Work at any stage when such portion is designated by separate agreement with the Design-Builder, provided such occupancy or use is authorized by public authorities having jurisdiction over the Project. Such partial occupancy or use may commence whether or not the portion is substantially complete, provided the Owner and Design-Builder have accepted in

writing the responsibilities assigned to each of them for payments, retainage, if any, security, maintenance, heat, utilities, damage to the Work and insurance, and have agreed in writing concerning the period for correction of the Work and commencement of warranties required by the Design-Build Documents. When the Design-Builder considers a portion substantially complete, the Design-Builder shall prepare and submit a list to the Owner as provided under Section 9.8.B. Consent of the Design-Builder to partial occupancy or use shall not be unreasonably withheld. The state of the progress of the Work shall be determined by written agreement between the Owner and Design-Builder.

- B. <u>Inspection</u>. Immediately prior to such partial occupancy or use, the Owner and Design-Builder shall jointly inspect the area to be occupied or portion of the Work to be used in order to determine and record the condition of the Work.
- C. Occupancy Shall Not Constitute Acceptance. Unless otherwise agreed upon, partial occupancy or use of a portion or portions of the Work shall not constitute acceptance of Work not complying with the requirements of the Design-Burd Documents.

9.10 Final Completion and Final Payment.

- A. <u>Timely Inspection</u>. Upon receipt of the leagn-Builder's written notice that the Work is ready for final inspection and acceptance and upon receipt of a final Application for Payment, the Owner will promptly make ush he section. When the Owner finds the Work acceptable under the Design-Build Docume to and the Agreement fully performed, the Owner will, subject to Section 9.10.B, promptly issued that Certificate for Payment.
- B. <u>Conditions of Fina Payment</u>. Neither final payment nor any remaining retained percentage shall become documental to Design-Builder submits to the Owner:
 - (1) a midavit that payrolls, bills for materials and equipment, and other indebt areas connected with the Work, for which the Owner or the Owner's property hight responsible or encumbered (less amounts withheld by Owner's ave been paid or otherwise satisfied;
 - (2) a certificate evidencing that insurance required by the Design-Build Documents to remain in force after final payment is currently in effect;
 - (3) a written statement that the Design-Builder knows of no substantial reason that the insurance will not be renewable to cover the period required by the Design-Build Documents;
 - (4) consent of surety, if any, to final payment;
 - (5) as-built drawings and an as-constructed record copy of the Design-Build Documents, marked to indicate field changes and selections made during construction;
 - (6) all warranty documentation, manufacturer's warranties, product data, maintenance and operations manuals (including parts and technical manuals), and all schematics and handbooks; and

- (7) if required by the Owner, other data establishing payment or satisfaction of obligations, such as receipts, or releases and waivers of liens, security interests, or encumbrances, arising out of the Agreement, to the extent and in such form as may be designated by the Owner.
- C. <u>Delay; Partial Payment</u>. If, after Substantial Completion of the Work, final completion thereof is materially delayed through no fault of the Design-Builder or by issuance of Change Orders affecting final completion, the Owner shall, upon application by the Design-Builder, and without terminating the Agreement, make payment of the balance due for that portion of the Work fully completed and accepted. If the remaining balance for Work not fully completed or corrected is less than retainage stipulated in the Design-Build Documents, and if bonds have been furnished, the written consent of surety to payment of the balance due for that portion of the Work fully completed and accepted shall be submitted by the Design-Builder to the Owner prior to issuance of payment. Such payment shall be made under the toms and conditions governing final payment, except that it shall not constitute a waiver of claims.
- D. <u>Waiver of Owner Claims</u>. The making of heal parment shall constitute a waiver of Claims by the Owner except those arising from
 - (1) claims arising out of the A seem at an weettled:
 - (2) failure of the Work to comply of the requirements of the Design-Build Documents; and
 - (3) terms of special warra, to required by the Design-Build Documents.
- E. <u>Waiver of Design Lider Claims</u>. Acceptance of final payment by the Design-Builder shall constitute a waiver a Claim's by the Design-Builder except those previously made in writing and identified a the Design Builder as unsettled at the time of final Application for Payment.

ARTICLE X PROTE TION OF PERSONS AND PROPERTY

10.1 Safety Precautions and Programs. The Design-Builder shall be responsible for initiating, maintaining and supervising all safety precautions and programs in connection with the performance of the Agreement.

10.2 Safety of Persons and Property.

- A. <u>Prevention</u>. The Design-Builder shall be responsible for precautions for the safety of, and reasonable protection to prevent damage, injury or loss to:
 - (1) employees on the Work and other persons who may be affected thereby;
 - (2) the Work and materials and equipment to be incorporated therein, whether in storage on or off the site, under care, custody or control of the Design-

- Builder or the Architect/Engineer, Consultants, or Contractors, or other person or entity providing services or work for the Design-Builder; and
- (3) other property at the site or adjacent thereto, such as trees, shrubs, lawns, walks, pavements, roadways, or structures and utilities not designed for removal, relocation or replacement during construction.
- B. <u>Compliance with Laws and Regulations</u>. The Design-Builder shall comply with, and give notices required by, applicable laws, statutes, ordinances, codes, rules and regulations, and lawful orders of public authorities, bearing on safety of persons or property, or their protection from damage, injury or loss.
- C. <u>Safeguards</u>. The Design-Builder shall implement, erect, and maintain, as required by existing conditions and performance of the Agreement, reasonable safeguards for safety and protection, including posting danger signs and other warnings against hazards, promulgating safety regulations, and notifying owners and user of addicent sites and utilities of the safeguards and protections.
- D. <u>Hazardous Materials</u>. When use a istorage of exprosives or other hazardous materials or equipment, or unusual methods, are necessary in execution of the Work, the Design-Builder shall exercise utmost care, and carry or such activate under supervision of properly qualified personnel.
- E. Remedy of Damages at Loves. The Design-Builder shall promptly remedy damage and loss (other than damage or loss insured under property insurance required by the Design-Build Documents) to proper vir form d to in Sections 10.2.A(2) and 10.2.A(3), caused in whole or in part by the Design-Builde, the Architect/Engineer, a consultant, a Contractor, or anyone directly or indirectly entitles, they are softeness, or by anyone for whose acts they may be liable and for which the Design-Builder is responsible under Sections 10.2.A(2) and 10.2.A(3), except damage or loss attributable to acts or omissions of the Owner or anyone directly or indirectly employed by the content of the Design-Builder are in addition to the Design-Builder's obligations under Section 3.1.P.
- F. <u>Safety Officer</u>. The Design-Builder shall designate a responsible member of the Design-Builder's organization, at the site, whose duty shall be the prevention of accidents. This person shall be the Design-Builder's superintendent unless otherwise designated by the Design-Builder in writing to the Owner.
- G. <u>Loading of Construction Site</u>. The Design-Builder shall not permit any part of the construction or site to be loaded so as to cause damage or create an unsafe condition.
- H. <u>Injury or Damage to Person or Property</u>. If the Owner or Design-Builder suffers injury or damage to person or property because of an act or omission of the other, or of others for whose acts such party is legally responsible, written notice of the injury or damage, whether or not insured, shall be given to the other party within a reasonable time not exceeding

twenty one (21) days after discovery. The notice shall provide sufficient detail to enable the other party to investigate the matter.

10.3 Hazardous Materials.

- A. <u>Design-Builder Responsibility</u>. The Design-Builder is responsible for compliance with any requirements included in the Design-Build Documents regarding hazardous materials. If the Design-Builder encounters a hazardous material or substance not addressed in the Design-Build Documents, and if reasonable precautions will be inadequate to prevent foreseeable bodily injury or death to persons resulting from a material or substance, including but not limited to asbestos or polychlorinated biphenyl (PCB), encountered on the site by the Design-Builder, the Design-Builder shall, upon recognizing the condition, immediately stop Work in the affected area and report the condition to the Owner in writing.
- В. Owner Responsibility. Upon receipt of the Design-Builder's written notice, the Owner shall obtain the services of a licensed laboratory to print the presence or absence of the material or substance reported by the Design-Builder and, the vent such material or substance is found to be present, to cause it to be rendered harmless. Inless otherwise required by the Design-Build Documents, the Owner shall formish in writing to the Design-Builder the names and qualifications of persons or entities w's are p per tests verifying the presence or absence of such materials or substances or was are to perform the task of removal or safe the Dagn-Builder will promptly reply to the Owner containment of such materials or substances. in writing stating whether or not the Design Bilder as reasonable objection to the persons or entities proposed by the Owner. If the Destan-Avilder has an objection to a person or entity on se another to whom the Design-Builder has no proposed by the Owner, the Owner s reasonable objection. When the material or substance has been rendered harmless, Work in the affected area shall resume upon vine agreement of the Owner and Design-Builder. By Change Order, the Contract Time shall be extracted appropriately and the Contract Sum shall be increased Build r's reasonable additional costs of shut-down, delay and startin the amount of the D up.
- Shall indemnify and hold harmless the Design-Builder, the Architect/Engineer Consultants, and Contractors, and employees of any of them, from and against claims, damages, losses and expenses, including but not limited to attorneys' fees, arising out of or resulting from performance of the Work in the affected area, if in fact the material or substance presents the risk of bodily injury or death as described in Section 10.3.A and has not been rendered harmless, provided that such claim, damage, loss or expense is attributable to bodily injury, sickness, disease or death, or to injury to, or destruction of, tangible property (other than the Work itself), except to the extent that such damage, loss or expense is due to the fault or negligence of the party seeking indemnity. If, without negligence on the part of the Design-Builder, the Design-Builder is held liable by a government agency for the cost of remediation of a hazardous material or substance solely by reason of performing Work as required by the Design-Build Documents, the Owner shall also indemnify the Design-Builder for all cost and expense thereby incurred.

- D. <u>Limitations on Indemnity</u>. The Owner shall not be responsible under this Section 10.3 for materials or substances the Design-Builder brings to the site unless such materials or substances are required by the owner's Criteria. The Owner shall be responsible for materials or substances required by the Owner's Criteria, except to the extent of the Design-Builder's fault or negligence in the use and handing of such materials or substances.
- E. <u>Indemnity by Design-Builder</u>. The Design-Builder shall indemnify the Owner for the cost and expense the Owner incurs (1) for remediation of a material or substance the Design-Builder brings to the site and negligently handles, or (2) where the Design-Builder fails to perform its obligations under Section 10.3.A, except to the extent that the cost and expense are due to the Owner's fault or negligence.
- **10.4** Emergencies. In an emergency affecting safety of persons or property, the Design-Builder shall act, at the Design-Builder's discretion, to prevent the atened damage, injury or loss.

ARTICLE XI UNCOVERING AND CORRECTION OF WARK

11.1 Uncovering of Work. The Owner may I questite examine a portion of the Work that the Design-Builder has covered to determine if the work has been performed in accordance with the Design-Build Documents. If so I Work is in accordance with the Design-Build Documents, the Owner and Design-Builder in Lexe at a Change Order to adjust the Contract Time and Contract Sum, as appropriate. If such work is not in accordance with the Design-Builder Documents, the costs of uncovering a descripting the Work shall be at the Design-Builder's expense and the Design-Builder shall not be entitled to a change in the Contract Time unless the condition was caused by the Orner of a separate contractor in which event the Owner shall be responsible for payment of such lost and the Contract Time will be adjusted as appropriate.

11.2 Correct on of k.

A. <u>Duty to correct Work</u>. The Design-Builder shall promptly correct Work rejected by the Owner or failing to conform to the requirements of the Design-Build Documents, whether discovered before or after Substantial Completion and whether or not fabricated, installed or completed. Costs of correcting such rejected Work, including additional testing and inspections, the cost of uncovering and replacement, and compensation for any design consultant employed by the Owner whose expenses and compensation were made necessary thereby, shall be at the Design-Builder's expense.

B. <u>After Substantial Completion</u>.

(1) In addition to the Design-Builder's obligations under Section 3.1.N, if, within three years after the date of Substantial Completion of the Work or designated portion thereof or after the date for commencement of warranties established under Section 9.9.A, or by terms of an applicable special

warranty required by the Design-Build Documents, any of the Work is found not to be in accordance with the requirements of the Design-Build Documents, the Design-Builder shall correct it promptly after receipt of written notice from the Owner to do so unless the Owner has previously given the Design-Builder a written acceptance of such condition. The Owner shall give such notice promptly after discovery of the condition. During the three-year period for correction of the Work, if the Owner fails to notify the Design-Builder and give the Design-Builder an opportunity to make the correction, the Owner waives the rights to require correction by the Design-Builder and to make a claim for breach of warranty. If the Design-Builder fails to correct nonconforming Work within a reasonable time during that period after receipt of notice from the Owner, the Owner may correct it in accordance with Section 7.9.

- (2) The three-year period for correction of Work shall not be extended by corrective Work performed by the Design-E ilder arsuant to this Section 11.2.
- C. Removal of Uncorrected Work. he be it a Builder shall remove from the site portions of the Work that are not in accordance with the requirements of the Design-Build Documents and are neither corrected by the Design Builder nor accepted by the Owner.
- D. <u>Cost of Damage to Contrue ion</u>. The Design-Builder shall bear the cost of correcting destroyed or damaged contrue ion of the Owner or separate contractors, whether completed or partially completed caused with Design-Builder's correction or removal of Work that is not in accordance with the requirements of the Design-Build Documents.
- E. Section 11.2 shall be constructed enablish a period of limitation with respect to other obligations the Design-Builder has under the Design-Build Documents. Establishment of the three-year period for correction of Work as described in Section 11.2.B relates only to the specific obligation of the Design-Builder to correct the Work, and has no relationship to the time within which the obligation to comply with the Design-Build Documents may be sought to be enforced, nor to the time within which proceedings may be commenced to establish the Design-Builder's liability with respect to the Design-Builder's obligation other than specifically to correct the Work.
- 11.3 Acceptance of Nonconforming Work. If the Owner prefers to accept Work that is not in accordance with the requirements of the Design-Build Documents, the Owner may do so instead of requiring its removal and correction, in which case the Contract Sum will be reduced as appropriate and equitable. Such adjustment shall be effected whether or not final payment has been made.

ARTICLE XII ACCOUNTING RECORDS; OWNERSHIP OF DOCUMENTS

- **12.1** Accounting Records. Records of expenses pertaining to all services performed shall be kept in accordance with generally accepted accounting principles and procedures.
- 12.2 **Inspection and Audit.** The Design-Builder's records shall be open to inspection and subject to examination, audit, and/or reproduction during normal working hours by the Owner's agents or authorized representatives to the extent necessary to adequately permit evaluation and verification of any invoices, payments or claims submitted by the Design-Builder or any of its payees during the performance of the Work. These records shall include, but not be limited to, accounting records, written policies and procedures subcontractor files (including proposals of successful and unsuccessful bidders), original stimate, estimating worksheets, correspondence, Change Order files (including documentation ov ang negotiated settlements), and any other supporting evidence necessary to substantiate charges relied to the Design-Build Documents. They shall also include, but not be limit to, those reads necessary to evaluate and verify direct and indirect costs (including overlead a location) as they may apply to costs For e prose of such audits, inspections, associated with the Design-Build Documents examinations and evaluations, the Owner's age is or adhorized representatives shall have access Igre ent, for the duration of Work, and until three to said records from the effective date of the e Ower to the Design-Builder pursuant to the (3) years after the date of final payment b Design-Build Documents.
- 12.3 Access. The Owner's agents or authorized representatives shall have access to the Design-Builder's facilities and an accessary records to conduct audits in compliance with this Article. The Owner's agents or authorized representatives shall give the Design-Builder reasonable advance notice of integrated inspections, examinations, and/or audits.
- **12.4 Ownership of D cuments.** Upon completion of the Work or termination of this Agreement, all records, does nents, tracings, plans, specifications, maps, evaluations, reports, transcripts and other technical data, other than working papers, prepared or developed by the Design-Builder under the Design-Build Documents, shall be delivered to and become the property of the Owner. The Design-Builder at its own expense may retain copies for its files and internal use.

ARTICLE XIII PUBLIC CONTRACT LAWS

13.1 Equal Opportunity Employment.

A. <u>Employment</u>. The Design-Builder shall not discriminate against any employee or applicant for employment because of race, creed, sex, color, national origin, disability or age, and will take affirmative action to ensure that all employees and applicants are afforded

equal employment opportunities without discrimination because of race, creed, sex, color, national origin, disability or age. Such action will be taken with reference to, but shall not be limited to, recruitment, employment, job assignment, promotion, upgrading, demotion, transfer, layoff or termination, rates of training or retraining, including apprenticeship and on-the-job training.

- B. <u>Participation</u>. No person shall, on the grounds of race, creed, sex, color, national origin, disability or age, be excluded from participation in, be denied the proceeds of, or be subject to discrimination in the performance of this Agreement.
- 13.2 Immigration Reform and Control Act of 1986. Design-Builder acknowledges that it is responsible for complying with the provisions of the Immigration Reform and Control Act of 1986, located at 8 U.S.C. Section 1324, et seq., and regulations relating thereto. Failure to comply with the above statutory provisions shall be considered a material breach and shall be grounds for immediate termination of this Agreement.
- 13.3 No Conflict of Interest. The Design-Builder was range that it has not employed or retained any company or person, other than a bona fide employees torking solely for the Design-Builder to solicit or secure the Design-Build Document, and that it is not paid or agreed to pay any person, company, corporation, individual, or firm other than abona fide employee working solely for the Design-Builder, any fee, commission, procent as gift or any other consideration, contingent upon or resulting from the award of making of this Agreement.
- A. <u>No Interest in Busines Artiva.</u> By accepting award of this Agreement, the Design-Builder, which shall include its directors, officers and employees, represents that it presently has no interest in and shall a sun, no interest in any business or activity which would conflict in any manner with the performance of services required hereunder, including without limitation as described in the Design Builder, own professional ethical requirements. An interest in a business or activity which had be exemed a conflict includes but is not limited to direct financial interest in any or the material and equipment manufacturers, suppliers, distributors, or contractors who will be elicited to supply material and equipment for the Project for which the Design-Builder is furnishing its prices required hereunder.
- B. No Appearance of Conflict. The Design-Builder shall not knowingly engage in any contractual or professional obligations that create an appearance of a conflict of interest with respect to the services provided pursuant to the Design-Build Documents. The Design-Builder has provided the Affidavit of No Conflict, incorporated into the Agreement as Exhibit "B", as a material inducement for Owner entering into this Agreement. If, in the sole discretion of the County Administrator or designee, a conflict of interest is deemed to exist or arise during the term of this Agreement, the County Administrator or designee may terminate this Agreement, effective upon the date so stated in a written notice of termination, without penalty to the Owner.
- 13.4 Truth in Negotiations. By execution of the Design-Build Documents, the Design-Builder certifies to truth-in-negotiations and that wage rates and other factual unit costs supporting the compensation are accurate, complete and current at the time of contracting.

Further, the original Contract Sum and any additions thereto shall be adjusted to exclude any significant sums where the Owner determines the Contract Sum was increased due to inaccurate, incomplete or non-current wage rates and other factual unit costs. Such adjustments must be made within one (1) year after final payment to the Design-Builder.

13.5 Public Entity Crimes. The Design-Builder is directed to the Florida Public Entity Crimes Act, Section 287.133, Florida Statutes, specifically section (2)(a), and the Owner's requirement that the Design-Builder comply with it in all respects prior to and during the term of this Agreement.

ARTICLE XIV FORCE MAJEURE, FIRE OR OTHER CASUALTY

14.1 Force Majeure.

- A. <u>Unavoidable Delays</u>. Delays in any performance by any party contemplated or required hereunder due to fire, flood, sinkhole, carthquake consurricane, acts of God, unavailability of materials, equipment or fuel, war abclantion of ostilities, revolt, civil strife, altercation or commotion, strike, labor dispute, or epidenic, a she cological excavation, lack of or failure of transportation facilities, or any law, or ar, proclamation, regulation, or ordinance of any government or any subdivision thereof, or for any or er similar cause to those enumerated, beyond the reasonable control and which with due or by need to have been reasonably anticipated, shall be deemed to be events of Force fajeure und my such delays shall be excused. In the event such party is delayed in the performance or my Work or obligation pursuant to the Design-Build Documents for any of the events of Force Majeure stated in this Section 14.1, the date for performance required or contentuated by the Design-Build Documents shall be extended by the number of calendar days such party actually delayed
- B. Concernt Lesign-Builder Delays. If a delay is caused for any reason provided in 14.1.A. or as a result of an extension of time provided by Change Order, and during the same time period a delay as caused by Design-Builder, the date for performance shall be extended as provided in 14.1.A. but only to the extent the time is or was concurrent.
- C. <u>Notice; Mitigation</u>. The party seeking excuse for nonperformance based on Force Majeure shall give written notice to the Owner, if with respect to the Design-Builder, or to the Design-Builder, if with respect to the Owner, specifying its actual or anticipated duration. Each party seeking excuse from nonperformance based on Force Majeure shall use its best efforts to rectify any condition causing a delay and will cooperate with the other party, except that neither party shall be obligated to incur any unreasonable additional costs and expenses to overcome any loss of time that has resulted.
- 14.2 Casualty; Actions by Owner and Design-Builder. During the construction period, if the Project or any part thereof shall have been damaged or destroyed, in whole or in part, the Design-Builder shall promptly make proof of loss; and Owner and Design-Builder shall

proceed promptly to collect, or cause to be collected, all valid claims which may have arisen against insurers or others based upon such damage or destruction. The Design-Builder shall diligently assess the damages or destruction and shall prepare an estimate of the cost, expenses, and other charges, including normal and ordinary compensation to the Design-Builder, necessary for reconstruction of the Project substantially in accordance with the Design-Build Documents. Within fifteen (15) days following satisfaction of the express conditions described in subsections (1), (2) and (3) below, the Design-Builder covenants and agrees diligently to commence reconstruction and to complete the reconstruction or repair of any loss or damage by fire or other casualty to the Project to substantially the same size, floor area, cubic content, and general appearance as prior to such loss or damage:

- (1) Receipt by the Owner or the trustee of the proceeds derived from collection of all valid claims against insurers or others based upon such damage or destruction, and receipt of other sums from any source such that the funds necessary to pay the Project cost and any additions to the Project cost necessitated for repair or reconstruction and adiable.
- Written agreement executed by the Design-Builder and the Owner, by amendment to the Design-Builder and Doc ments or otherwise, authorizing and approving the repair or reconstruction as any additions to the Project cost necessitated thereby, including any required adjustment to the Contract Sum; and
- (3) Final approval to be Owner of the Design-Build Documents for such repair or reconstruction and a sonce of any required building permits.
- 14.3 Approval of Pla's are Specifications. The Owner agrees to approve the plans and specifications for such reconstruction or repair if the reconstruction or repair contemplated by such plans and specifications is economically feasible, and will restore the Project, or the damaged portion thereof, to substantially be same condition as prior to such loss or damage, and such plans and specifications conform to the applicable laws, ordinances, codes, and regulations. The Owner agrees that all proceeds of the applicable insurance or other proceeds received by the Owner or the Design-Builder as a result of such loss or damage shall be used for payment of the costs, expenses, and other charges of the reconstruction or repair of the Project.
- 14.4 Notice of Loss or Damage. The Design-Builder shall promptly give the Owner written notice of any significant damage or destruction to the Project, defined as loss or damage which it is contemplated by Design-Builder will increase the Contract Sum or extend the Substantial Completion Date, stating the date on which such damage or destruction occurred, the then expectations of Design-Builder as to the effect of such damage or destruction on the use of the Project, and the then proposed schedule, if any, for repair or reconstruction of the Project. Loss or damage which the Design-Builder determines will not affect the Contract Sum or Substantial Completion Date will be reported to Owner immediately, and associated corrective actions will be undertaken without delay.

ARTICLE XV REPRESENTATIONS, WARRANTIES AND COVENANTS

15.1 Representations and Warranties of Design-Builder. The Design-Builder represents and warrants as follows:

		The Design-Builder is a construction company, organized under the laws of the
State	of	, authorized to transact business in the State of Florida, with
		as the primary qualifying agent. Design-Builder has all requisite power
and at	ıthoı	rity to carry on its business as now conducted, to own or hold its properties, and to enter
into a	nd p	perform its obligations hereunder and under each instrument to which it is or will be a
party,	and	is in good standing in the State of Florida.

Each Contract Document to which the Design-Builder for will be a party constitutes, or when entered into will constitute, a legal, valid, and binding obligation of the Design-Builder enforceable against the Design-Builder in accordance with the teams thereof, except as such enforceability may be limited by applicable bankruptcy, insolvency or signlar laws from time to time in effect which affect creditors' rights generally and subject to small equitable principles in the event that equitable remedies are involved.

There are no pending or, to the know edge of the Design-Builder, threatened actions or proceedings before any court or administrative against, within or without the State of Florida, against the Design-Builder or any partner, on the converted of the Design-Builder which question the validity of any document contemplated however, or which are likely in any case, or in the aggregate, to materially adversely affective financial condition of the Design-Builder.

The Design-Builder has bleef or cadsed to be filed all federal, state, local, or foreign tax returns, if any, which yere require to be filed by the Design-Builder, and has paid, or caused to be paid, all taxes shown to be an apayable on such returns or on any assessments levied against the Design-Builder.

Neither Design-Builder nor any agent or person employed or retained by Design-Builder has acted fraudulently or in bad faith or in violation of any statute or law in the procurement of this Agreement.

The Design-Builder shall timely fulfill or cause to be fulfilled all of the terms and conditions expressed herein which are within the control of the Design-Builder or which are the responsibility of the Design-Builder to fulfill. The Design-Builder shall be solely responsible for the means and methods of construction.

It is recognized that neither the Design-Builder nor the Owner has control over the cost of labor, materials, or equipment, over a Contractor's methods of determining bid prices, or over competitive bidding, market, or negotiating conditions.

During the term of the Design-Build Documents, and the period of time that the obligations of the Design-Builder under the Design-Build Documents shall be in effect, the Design-Builder shall cause to occur and to continue to be in effect those instruments, documents, certificates, and events contemplated by the Design-Build Documents that are applicable to, and the responsibility of, the Design-Builder.

The Design-Builder shall assist and cooperate with the Owner and shall accomplish the construction of the Project in accordance with the Design-Build Documents and the Project Plans and Specifications, and will not knowingly violate any laws, ordinances, rules, regulations, or orders that are or will be applicable thereto.

The Design-Builder warrants and guarantees to Owner that all Work will be in accordance with the Design-Build Documents and will not be defective, and that Owner, representatives of Owner and governmental agencies with jurisdictional interests with have access to the Work at reasonable times for their observation, inspecting and testing, besign Builder shall give Owner timely notice of readiness of the Work for all required a provals and shall assume full responsibility, including costs, in obtaining required tests, inspectives, an approval certifications and/or acceptance, unless otherwise stated by Owner.

If any Work (including Work of others) that I to a respected, tested, or approved is covered without written concurrence of Owner, amust if requested by Owner, be uncovered for observation. Such uncovering shall be at a sight dilder's expense unless Design-Builder has given Owner timely notice of Design-Builder, intention to cover the same and Owner has not acted with reasonable promptness in response to such notice. Neither observations by Owner nor inspections, tests, or approvals by one as that relieve Design-Builder from Design-Builder's obligations to perform the Work in accordance with the Design-Build Documents.

If the Work is defective, or Jesiga-Builder fails to supply sufficient skilled workers, or suitable materials or examinent, a fails to furnish or perform the Work in such a way that the completed Work will conform the Design-Build Documents, Owner may order Design-Builder to stop the Work, or any portion thereof and terminate payments to the Design-Builder until the cause for such order has been eliminated. Design-Builder shall bear all direct, indirect and consequential costs for satisfactory reconstruction or removal and replacement with non-defective Work, including, but not limited to fees and charges of Owner's consultants, attorneys and other professionals and any additional expenses experienced by Owner due to delays to others performing additional Work and an appropriate deductive Change Order shall be issued. Design-Builder shall further bear the responsibility for maintaining the schedule and shall not be entitled to an extension of the Contract Time or the recovery of delay damages due to correcting or removing defective Work.

If Design-Builder fails within seven (7) days after written notice to correct defective Work, or fails to perform the Work in accordance with the Design-Build Documents, or fails to comply with any other provision of the Design-Build Documents, Owner may correct and remedy any such deficiency to the extent necessary to complete corrective and remedial action. Owner may exclude Design-Builder from all or part of the site, take possession of all or part of the Work,

Design-Builder's tools, construction equipment and machinery at the site or for which Owner has paid Design-Builder but which are stored elsewhere. All direct and indirect costs of Owner in exercising such rights and remedies will be charged against Design-Builder in an amount approved as to reasonableness by Owner and a Change Order will be issued incorporating the necessary revisions.

15.2 Representations of the Owner. To the extent permitted by law, the Owner represents to the Design-Builder that each of the following statements is presently true and accurate:

The Owner is a validly existing political subdivision of the State of Florida.

The Owner has all requisite governmental power and authority to carry on its business as now conducted and to perform its obligations under the Design-Build Documents and each Contract Document contemplated hereunder to which it is or with be a party.

The Design-Build Documents and each document contemplate, hereby to which the Owner is or will be a party constitutes, or when entered into will constitute, a legal, valid, and binding obligation of the Owner enforceable against the Owner is accordance with the terms thereof, except as such enforceability may be lighted by applicable bankruptcy, insolvency, or similar laws from time to time in effect which effect creditors' rights generally, and subject to usual equitable principles in the event that excitable remedies are involved.

There are no pending or, to the impose the Owner, threatened actions or proceedings before any court or administrative age cyclan at the Owner which question the validity of the Design-Build Documents or any document contemplated hereunder, or which are likely in any case or in the aggregate to meet a sady sely affect the consummation of the transactions contemplated hereunder or the flags all or corporate condition of the Owner.

The Owner stall use the ligence to timely fulfill or cause to be fulfilled all of the conditions expressed in the Design-Build Documents which are within the control of the Owner or which are the responsibility of the Owner to fulfill.

During the pendency of the Work and while the obligations of the Owner under the Design-Build Documents shall be in effect, the Owner shall cause to occur and to continue to be in effect and take such action as may be necessary to enforce those instruments, documents, certificates and events contemplated by the Design-Build Documents that are applicable to and the responsibility of the Owner.

The Owner shall assist and cooperate with the Design-Builder in accomplishing the construction of the Project in accordance with the Design-Build Documents and the Project Plans and Specifications, and will not knowingly violate any laws, ordinances, rules, regulations, orders, contracts, or agreements that are or will be applicable thereto or, to the extent permitted by law, enact or adopt any resolution, rule, regulation, or order, or approve or enter into any contract or agreement, including issuing any bonds, notes, or other forms of indebtedness, that will result in

the Design-Build Documents or any part thereof, or any other instrument contemplated by and material to the timely and effective performance of a party's obligations hereunder, to be in violation thereof.

ARTICLE XVI TERMINATION OR SUSPENSION

16.1 Termination or Suspension Prior to Execution of the Design-Build Amendment.

- A. <u>Design-Builder Suspension of Services</u>. If the Owner fails to make payments to the Design-Builder in accordance with this Agreement, such failure shall be considered substantial nonperformance and cause for termination or, at the Design-Builder's option, cause for suspension of performance of services under the Agreement. If the Design-Builder elects to suspend the Work, the Design-Builder shall give seven (7) days' written notice to the Owner before suspending the Work. In the event of a suspension of the Work, the Design-Builder shall have no liability to the Owner for delay or damage caused by the suspension of the Work. Before resuming the Work, the Design-Builder shall be and all sums due prior to suspension and any expenses incurred in the interruption and resumption of the Design-Builder's Work. The Design-Builder's compensation for, and tine to puplete, the remaining Work shall be equitably adjusted.
- B. Owner Suspension. It he Owner suspends the Project, the Design-Builder shall be compensated for the Work performed prior o notice of such suspension. When the Project is resumed, the Design-Builder shall be only en ated for expenses incurred in the interruption and resumption of the Design-Builder's Work. The Design-Builder's compensation for, and time to complete, the remaining Work standard equal bly adjusted.
- C. <u>Tammation by Design-Builder for Suspension</u>. If the Owner suspends the Project for more than finet conclusive days for reasons other than the fault of the Design-Builder, the Design-Builder, the Design-Builder may erminate this Agreement by giving not less than seven (7) days' written notice.
- D. <u>Termination for Cause</u>. Either party may terminate this Agreement upon not less than seven (7) days' written notice should the other party fail substantially to perform in accordance with the terms of this Agreement through no fault of the party initiating the termination.
- E. <u>Owner Termination for Convenience</u>. The Owner may terminate this Agreement upon not less than seven (7) days' written notice to the Design-Builder for the Owner's convenience and without cause.
- F. <u>Compensation to Design-Builder</u>. In the event of termination not the fault of the Design-Builder, the Design-Builder shall be compensated for Work properly performed prior to termination, together with Reimbursable Expenses then due and any other expenses directly attributable to termination for which the Design-Builder is not otherwise compensated. In

no event shall the Design-Builder's compensation under this Section 16.1.F be greater than the compensation set forth in Section 2.1.

16.2 Termination or Suspension Following Execution of the Design-Build Amendment.

- A. <u>Termination by the Design-Builder</u>.
- (1) The Design-Builder may terminate the Agreement if the Work is stopped for a period of thirty (30) consecutive days through no act or fault of the Design-Builder, the Architect/Engineer a consultant, or a Contractor, or their agents or employees, or any other persons or entities performing portions of the Work under direct or indirect contract with the Design-Builder, for any of the following reasons:
 - i. Issuance of an order of a court of other public authority having jurisdiction that requires all Work to be appear.
 - ii. An act of government, such an a declaration of national emergency that requires all Work to be storged, or
 - Because the Owner has not is sed a Scrafficate for Payment and has not notified the Design-Builder of the reason for withholding certification as provided in Section 2.A, or because the Owner has not made payment on a Certification Payment within the time stated in the Design-Build Document.
- The Design Suilder, he Architect/Engineer a consultant, a Contractor, or their agent of employees or any other persons or entities performing particles of the Work under direct or indirect contract with the Design-Builder, ope sed suspensions, delays or interruptions of the entire Work by the Owne as described in Section 16.3. constitute in the aggregate more than one nundred percent (100%) of the total number of days scheduled for completion, or one hundred and twenty (120) days in any 365-day period, whichever is less.
- (3) If one of the reasons described in Section 16.2.A(1) or 16.2.A(2) exists, the Design-Builder may, upon seven (7) days' written notice to the Owner, terminate the Agreement and recover from the Owner payment for Work executed, costs incurred by reason of such termination, and damages.
- (4) If the Work is stopped for a period of sixty (60) consecutive days through no act or fault of the Design-Builder or any other persons or entities performing portions of the Work under contract with the Design-Builder because the Owner has repeatedly failed to fulfill the Owner's obligations under the Design-Build Documents with respect to matters important to the

progress of the Work, the Design-Builder may, upon seven (7) additional days' written notice to the Owner, terminate the Agreement and recover from the Owner as provided in Section 16.2.A(3).

- B. <u>Termination by the Owner for Cause.</u>
- (1) The Owner may terminate the Agreement if the Design-Builder:
 - i. Fails to submit the Design-Builder's Proposal by the date required by this Agreement, or if no date is indicated, within a reasonable time consistent with the date of Substantial Completion;
 - ii. Repeatedly refuses or fails to supply an Architect/Engineer or enough properly skilled Consultants, Contractors, or workers or proper materials;
 - iii. Fails to make payment to the Ar Intect/Pagineer, Consultants, or Contractors for services, materials a later in accordance with their respective agreements with the Design-Luider
 - iv. Repeatedly disregards applicable laws, statutes, ordinances, codes, rules and regulations, or lawful orders of a public authority; or
 - v. Is otherwise guilty of abstantial based of a provision of the Design-Build Documents.
- When any of the above reasons exist, the Owner may without prejudice to any other eights of rene dies of the Owner and after giving the Design-Builder and Leasing and Builder's surety, if any, seven (7) days' written notice terminal employment of the Design-Builder and may, subject to any principality of the surety:
 - i Exclude the Design-Builder from the site and take possession of all models equipment, tools, and construction equipment and machinery thereo owned by the Design-Builder;
 - ii. Accept assignment of the Architect/Engineer, Consultant and Contractor agreements pursuant to Section 3.1.Q; and
 - iii. Finish the Work by whatever reasonable method the Owner may deem expedient. Upon written request of the Design-Builder, the Owner shall furnish to the Design-Builder a detailed accounting of the costs incurred by the Owner in finishing the Work.
- When the Owner terminates the Agreement for one of the reasons stated in this Section 16.2.B, the Design-Builder shall not be entitled to receive further payment until the Work is finished.
- (4) If the unpaid balance of the Contract Sum exceeds costs of finishing the Work and other damages incurred by the Owner and not expressly

waived, such excess shall be paid to the Design-Builder. If such costs and damages exceed the unpaid balance, the Design-Builder shall pay the difference to the Owner. The obligation for such payments shall survive termination of the Agreement. Notwithstanding any other provisions of the Design-Build Documents to the contrary, Owner shall have the right to bring a direct action in the Circuit Court to recover such costs and damages.

16.3 Suspension by the Owner for Convenience.

- A. <u>Right to Suspend</u>. The Owner may, without cause, order the Design-Builder in writing to suspend, delay or interrupt the Work in whole or in parties such period of time as the Owner may determine.
- B. <u>Adjustment to Contract Time</u>. The Contact Sum and Contract Time shall be adjusted for increases in the cost and time caused by suspensite, delay or interruption as described in this Section 16.3. No adjustment shall be made to the extent that:
 - (1) Performance is, was or would have been so suspended, delayed or interrupted by another vause or which the Design-Builder is responsible; or
 - (2) An equitable a systmen is rade or denied under another provision of the Agreement.

16.4 Termination by the Orner or Convenience.

- A. Right Cerminate. The Owner may, at any time, terminate the Agreement for the Owner's convenience and without cause.
- B. <u>Obligation of Design-Builder Upon Termination</u>. Upon receipt of written notice from the Owner of such termination for the Owner's convenience, the Design-Builder shall:
 - (1) Cease operations as directed by the Owner in the notice;
 - (2) Take actions necessary, or that the Owner may direct, for the protection and preservation of the Work; and
 - (3) Except for Work directed to be performed prior to the effective date of termination stated in the notice, terminate all existing Project agreements, including agreements with the Architect/Engineer, Consultants, Contractors, and purchase orders, and enter into no further Project agreements and purchase orders.
 - C. Compensation. In case of such termination for the Owner's convenience,

the Design-Builder shall be entitled to receive payment for Work properly executed, and costs incurred by reason of such termination.

ARTICLE XVII CLAIMS AND DISPUTE RESOLUTION

17.1 Claims.

- A. <u>Definition</u>. For purposes of this Agreement, a "claim" shall mean a demand or assertion by one of the parties seeking, as a matter of right, payment of money, or other relief with respect to the terms of the Agreement. The term "claim" also includes other disputes and matters in question between the Owner and Design-Builder arising out of or relating to the Agreement. The responsibility to substantiate Claims shall rest with the party making the claim.
- B. <u>Owner to Decide Disputes</u>. The Owner shall reasonably decide all questions and disputes, of any nature whatsoever, that may arise in the execution and fulfillment of the services provided for under the Design-Build Documents, it accordance with the Procurement Ordinance.
- C. <u>Finality</u>. The decision of the O ner of all claims, questions, disputes and conflicts shall be final and conclusive, and shall be binding upon all parties to the Design-Build Documents, subject to judicial review a provided in Section 17.1.F below.
- D. <u>No Damages for Delay</u> It at any time Design-Builder is delayed in the performance of Design-Builder's respective under the Design-Build Documents as the result of a default or failure to perform in a timely manner by Owner or Owner's agents or employees, Design-Builder shall not be officed to any damages except for compensation specifically authorized in Article II. Design Brader's sole remedy will be a right to extend the time for performance. Nothing aerein shall preclude Design-Builder from any available remedy against any responsible part other can where. Design-Builder shall be responsible for liquidated damages for delay pursuant to Section 8.2.C of this Agreement.
- E. <u>Permitted Claims Procedure</u>. Where authorized or permitted under the Design-Build Documents, all claims for additional compensation by Design-Builder, extensions of time affecting the Substantial Completion Date, for payment by the Owner of costs, damages or losses due to casualty, force majeure, Project site conditions or otherwise, shall be governed by the following:
 - (1) All claims must be submitted as a request for Change Order in the manner as provided in Article VI.
 - (2) The Design-Builder must submit a notice of claim to Owner's authorized representative within fifteen (15) days of when the Design-Builder was or should have been aware of the fact that an occurrence was likely to cause

- delay or increased costs. Failure to submit a claim within the requisite 15-day period shall constitute a waiver of the right to pursue said claim.
- (3) Within twenty (20) days of submitting its notice of claim, the Design-Builder shall submit to the Owner's authorized representative its request for Change Order, which shall include a written statement of all details of the claim, including a description of the Work affected.
- (4) After receipt of a request for Change Order, the Owner's authorized representative shall deliver to the Contractor, within twenty (20) days after receipt of request, its written response to the claim.
- (5) In the event the Owner and Design-Builder are unable to agree on the terms of a Change Order, the Owner shall have the option to instruct the Design-Builder to proceed with the Work. In that cent, the Owner shall agree to pay for those parts of the Work, the scrue and price of which are not in dispute. The balance of the disputed item in the order to proceed will be resolved after completion of the Work, based upon completed actual cost.
- (6) The rendering of a decision by Owner with respect to any such claim, dispute or other matter (except at which have been waived by the making or acceptance of final paymers) will be a condition precedent to any exercise by Owner of Pesig Builder of such right or remedies as either may otherwise have their the Design-Build Documents or by laws or regulations in respect of any such claim, dispute or other matter.
- F. <u>Contract Claims an Disputes</u>. After completion of the process set forth in Section 17.1.E above, any unit soil dispute under this Agreement shall be decided by the Purchasing Official in accordance with Section 2-26-63 of the Manatee County Code of Laws, subject to an administrative hearing process as provided in Section 2-26-64. The decision of the Board of County Commission Coin accordance with Section 2-26-64 of the Manatee County Code of Laws shall be the finant and conclusive County decision subject to exclusive judicial review in circuit court by a petition for a diorari.
- G. <u>Claims for Consequential Damages</u>. The Design-Builder and Owner waive claims against each other for consequential damages arising out of or relating to this Agreement. This mutual waiver includes:
 - (1) Damages incurred by the Owner for rental expenses, for losses of use, income, profit, financing, business and reputation, and for loss of management or employee productivity or of the services of such persons, unless such damages or losses are covered by insurance placed by the Contractor; and
 - (2) Damages incurred by the Design-Builder for principal office expenses including the compensation of personnel stationed there, for losses of

financing, business and reputation, and for loss of profit except anticipated profit arising directly from the Work.

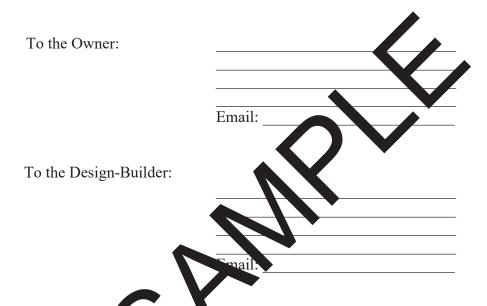
This mutual waiver is applicable, without limitation, to all consequential damages due to either party's termination in accordance with Article XVI. Nothing contained in this Section 17.1.G shall be deemed to preclude assessment of liquidated direct damages, when applicable, in accordance with the requirements of the Design-Build Documents.

ARTICLE XVIII MISCELLANEOUS PROVISIONS

- **18.1 Governing Law; Venue.** This Agreement shall be governed by the laws of the State of Florida. Venue for any petition for writ of certiorari or other court action allowed by this Agreement shall be in the Circuit Court of the Twelfth Judicial Circuit in and for Manatee County, Florida.
- 18.2 Successors and Assigns. The Owner and Design Builder, respectively, bind themselves, their partners, successors, assigns and orgal representatives to the covenants, agreements and obligations contained in the Design Bunk Documents. Except as provided in Section 3.2.Q, neither party to the Agreement chall a light of Agreement as a whole without written consent of the other. If either party attempts of make such an assignment without such consent, that party shall nevertheless remainlegably responsible for all obligations under the Agreement.
- 18.3 Headings and Capb. 18. The headings and captions of articles, sections and paragraphs used in this Agreement are for convenience of reference only and are not intended to define or limit their contents, for a they to affect the construction of or to be taken into consideration in interpreting this agreement.
- 18.4 Sever bility the provisions of this Agreement are declared by the parties hereto to be severable. In the event and term or provision of this Agreement shall be held invalid by a court of competent jurisdiction such invalid term or provision should not affect the validity of any other term or provision hereof; and all such terms and provisions hereof shall be enforceable to the fullest extent permitted by law as if such invalid term or provision had never been part of this Agreement. However, if any term or provision of this Agreement is held to be invalid due to the scope or extent thereof, then, to the extent permitted by law, such term or provision shall be automatically deemed modified in order that it may be enforced to the maximum scope and extent permitted by law.
- 18.5 Attorney's Fees and Costs. In any claim dispute procedure or litigation arising from this Agreement, each party hereto shall be solely responsible for paying its attorney's fees and costs.
- 18.6 Relationship of the Parties. The Design-Builder accepts the relationship of trust and confidence established by this Agreement and covenants with the Owner to exercise the

Design-Builder's best skill and judgment in furthering the interests of the Owner; to perform all of the Work in a good and workmanlike manner; to furnish efficient construction administration, management services and supervision; to furnish at all times an adequate supply of workers and materials; and to perform the Work in an expeditious and economical manner consistent with the Owner's interests.

18.7 Notices. All notices, comments, consents, objections, approvals, waivers, and elections under this Agreement shall be in writing and shall be given only by hand delivery for which a receipt is obtained, or certified mail, prepaid with confirmation of delivery requested, or by electronic mail with delivery confirmation. All such communications shall be addressed to the applicable addressees set forth below or as any party may otherwise designate in the manner prescribed herein.



Notices, comments sees, objections, approvals, waivers, and elections shall be deemed given when received by the party for whom such communication is intended at such party's address herein specific, or such other physical address or email address as such party may have substituted by notice to the other.

18.8 Public Records Law. The Design-Builder shall comply with the Florida Public Records Act (Chapter 119, Florida Statutes), and shall:

- A. Keep and maintain public records required by the Owner to perform the services called for in this Agreement.
- B. Upon request from the Owner's custodian of public records, provide the Owner with a copy of the requested records or allow the records to be inspected or copied within a reasonable time at a cost that does not exceed the cost provided in Chapter 119, Florida Statutes or as otherwise provided by law.
- C. Ensure that public records that are exempt or confidential and exempt from public records disclosure requirements are not disclosed except as authorized

- by law for the duration of this Agreement and following completion of this Agreement if the Design-Builder does not transfer the records to the Owner.
- D. Upon completion of this Agreement, transfer, at no cost, to the Owner all public records in possession of the Design-Builder or keep and maintain such public records. If the Design-Builder transfers all public records to the Owner upon completion of the Agreement, the Design-Builder shall destroy any duplicate public records that are exempt or confidential and exempt from public records disclosure requirements. If the Design-Builder keeps and maintains public records upon completion of the Agreement, the Design-Builder shall meet all applicable requirements for retaining public records. All records stored electronically must be provided to the Owner, upon request from the Owner's custodian of public records, in a format that is compatible with the information technology systems of the Owner.

IF **OUESTIC** THE DESIGN-BUILDER HAS THE APPLICATION OF CHAPTER 119, FLORIDA STA BUILDER'S DUTY TO PROVIDE PUBLIC RECORD AGREEMENT, CONTACT THE OWNER CUSTODIAN OF **PUBLIC RECORDS** AT Ext. 5845: DEBBIE.SCACCIANOCE@MYMANA RG; FOST OFFICE BOX 1000. BRADENTON, FLORIDA 34206.

18.9 Exhibits. Exhibits to this Agr ex ent as as follows:

Exhibit A—Design-Bun, An. no ment

Exhibit B—Affic vit

Exhibit — Certific te(s) of Insurance

Exhibit Payrent and Performance Bond

Exhibit E—Standard Forms

- 1—Application for Payment
- 2—Certificate of Substantial Completion
- 3—Final Reconciliation / Warranty / Affidavit
- 4—Change Order

WHEREFORE, the parties hereto have executed this Agreement as of the date last executed below.

	Name of Design-Builder
	By:
	Printed Name:
	Title:
	Date:
	MANATEE COUNTY, a political subdivision of the State of Florida
	Ву:
	Printed Name
	The .
	le l
(A)	

EXHIBIT A DESIGN-BUILD AMENDMENT

	ment for	ment ("Amendment") is incorporated into the accompanying Design Build, dated as of (the "Agreement"), by and between Manatee County, on of the State of Florida, referred to herein as "Owner", and the firm of ncorporated in the State of and registered and licensed to do business
in the	State of Florid	a (License #), referred to herein as "Design-Builder".
The O	wner and Desi	gn-Builder hereby amend the Agreement as follows:
TABL	E OF ARTIC	CLES
I	CONTRAC	Γ SUM
II	CONTRAC	Г ТІМЕ
Ш	INFORMAT	TION UPON WHICH AMEN'T UNIS BY SED
IV	DESIGN-BU	JILDER'S PERSONNEL, YON' RACTORS AND SUPPLIERS
V	COST OF T	HE WORK AACTOLE I CONTRACT SUM
The C	for the Design- ontract Sum s	t Sum. The water shall pay the Design-Builder the Contract Sum in current Pander's performance of the Contract after the execution of this Amendment. It like the of the following and shall not include compensation the Owner der for Work performed prior to execution of this Amendment:
(Check	k the appropri	ate box.)
		Stipulated Sum, in accordance with Section 1.2 below
		Cost of the Work plus the Design-Builder's Fee, in accordance with Section 1.3 below
		Cost of the Work plus the Design-Builder's Fee with a Guaranteed Maximum Price, in accordance with Section 1.4 below
(Basea	d on the selecti	ion above, complete Section 1.2, 1.3 or 1.4 below.)

1.2 Stipulated Sum.

A.	The Stipulated Sum	shall be	_ dollars (\$),	subject	to	authorized
	adjustments as provid	ed in the Design	n-Build Docume	nts.			

- B. The Stipulated Sum is based upon the following alternates, if any, which are described in the Design-Build Documents and are hereby accepted by the Owner: (State the numbers or other identification of accepted alternates. If the Owner is permitted to accept other alternates subsequent to the execution of this Amendment, attach a schedule of such other alternates showing the change in Stipulated Sum for each and the deadline by which the alternate must be accepted.)
- C. Unit prices, if any:

(Identify item, state the unit price, and state any applicable quantity limitations.)

Item Units and Limitations Price per Unit (\$0.00)

1.3 Cost of the Work Plus Des un- ler's Fee.

- A. The Cost of the Work defined in Article V, Cost of the Work.
- B. The Deagn-Builder's Fee:

 (State lum sum percentage of Cost of the Work or other provision for determining the Lesign-Builder's Fee, and the method for adjustment to the Fee for changes the Work.)

1.4 Cost of the Work Plus Design-Builder's Fee With a Guaranteed Maximum Price.

- A. The Cost of the Work is as defined in Article V, Cost of the Work.
- B. The Design-Builder's Fee:

 (State a lump sum, percentage of Cost of the Work or other provision for determining the Design-Builder's Fee, and the method for adjustment to the Fee for changes in the Work.)
- C. <u>Guaranteed Maximum Price</u>. The Sum of the Cost of the Work and the Design-Builder's Fee is guaranteed by the Design-Builder not to exceed _____ dollars (\$_____), subject to additions and deductions for changes in the work as provided

in the Design-Build Documents. Costs that would cause the Guaranteed Maximum Price to be exceeded shall be paid by the Design-Builder without reimbursement by the Owner.

(Insert specific provisions if the Design-Builder is to participate in any savings.)

- D. <u>Itemized Statement of the Guaranteed Maximum Price</u>. Provided below is an itemized statement of the Guaranteed Maximum Price organized by trade categories, allowances, contingencies, alternates, the Design-Builder's Fee, and other items that comprise the Guaranteed Maximum Price.

 (Provide information below or reference an attachment.)
- E. The Guaranteed Maximum Price is based on the following alternates, if any, which are described in the Design-Build Documents and are hereby accepted by the Owner:

(State the numbers or other identification of accepted alternates. If the Owner is permitted to accept other alternates subsequents, the execution of this Amendment, attach a schedule of such other alternates shown one charge in the Cost of the Work and Guaranteed Maximum Price for each and the deadline by which the alternate must be accepted.)

F. Unit prices, if any: (Identify item, state the unit price, and late any applicable quantity limitations.)

Item Units at desimilations Price per Unit (\$0.00)

G. Assumptions, if any, on which the Guaranteed Maximum Price is based:

1.5 Payments.

A. Progress Payments.

- (1) Based upon Applications for Payment submitted to the Owner by the Design-Builder, the Owner shall make progress payments on account of the Contract Sum to the Design-Builder as provided below and elsewhere in the Design-Build Documents.
- (2) The period covered by each Application for Payment shall be one calendar month ending on the last day of the month, or as follows:
- (3) With each Application for Payment where the Contract Sum is based upon the Cost of the Work, or the Cost of the Work with a Guaranteed Maximum Price, the Design-Builder shall submit payrolls, petty cash accounts, receipted invoices or invoices with check vouchers attached, and any other evidence required by the Owner to demonstrate that cash disbursements already made by the Design-Builder on account of the Cost of the Work equal or excees (1) progress payments already received by the Design-Builder, less (2) that port on of Lose payments attributable to the Design-Builder's Fee; plus (3) payrolls for the period overed by the present Application for Payment.
- (4) With each Application for Payme pere the Contract Sum is based upon a Stipulated Sum or Cost of the ork ith a daranteed Maximum Price, the Design-Builder shall submit the in streent schedule of values in accordance with the Design-Build Document The chedule of values shall allocate the entire Contract Sum among the various ortices of the Work. Compensation for design hown seps ately. Where the Contract Sum is based on services, if any, shall the Cost of the Work with a Character Maximum Price, the Design-Builder's Fee the schedule of values shall be prepared in such form shall be shown rately. to substantiate its accuracy as the Owner may require. and supported by wen. This schedule of v es, unless objected to by the Owner, shall be used as a basis wing the D sign-Builder's Applications for Payment. for revi
- (5) In taking action of the Design-Builder's Applications for Payment, the Owner shall be entitled by on the accuracy and completeness of the information furnished by the Design-Builder and shall not be deemed to have made a detailed examination, audit or arithmetic verification of the documentation submitted in accordance with Sections 1.5.A(3) or 1.5.A(4), or other supporting data; to have made exhaustive or continuous on-site inspections; or to have made examinations to ascertain how or for what purposes the Design-Builder has used amounts previously paid. Such examinations, audits and verifications, if required by the Owner, will be performed by the Owner's auditors acting in the sole interest of the Owner.
- (6) Except with the Owner's prior approval, the Design-Builder shall not make advance payments to suppliers for materials or equipment which have not been delivered and stored at the site.

- B. <u>Progress Payments-Stipulated Sum.</u>
- (1) Applications for Payment where the Contract Sum is based upon a Stipulated Sum shall indicate the percentage of completion of each portion of the Work as of the end of the period covered by the Application for Payment.
- (2) Subject to other provisions of the Design-Builder Documents, the amount of each progress payment shall be computed as follows:
 - .1 Take that portion of the Contract Sum properly allocable to completed Work as determined by multiplying the percentage completion of each portion of the Work by the share of the Contract Sum allocated to that portion of the Work in the schedule of values, less retainage of five percent (5%). Pending final determination of costs to the Owner of changes in the work, amounts not in dispute shall be included as provided in Section 6.6 of the Agreement;
 - .2 Add that portion of the Contract Sum properly allocale to materials and equipment delivered and suitably stored at the site for absequent incorporation in the completed construction (or, reapproved in advance by the Owner, suitably stored off the site at a location a reed pon in writing), supported by paid receipts, less retainage of the picent (100);
 - .3 Subtract the aggregate of a viola payments made by the Owner; and
 - .4 Subtract amounts, easy, the Owner has withheld or nullified, as provided in Section 9.5 of the Agreen.
- (3) The progress payment sound determined in accordance with Section 1.5.B(2) shall be further medicated under the following circumstances:
 - .1 A depend of brantial Completion of the Work, a sum sufficient to increase the total payments to the full amount of the Contract Sum, less such amounts as the other shall determine for incomplete Work, retainage applicable to such work and unsettled claims; and
 - .2 Add, if final completion of the Work is thereafter materially delayed through no fault of the Design-Builder, any additional amounts payable in accordance with Section 9.10 of the Agreement.
- C. <u>Progress Payments-Cost of the Work Plus a Fee</u>.

- (1) Where the Contract Sum is based upon the Cost of the Work plus a fee without a Guaranteed Maximum Price, Applications for Payment shall show the Cost of the Work actually incurred by the Design-Builder through the end of the period covered by the Application for Payment and for which Design-Builder has made or intends to make actual payment prior to the next Application for Payment.
- (2) Subject to other provisions of the Design-Build Documents, the amount of each progress payment shall be computed as follows:
 - .1 Take the Cost of the Work as described in Section 1.5C.(1) above;
 - .2 Add the Design-Builder's Fee, less retainage of five percent (5%). The Design-Builder's Fee shall be computed upon the Cost of the Work described in the preceding Section 1.5.C(2).1 at the rate stated in Section 1.3.B; or if the Design-Builder's Fee is stated as a fixer sum in that Section, an amount which bears the same ratio to that fixed-sum see as the Cost of the Work in that Section bears to a reasonable estimate of the peable Cost of the Work upon its completion;
 - .3 Subtract retainage of five percer (%) from the portion of the Work that the Design-Builder self-performs
 - .4 Subtract the aggregate of a viola payments made by the Owner;
 - .5 Subtract the should if any, indicated by the Design-Builder in the documentation required Section 1.5.A(4) or resulting from errors subsequently recovered by the Owner's auditors in such documentation; and
 - .6 Subtract amount, if any, for which the Owner has withheld or withdrawn a Certificate of Parment as provided in the Section 9.5 of the Agreement.
- The Owner and Design-Builder shall agree upon (1) a mutually acceptable procedure review and approval of payments to the Architect, Consultants, and Contractors and (2) the percentage of retainage held on agreements with the Architect, Consultants, and Contractors, and the Design-Builder shall execute agreements in accordance with those terms.
- D. Progress Payments-Cost of the Work Plus a Fee with a Guaranteed Maximum Price.
- (1) Applications for Payment where the Contract Sum is based upon the Cost of the Work Plus a Fee with a Guaranteed Maximum Price shall show the percentage of completion of each portion of the Work as of the end of the period covered by the Application for Payment. The percentage of completion shall be the lesser of (1) the percentage of that portion of the Work which has actually been completed; or (2) the percentage obtained by dividing (a) the expense that had actually been incurred by the Design-Builder on account of that portion of the Work for which

- the Design-Builder has made or intends to make actual payment prior to the next Application for Payment by (b) the share of the Guaranteed Maximum Price allocated to that portion of the Work in the schedule of values.
- (2) Subject to other provisions of the Design-Build Documents, the amount of each progress payment shall be computed as follows:
 - .1 Take that portion of the Guaranteed Maximum Price properly allocable to completed Work as determined by multiplying the percentage of completion of each portion of the Work by the share of the Guaranteed Maximum Price allocated to that portion of the Work in the schedule of values. Pending final determination of costs to the Owner of changes in the Work, amounts not in dispute shall be included as provided in Section 6.6 of the Agreement.
 - .2 Add that portion of the Guaranteed Maximum Price properly allocable to materials and equipment delivered and suital v story at the site for subsequent incorporation in the Work (or, if approved in the ance be the Owner, suitably stored off the site at a location agreed upon in writing), supported by paid receipts;
 - .3 Add the Design-Builder's Fee less re tinage. If ye percent (5%). The Design-Builder's Fee shall be computed upon the Cost of the Work at the rate state win Section 1.4.B or, if the Design-Builder's Fee is stated as a fixed sum in that vection shall be an amount that bears the same ratio to that fixed-same fee as the cost of the Work bears to a reasonable estimate of the probable Cost of the Work upon its completion;
 - .4 Subtract retainage of the percent (5%) from that portion of the Work that the Design-Ruilde of performs;
 - .5 Su tract are a gregate of previous payments made by the Owner;
 - .6 Subtractive shortfall, if any, indicated by the Design-Builder in the documentation required by Section 1.5.A(4) to substantiate prior Applications for Payment, or resulting from errors subsequently discovered by the Owner's auditors in such documentation; and
 - .7 Subtract amounts, if any, for which the Owner has withheld or nullified a payment as provided in Section 9.5 of the Agreement.
- (3) The Owner and Design-Builder shall agree upon (1) a mutually acceptable procedure for review and approval of payments to the Architect, Consultants, and Contractors and (2) the percentage of retainage held on agreements with the Architect, Consultants, and Contractors, and the Design-Builder shall execute agreements in accordance with those terms.

E. <u>Reduction or limitation of retainage</u>.

Upon completion of at least fifty percent (50%) of the Work, as determined by the Owner, the Owner may reduce to two and one-half percent (2.5%) the amount of retainage withheld from each subsequent progress payment.

F. Final Payment.

- (1) Final payment, constituting the entire unpaid balance of the Contract Sum, shall be made by the Owner to the Design-Builder not later than 30 days after the Design-Builder has fully performed the Agreement and the requirements of Section 9.10 of the Agreement have been satisfied, except for the Design-Builder's responsibility to correct non-conforming Work discovered after final payment or to satisfy other requirements, if any, which extend beyond final payment.
- (2) If the Contract Sum is based on the Cost of the Work the Owner's auditors will review and report in writing on the Design-Builder's final accounting within 30 days after the Design-Builder delivers the final accounting to the Owner. Based upon the Cost of the Work the Owner's a ditors report to be substantiated by the Design-Builder's final accounting. The provided the other conditions of Section 9.10 of the Agreement have been met, the Owner will, within seven days after receipt of the written report of the Owner's auditors, either issue a final Certificate for Payment, or notify the Design Bustler in writing of the reasons for withholding a certificate as provided in Section 9.5.3 of the Agreement.

ARTICLE II CONTRACT TIME

- **2.1** Contract Time is the period of time, including authorized adjustments, for Substantial Completion of the Work.
- **2.2 Substantial Completion.** The Design-Builder shall achieve Substantial Completion of the Work not later than ___ (__) days from the date of this Agreement, or as follows:

(Insert number of calendar days. Alternately, a calendar date may be used when coordinated with the date of commencement. If appropriate, insert requirements for earlier Substantial Completion of certain portions of the Work.)

Portion of Work

Substantial Completion Date

subject to adjustments of the Contract Time as provided in the Design-Build Documents. The Design-Builder's failure to achieve Substantial Completion within the Contract Time will result in the Design-Builder being liable for payment to Owner of liquidated damages as set forth in Section 8.2.C of the Agreement.

ARTICLE III INFORMATION UPON WHICH AMENDMENT IS BASED

based		ocuments. The Collowing:	ne Contract Sur	n and Contract	Time set forth	in this Amendment are		
	Document		Title	Dz		Pages		
	A.	The Supplem	entary and othe	er Conditions of	f the Contract:			
		Document	Title	Pate		Pages		
(Eithei	B. r list the	The Specific		o an exhibit to	this Amendmen	nt.)		
	Section	n C	The		Date	Pages		
	C.	The Drawing (Either list to		re or refer to a	n exhibit to this	Amendment.)		
		Number		Title		Date		
	D.	(If the Owner	•	ustainable Obje		wner's Criteria, identify Plan by title, date and		

number of pages, and include other identifying information. The Sustainability Plan identifies and describes the Sustainable Objectives; the targeted Sustainable Measures; implementation strategies selected to achieve the Sustainable Measures; the Owner's and Design-Builder's role and responsibilities associated with achieving the Sustainable Measures; the specific details about design reviews; testing or metrics to verify achievement of each Sustainable Measure; and the Sustainability Documentation required for the Project.)

Title Date Pages

- E. Other identifying information:
- F. Allowances and Contingencies:
 (Identify any agreed upon allowances and contingencies, including a statement of their basis.)
 - .1 Allowances
 - .2 Contingencies
- G. Design-Builder's assumption and chaifications:
- H. Deviations from the Own r's veria as adjusted by a Modification:
- I. To the extent the Vesign-Builder shall be required to submit any additional Submit als to the O per for review, indicate any such submission below:

ARTICLE IV DESIGN-BUILDER'S PERSONNEL, CONTRACTORS AND SUPPLIERS

- **4.1 Personnel.** The Design-Builder's key personnel are identified below: (*Identify name, title and contact information.*)
 - .1 Superintendent
 - .2 Project Manager
 - .3 Others

4.2 Consultants, Contractors. The Design-Builder shall retain the following Consultants, Contractors and suppliers, identified below:

(List name, discipline, address and other information.)

ARTICLE V COST OF THE WORK

- 5.1 Costs To Be Reimbursed as Part of the Agreement.
- A. <u>Labor Cost</u>. Wages of construction workers directly employed by the Design-Builder to perform the construction of the Work, the site or, with the Owner's prior approval, at off-site workshops.
- B. With the Owner's prior approval, wages or salars of the Design-Builder's supervisory and administrative personnel then stationed at the site.

 (If it is intended that the wages or carries of certain personnel stationed at the Design-Builder's principal or a ter of ces so to be included in the Cost of the Work, identify below the personnel to be included, whether for all or only part of their time, and the rates at very high their time will be charged to the Work.)

Person included/Status II-tim /pa-time)/Rate(\$0.00)/Rate(unit of time)

- Wages and salaries of the Design-Builder's supervisory or administrative personnel engages. Factories, workshops or on the road, in expediting the production or transportation or materials or equipment required for the Work, but only for that portion of their time required for the Work.
- (2) Costs paid or incurred by the Design-Builder for taxes, insurance, contributions, assessments and benefits required by law or collective bargaining agreements and, for personnel not covered by such agreements, customary benefits such as sick leave, medical and health benefits, holidays, vacations and pensions, provided such costs are based on wages and salaries included in the Cost of the Work under Section 5.1.A.
- (3) Bonuses, profit sharing, incentive compensation and any other discretionary payments paid to anyone hired by the Design-Builder or paid to the Architect/Engineer or any Consultant, Contractor or supplier, with the Owner's prior approval.

- C. <u>Contract Costs</u>. Payments made by the Design-Builder to the Architect, Consultants, Contractors and suppliers in accordance with the requirements of their subcontracts.
- D. <u>Costs of Materials and Equipment Incorporated in the Completed Construction.</u>
- (1) Costs, including transportation and storage, of materials and equipment incorporated or to be incorporated in the completed construction.
- Costs of materials described in the preceding Section 5.1.D(1) in excess of those actually installed to allow for reasonable waste and spoilage. Unused excess materials, if any, shall become the Owner's property at the completion of the Work or, at the Owner's option, shall be sold by the Design-Builder. Any amounts realized from such sales shall be credited to the Owner as a deduction from the Cost of the Work.
- E. Costs of Other Materials and Equipment, Tempor vacilities and Related Items.
- (1) Costs of transportation, storage, installation maintenance, dismantling and removal of materials, supplies, temporary factories, eachingly, equipment and hand tools not customarily owned by construction torker that are provided by the Design-Builder at the site and fully consumed in the performance of the Work. Costs of materials, supplies, temporal efacilities, machinery, equipment and tools that are not fully consumed shall be bater on the cost or value of the item at the time it is first used on the Project site less the value of the item when it is no longer used at the Project site. Costs he has not fully consumed by the Design-Builder shall mean fair market value.
- Rental charges for trapporary facilities, machinery, equipment and hand tools not custom ally owned by construction workers that are provided by the Design-Builde at the lite and costs of transportation, installation, minor repairs, dismanting and amoval. The total rental cost of any Design-Builder owned item may not extract the purchase price of any comparable item. Rates of Design-Builder-owned equipment and quantities of equipment shall be subject to the Owner's prior approval.
- (3) Costs of removal of debris from the site of the Work and its proper and legal disposal.
- (4) Costs of document reproduction, electronic communications, postage and parcel delivery charges, dedicated data and communications service, teleconferences, Project websites, extranets and reasonable petty cash expenses of the site office.
- (5) Costs of materials and equipment suitably stored off the site at a mutually acceptable location, with the Owner's prior approval.
- F. <u>Miscellaneous Costs.</u>

- (1) Premiums for that portion of insurance and bonds required by the Design-Build Documents that can be directly attributed to the Agreement and, with the Owner's prior approval, self-insurance costs for either full or partial amounts of the coverages required by the Design-Build Documents.
- (2) Sales, use or similar taxes imposed by a governmental authority that are related to the Work and for which the Design-Builder is liable.
- (3) Fees and assessments for the building permit and for other permits, licenses and inspections which the Design-Builder is required by the Design-Build Documents to pay.
- (4) Fees of laboratories for tests required by the Design-Build Documents, except those related to defective or nonconforming Work for which reimbursement is excluded by Section 11.2 of the Agreement or by ther provisions of the Design-Build Documents, and which do not fall within the scene of Section 5.1.F(3).
- Royalties and license fees paid for the use of particular (5) sign, process or product required by the Design-Build Documents, he cost of defending suits or claims for infringement of patent rights arising sh regarement of the Design-Build m s Documents; and payments made in accordance with legal judgments against the Design-Builder resulting from such s as or claims and payments of settlements made with the Owner's conse However, such costs of legal defenses, judgments and settlements shall not be included in the calculation of the Design-Builder's Fee ad Maximon Price. If such royalties, fees and costs are or subject to the Guar excluded pursuant to Se ion O of the Agreement or other provisions of the ments, then they shall not be included in the Cost of the Work. Design-Build D
- (6) With the Owner's for written approval, costs for electronic equipment and softwar directly related to the Work.
- (7) Deposits lost for causes other than the Design-Builder's negligence or failure to fulfill a specific responsibility in the Design-Build Documents.
- (8) With the Owner's prior written approval, legal, mediation and arbitration costs, including attorney's fees, other than those arising from the disputes between the Owner and Design-Builder, reasonably incurred by the Design-Builder after the execution of the Agreement and in the performance of the Work.
- (9) With the Owner's prior written approval, expenses incurred in accordance with the Design-Builder's standard written personnel policy for relocation, and temporary living allowances of, the Design-Builder's personnel required for the Work.
- (10) That portion of the reasonable expenses of the Design-Builder's supervisory or administrative personnel incurred while traveling in discharge of duties connected with the Work.

- G. Other Costs and Emergencies.
- (1) Other costs incurred in the performance of the Work if, and to the extent, approved in advance in writing by the Owner.
- (2) Costs incurred in taking action to prevent threatened damage, injury or loss in case of an emergency affecting the safety of persons and property.
- (3) Costs of repairing or correcting damaged or nonconforming Work executed by the Design-Builder, Contractors or suppliers, provided that such damaged or nonconforming Work was not caused by negligence or failure to fulfill a specific responsibility of the Design-Builder and only to the extent that the cost of repair or correction is not recovered by the Design-Builder from insurance, sureties, Contractors, suppliers, or others.

H. Related Party Transactions.

- (1) The term "related party" shall mean a parent, substitiary affiliate or other entity having common ownership or management with the Design-Builder; any entity in which any stockholder in, or management with the Design-Builder owns any interest in excess of ten percent in the aggregate; or any person or entity which has the right to control the business affairs of the Design-Builder. The term "related party" incudes any element of the immediate family of any person identified above.
- arise from a transaction between the Design-(2) If any of the costs to be vine ted part, the Design-Builder shall notify the Owner of the Builder and a s he compated transaction, including the identity of the related specific nature of party and the anti-ated cost to be incurred, before any such transaction is consum nated or con incurred. If the Owner, after such notification, authorizes the d to sac on, then the cost incurred shall be included as a cost to be reimbursed, and le Design-Builder shall procure the Work, equipment, goods or service from the related party, as a Contractor, according to the terms of Section 5.4. If the Owner fails to authorize the transaction, the Design-Builder shall procure the Work, equipment, goods or service from some person or entity other than a related party according to the terms of Section 5.4.

5.2 Costs Not to Be Reimbursed. The Cost of the Work shall not include the items listed below:

- A. Salaries and other compensation of the Design-Builder's personnel stationed at the Design-Builder's principal office or offices other than the site office, except as specifically provided in Section 5.1.B;
- B. Expenses of the Design-Builder's principal office and offices other than the site offices;
- C. Overhead and general expenses, except as may be expressly included in Section 5.1;

- D. The Design-Builder's capital expenses, including interest on the Design-Builder's capital employed for the Work;
- E. Except as provided in Section 5.1.G(3), costs due to the negligence or failure of the Design-Builder, Contractors and suppliers or anyone directly or indirectly employed by any of them or for whose acts any of them may be liable to fulfill a specific responsibility of the Agreement;
- F. Any cost not specifically and expressly described in Section 5.1; and
- G. Costs, other than costs included in Change Orders approved by the Owner, that would cause the Guaranteed Maximum Price to be exceeded.

5.3 Discounts, Rebates, and Refunds.

- A. Cash discounts obtained on payments made by the design Builder shall accrue to the Owner if (1) before making the payment, the Design Builder included them in an Application for Payment and received ayment from the Owner, or (2) the Owner has deposited funds with the Design-Builder with which to make payments; otherwise, cash discounts shall accrue to the Design-Builder. Trade discounts, rebates, refunds and amount received from sales of surplus materials and equipment shall accrue to the owner, as I the Design-Builder shall make provisions so that they can be obtained.
- B. Amounts that accrue to be Owner in accordance with Section 5.3.A shall be credited to the Owner of a delection from the Cost of the Work.

5.4 Other Agreement.

- A. When the Design-Builder has provided a Guaranteed Maximum Price, and a specific bidder (1) is recommended to the Owner by the Design-Builder; (2) is qualified to perform that portion of the Work; and (3) has submitted a bid that conforms to the requirements of the Design-Build Documents without reservations or exceptions, but the Owner requires that another bid be accepted, then the Design-Builder may require that a Change Order be issued to adjust the Guaranteed Maximum Price by the difference between the bid of the person or entity recommended to the Owner by the Design-Builder and the amount of the subcontract or other agreement actually signed with the person or entity designated by the Owner.
- B. Agreements between the Design-Builder and Contractors shall conform to the applicable payment provisions of the Design-Build Documents, and shall not be awarded on the basis of cost plus a fee without the prior consent of the Owner. If an agreement between the Design-Builder and a Contractor is awarded on a cost plus a fee basis, the Design-Builder shall provide in the agreement for the Owner

- to receive the same audit rights with regard to the Cost of the Work performed by the Contractor as the Owner receives with regard to the Design-Builder in Section 5.5, below.
- C. The agreements between the Design-Builder and Architect, Contractors and other Consultants identified in the Agreement shall be in writing. These agreements shall be promptly provided to the Owner upon the Owner's written request.
- 5.5 Accounting Records. The Design-Builder shall keep full and detailed records and accounts related to the Cost of the Work and exercise such controls as may be necessary for proper financial management under the Agreement and to substantiate all costs incurred. The accounting and control systems shall be satisfactory to the Owner. The Owner and the Owner's auditors shall, during regular business hours and upon reasonable notice be afforded access to, and shall be permitted to audit and copy, the Design-Builder's records and accounts, including complete documentation supporting accounting entities, books, correspondence, instructions, drawings, receipts, subcontracts, Contractor's proposals, purchase orders, suchers, memoranda and other data relating to the Agreement. The Design-Builder shall preserve these records for a period of three years after final payment, or for such longer periods as may be required by law.

WHEREFORE, the parties hereto have executed below.

Fax v of Lesign-Builder
Printed Name:
Title:
Date:
MANATEE COUNTY, a political subdivision of the State of Florida
By:
Printed Name:
Title:
Date: